King County Superior Court Quarterly Statistical Report

Second Quarter 2013

Department of Judicial Administration Prepared by: Shiquan Liao, Ph.D., Statistician

Release Date: July 20, 2013

Report #: QTR-2013-2

Table 1. Year-to-Date Filing Activity

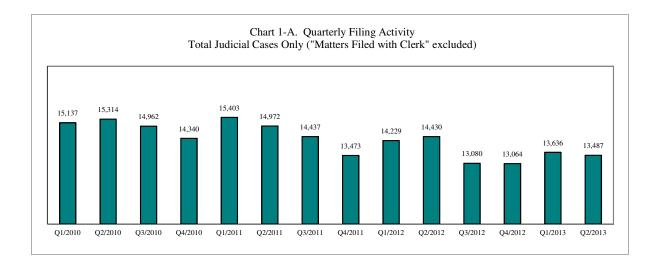
King County Superior Court

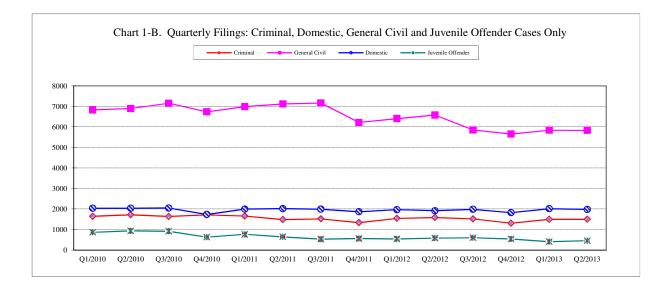
			'ear-to-Date 1al Filing Ac				13 change "increase")	% of 2013 Total
Reporting Category	2009	2010	2011	2012	2013	Cases	Percentage	Filing (2)
Total (incl. RALJ)								
Year-to-Date Filing	32065	30451	30375	28659	27123	-1536	-5.4%	
Annual Filing	62148	59798	58337	54834				
Criminal (excl. RALJ)								
Year-to-Date Filing	3388	3354	3135	3123	2985	-138	-4.4%	11.0%
Annual Filing	6498	6691	5986	5942				
General Civil (excl. Asbestos)								
Year-to-Date Filing	15321	13716	14099	12976	11661	-1315	-10.1%	43.0%
Annual Filing	29789	27603	27499	24477	11001	1010	101170	101070
Asbestos Cases (civil) ⁽³⁾	27707	27000	27.77	2				
Year-to-Date Filing	15	11	24	16	37	+21	+131%	0.1%
Annual Filing	32	29	43	36	57	+21	+131%	0.1%
	32	29	43	30				
Domestic	2701	10/7	1000	2074	2000	117	2.00	14.50
Year-to-Date Filing	3781	4067	4008	3874	3990	+116	+3.0%	14.7%
Annual Filing	7673	7850	7865	7678				
Probate								
Year-to-Date Filing	2613	2608	2952	2858	3050	+192	+6.7%	11.2%
Annual Filing	5110	5203	5417	5492				
Guardianship								
Year-to-Date Filing	442	457	413	451	444	-7	-1.6%	1.6%
Annual Filing	841	893	837	879				
Adoption								
Year-to-Date Filing	362	350	336	241	216	-25	-10.4%	0.8%
Annual Filing	685	686	688	511	210	25	10.470	0.070
Paternity	005	000	000	511				
	540	640	511	633	519	-114	18.007	1.9%
Year-to-Date Filing	549	640	511		519	-114	-18.0%	1.9%
Annual Filing	1233	1189	1039	1161				
Mental Illness						. –		
Year-to-Date Filing	1303	1499	1700	1771	1724	-47	-2.7%	6.4%
Annual Filing	2727	3059	3506	3591				
Juvenile Dependency								
Year-to-Date Filing	475	544	559	526	548	+22	+4.2%	2.0%
Annual Filing	903	1038	1060	1050				
Juvenile ARY/CHINS								
Year-to-Date Filing	176	213	179	147	92	-55	-37.4%	0.3%
Annual Filing	341	347	303	242				
Juvenile Truancy								
Year-to-Date Filing	1504	1069	917	806	894	+88	+10.9%	3.3%
Annual Filing	2083	1614	1350	1271	094	+00	+10.970	5.570
	2005	1014	1550	1271				
Juvenile Offender	2016	1704	1 40 4	1114	0.57	257	22.16	2.00
Year-to-Date Filing	2016	1794	1404	1114	857	-257	-23.1%	3.2%
Annual Filing	3967	3356	2496	2249				
Criminal RALJ								
Year-to-Date Filing	87	90	109	94	88	-6	-6.4%	0.3%
Annual Filing	180	176	191	192				
Civil RALJ								
Year-to-Date Filing	33	39	29	29	18	-11	-37.9%	0.1%
Annual Filing	86	64	57	63				
<u> </u>				-				
Matters Filed with Clerk (4)								
Year-to-Date Filing	7360	7853	6871	7805	6655	-11150	-14.7%	
Annual Filing	14662	15586	14799	15046	0055	-11150	-14./70	
Annual Filling	14002	10000	14/77	15040				

(1) New filings only (based on filing date), excluding re-opened cases (unable to count), and reflecting all documents received by 07/15/2013.

(2) New filings of each reporting category as percentage of "Year-to-Date Filing".

(3) "Matters Filed with Clerk" and "Additional Filings with Clerk" are not included in the "Total".





* Note: "General Civil" is specifically defined in this report. The category of "General Civil" does <u>not</u> include the following case types: domestic, probate, guardianship, adoption, paternity, mental illness, juvenile cases (dependency, at-risk youth, child-in-need of service, civil RALJ, and tax filings that don't require judicial resources ("matters filed with clerk"). Please check the Appendix for the cause codes in the "General Civil" category.

Table 1-A. Post-Resolution Modifications (Domestic and Paternity Cases)

2011Q1 2011Q2 2011Q3 2011Q4 Year 2011 Case Location DMOD DTBA Total Туре KNT Domestic Paternity KNT Total SEA Domestic Paternity SEA Total KNT/SEA Total 2012Q1 2012Q2 2012Q3 2012Q4 Year 2012 Case DMOD DTBA Total DMOD DTBA DMOD DTBA DMOD DTBA DMOD DTBA Location Total Total Total Total Туре KNT Domestic Paternity KNT Total SEA Domestic Paternity SEA Total KNT/SEA Total 2013Q1 2013Q2 2013Q3 2013Q4 Year 2013 Case DMOD DTBA DMOD DTBA DMOD DTBA DMOD DTBA DMOD DTBA Location Total Total Total Total Total Туре KNT Domestic Paternity KNT Total SEA Domestic Paternity SEA Total KNT/SEA Total

Based on Tracks Opened After Original Resolution Date

* DMOD = parenting plan modification track; DTBA = support modification track.

Table 2. Number of Cases Resolved and Resolution Category (%)

King County Superior Court

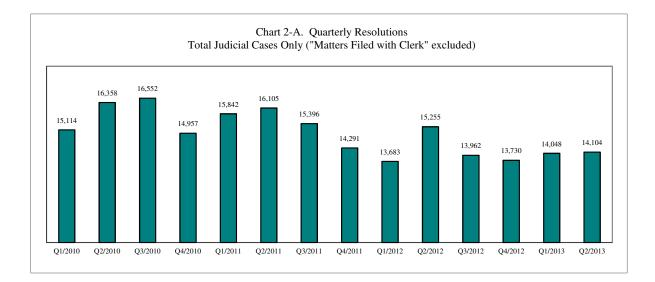
Reporting Category	Q3/11	Q4/11	Q1/12	Q2/12	Q3/12	Q4/12	Q1/13	Q2/13*
Total Resolutions (excl. "Matters Filed with Clerk")	15396	14291	13683	15255	13962	13730	14048	14104
Criminal (excl. RALJ): # Resolved	1522	1466	1309	1477	1365	1423	1539	1388
Resolved by Jury Trial	4.6%	4.1%	5.0%	3.5%	3.0%	3.1%	3.8%	4.3%
Resolved by Non-Jury Trial	1.1%	0.6%	1.0%	0.6%	0.7%	1.1%	1.5%	1.2%
Resolved by Guilty Plea	78.1%	78.4%	78.2%	80.0%	79.9%	82.3%	78.8%	79.7%
Dismissal	15.6%	16.6%	15.4%	15.8%	16.0%	13.2%	15.4%	14.7%
Others	0.6%	0.3%	0.3%	0.1%	0.4%	0.4%	0.5%	0.1%
General Civil: # Resolved	7293	6905	6502	7295	6473	6274	6503	6402
Resolved by Jury Trial	0.4%	0.5%	0.5%	0.6%	0.5%	0.4%	0.5%	0.6%
Resolved by Non-Jury Trial	0.3%	0.3%	0.4%	0.3%	0.4%	0.4%	0.5%	0.4%
Summary Judgment	1.7%	1.9%	2.3%	2.3%	1.9%	1.8%	1.7%	1.8%
Default/ Uncontested	43.6%	40.5%	42.5%	44.5%	40.5%	41.5%	41.3%	41.9%
Arbitration	2.3%	2.5%	2.3%	2.1%	2.1%	2.6%	2.6%	2.4%
Settlement/Dismissal	48.4%	50.1%	48.7%	46.6%	50.9%	50.0%	49.8%	49.3%
Closure by Clerk	2.6%	3.6%	2.3%	2.9%	3.0%	2.2%	2.9%	2.5%
Others	0.7%	0.7%	1.0%	0.9%	0.8%	1.1% 31	0.9%	1.1%
Asbestos Cases (civil): # Resolved	8		12	11	36			20
Resolved by Jury Trial	0.0%	5.6%	0.0%	0.0%	0.0%	0.0%	6.7%	5.0%
Resolved by Non-Jury Trial	0.0%	0.0%	0.0%	0.0%	0.0%	0.0%	0.0%	0.0%
Summary Judgment Default/ Uncontested	0.0%	5.6%	0.0%	0.0%	0.0%	0.0%	0.0%	5.0%
Arbitration	25.0% 0.0%	$0.0\% \\ 0.0\%$	25.0% 0.0%	$0.0\% \\ 0.0\%$	2.8% 0.0%	$0.0\% \\ 0.0\%$	$6.7\% \\ 0.0\%$	5.0% 0.0%
Settlement/Dismissal	0.0% 75.0%	0.0% 88.9%	0.0% 75.0%	0.0% 100%	0.0% 16.7%	0.0% 100%	53.3%	60.0%
Closure by Clerk	0.0%	0.0%	0.0%	0.0%	80.6%	0.0%	33.3%	20.0%
Others	0.0%	0.0%	0.0%	0.0%	0.0%	0.0%	0.0%	5.0%
Domestic: # Resolved	2004	2024	1838	1947	1929	2081	1928	1965
Resolved by Trial	3.5%	3.7%	4.2%	4.3%	4.2%	4.9%	4.5%	4.5%
Default/ Uncontested	9.8%	9.0%	4.2 <i>%</i> 8.6%	4.3 <i>%</i> 7.7%	4.2 <i>%</i> 9.5%	10.0%	4.5 % 9.1%	4.3%
Settlement /Dismissal	85.1%	85.7%	85.6%	86.4%	84.8%	84.5%	84.9%	86.3%
Closure by Clerk	1.3%	1.5%	1.0%	1.3%	1.1%	0.5%	1.2%	0.5%
Others	0.3%	0.1%	0.7%	0.3%	0.4%	0.0%	0.4%	0.4%
Probate: # Resolved	1265	1200	1355	1438	1266	1336	1547	1580
Personal Rep. Appointed	72.2%	72.5%	72.3%	72.3%	70.5%	72.8%	72.9%	66.3%
Dismissal	2.3%	2.56%	2.2%	2.5%	2.0%	2.0%	1.8%	5.0%
Closure by Clerk	0.1%	0.1%	0.0%	0.1%	0.0%	0.0%	0.0%	3.5%
Others	25.5%	24.8%	25.5%	25.0%	27.6%	25.3%	25.4%	25.2%
Guardianship: # Resolved	222	190	180	246	222	219	176	212
Guardian Appointed	47.8%	52.6%	52.2%	51.6%	62.2%	58.0%	50.0%	49.1%
Dismissal	52.3%	46.8%	46.7%	48.0%	36.9%	42.0%	50.0%	50.0%
Closure by Clerk	0.0%	0.0%	0.0%	0.0%	0.0%	0.0%	0.0%	0.0%
Others	0.0%	0.5%	1.1%	0.4%	0.9%	0.0%	0.0%	0.9%
Adoption: # Resolved	151	237	83	118	113	190	95	123
Resolved by Trial	0.7%	0.0%	0.0%	0.9%	0.0%	0.0%	0.0%	0.8%
Uncontested	2.0%	3.0%	9.6%	0.9%	3.5%	0.0%	9.5%	1.6%
Settlement /Dismissal	96.7%	96.6%	90.4%	96.6%	96.5%	100%	90.5%	95.9%
Closure by Clerk	0.7%	0.4%	0.0%	1.7%	0.0%	0.0%	0.0%	1.6%
Others	0.0%	0.0%	0.0%	0.0%	0.0%	0.0%	0.0%	0.0%
Paternity: # Resolved	270	256	257	285	275	230	265	247
Resolved by Trial	1.1%	0.4%	0.4%	0.0%	0.7%	0.4%	0.4%	0.8%
Summary Judgment	42.6%	43.0%	36.6%	34.7%	40.4%	49.1%	48.3%	51.4%
Default/ Uncontested	21.9%	23.1%	28.0%	29.8%	25.1%	25.2%	22.6%	23.5%
Settlement/Dismissal	34.1%	33.2%	34.6%	34.7%	33.8%	25.2%	28.7%	23.9%
Closure by Clerk	0.4%	0.4%	0.4%	0.7%	0.0%	0.0%	0.0%	0.4%
Others	0.0%	0.0%	0.0%	0.0%	0.0%	0.0%	0.0%	0.0%

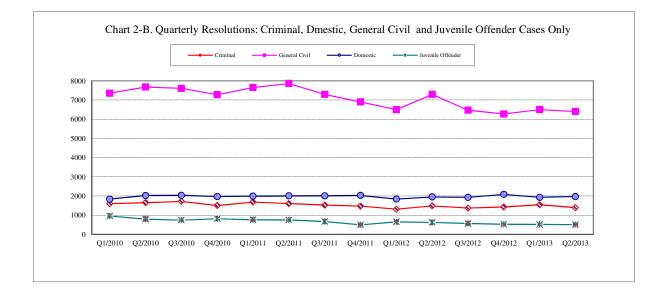
Reflecting all documents received by 07/15/2013.

Table 2 (cont.). Number	of Cases Resolved a	and Resolution Category (%)
-------------------------	---------------------	-----------------------------

Reporting Category	Q3/11	Q4/11	Q1/12	Q2/12	Q3/12	Q4/12	Q1/13	Q2/13*
Mental Illness: # Resolved	841	895	865	1078	996	844	754	893
Court Decision to Commit	70.1%	64.0%	74.2%	57.7%	62.0%	68.3%	70.9%	70.1%
Closed by Court	0.0%	0.0%	0.0%	0.0%	0.0%	0.0%	0.0%	0.0%
Dismissal	23.2%	21.7%	15.4%	12.8%	18.8%	24.5%	22.2%	21.3%
Others	6.4%	14.3%	10.4%	29.5%	19.3%	7.2%	7.0%	8.6%
Juvenile Dependency: # Resolved	277	272	228	259	273	282	294	411
Finding of Dependency	74.0%	68.8%	70.2%	69.9%	62.3%	68.4%	69.7%	76.6%
Dismissal	26.0%	30.9%	28.5%	29.7%	37.7%	30.5%	29.9%	21.2%
Others	0.0%	0.4%	1.3%	0.4%	0.0%	1.1%	0.3%	2.2%
Juvenile ARY/CHINS: # Resolved	76	58	67	77	56	42	62	69
Approve of Petition	46.1%	53.5%	56.7%	32.5%	51.8%	50.0%	45.2%	60.9%
Dismissal	54.0%	43.1%	43.3%	66.2%	48.2%	50.0%	54.8%	37.7%
Others	0.0%	3.5%	0.0%	1.3%	0.0%	0.0%	0.0%	1.5%
Juvenile Truancy: # Resolved	743	219	282	347	328	192	302	226
Approve of Petition	0.0%	5.5%	21.3%	15.9%	0.0%	18.8%	36.4%	40.3%
Dismissal	38.2%	94.5%	78.4%	83.9%	100%	81.3%	63.6%	59.7%
Others	61.8%	0.0%	0.4%	0.3%	0.0%	0.0%	0.0%	0.0%
Juvenile Offender: # Resolved	664	492	651	619	561	522	511	501
Resolved by Trial (Fact Finding)	3.3%	5.7%	7.8%	5.3%	3.9%	6.3%	12.0%	11.2%
Resolved by Guilty Plea	35.2%	38.0%	40.6%	42.8%	42.1%	40.8%	40.9%	36.7%
Dismissal	42.3%	39.0%	36.9%	31.7%	35.8%	37.9%	27.2%	28.5%
Deferred Disposition (DDSP)	15.5%	11.8%	11.7%	17.1%	15.3%	12.8%	16.6%	16.6%
Others (including Deferred Prosecution)	3.6%	5.5%	3.1%	3.1%	3.9%	2.1%	3.3%	7.0%
Criminal RALJ: # Resolved	47	46	46	46	46	51	38	45
RALJ Decision	70.2%	80.4%	73.9%	76.1%	56.5%	51.0%	60.5%	66.7%
Dismissal	27.7%	15.2%	26.1%	21.7%	34.8%	29.4%	34.2%	31.1%
Others	2.1%	4.4%	0.0%	2.2%	8.7%	19.6%	5.3%	2.2%
Civil RALJ: # Resolved	13	13	8	12	23	17	19	22
RALJ Decision	69.2%	23.1%	62.5%	41.7%	52.2%	30.8%	15.8%	50.0%
Dismissal	30.8%	38.5%	25.0%	50.0%	34.8%	69.2%	84.2%	50.0%
Others	0.0%	38.5%	12.5%	8.3%	13.0%	0.0%	0.0%	0.0%

* Reflecting all documents received by 07/15/2013.





* Note: "General Civil" is specifically defined in this report. The category of "General Civil" does <u>not</u> include the following case types: domestic, probate, guardianship, adoption, paternity, mental illness, juvenile cases (dependency, at-risk youth, child-in-need of service), civil RALJ, and tax filings that don't require judicial resources ("matters filed with clerk"). Please check the Appendix for the cause codes in the "General Civil" category.

Table 3. Age of Resolved Cases King County Superior Court

			Ag	ge of Cases a	at Resolution	1		
Reporting Category	Q3/11	Q4/11	Q1/12	Q2/12	Q3/12	Q4/12	Q1/13	Q2/13*
Criminal (excl. RALJ)								
Age (days)								
50% Cases Resolved by Day	105	105	109	98	106	112	120	110
90% Cases Resolved by Day	361	347	380	370	373	309	346	398
98% Cases Resolved by Day Comparison with Court Standard of	1097	722	752	734	697	736	737	821
90% in 4 months	56%	56%	55%	58%	56%	54%	50%	54%
98% in 6 months	72%	72%	69%	73%	72%	73%	69%	69%
100% in 9 months	84%	85%	83%	84%	85%	87%	84%	82%
General Civil ⁽¹⁾								
Age (days)								
50% Cases Resolved by Day	26	34	28	26	27	29	28	27
90% Cases Resolved by Day	491	502	481	498	514	504	512	515
98% Cases Resolved by Day	672	705	674	712	728	735	706	784
Comparison with Court Standard of	86%	9201	85%	85%	9101	83%	800	83%
90% in 12 months 98% in 18 months	80% 95%	83% 93%	83% 91%	83% 93%	84% 92%	83% 92%	80% 92%	83% 92%
100% in 24 months	99%	98%	99%	98%	97%	98%	98%	97%
Domestic	,,,,,	2010	2210	2010	2.10	2010	2070	2110
Age (days)								
50% Cases Resolved by Day	162	158	172	175	169	170	181	164
90% Cases Resolved by Day	390	384	395	378	385	391	387	380
98% Cases Resolved by Day	2641	628	657	581	589	643	596	617
Comparison with Court Standard of								
90% in 8 months	67%	69%	65%	64%	64%	64%	63%	66%
98% in 10 months	74% 92%	76% 92%	73% 92%	73% 92%	72%	73% 97%	71% 92%	75% 92%
100% in 14 months	92%	92%	92%	92%	93%	91%	92%	92%
Probate								
Age (days) 50% Cases Resolved by Day	0	0	0	0	0	0	0	0
90% Cases Resolved by Day	12	6	4	6	9	4	4	311
98% Cases Resolved by Day	281	165	87	125	151	151	78	2262
Comparison with Court Standard of								
90% in 8 months	97%	98%	99%	98%	99%	98%	98%	89%
98% in 18 months	99%	99%	99%	99%	100%	99%	100%	91%
100% in 36 months	100%	100%	100%	100%	100%	99%	100%	94%
Guardianship								
Age (days)	(2)	C 0			<i></i>			
50% Cases Resolved by Day	62 191	60	75 213	57	65 158	57	61	59
90% Cases Resolved by Day 98% Cases Resolved by Day	535	203 644	521 521	207 601	158 555	166 614	259 602	342 622
Comparison with Court Standard of	555	044	521	001	555	014	002	022
90% in 8 months	92%	92%	92%	92%	90%	93%	90%	87%
98% in 18 months	98%	97%	98%	97%	97%	98%	94%	97%
100% in 36 months	100%	100%	100%	99%	99%	100%	99%	99%
Adoption								
Age (days)								
50% Cases Resolved by Day	70	31	75	89	81	52	93	108
90% Cases Resolved by Day	260	259	178	270	253	206	700	863
98% Cases Resolved by Day	829	332	362	896	511	910	1026	1465
Comparison with Court Standard of 90% in 8 months	90%	88%	95%	64%	88%	92%	69%	74%
98% in 10 months	90% 92%	88%	95% 95%	04% 71%	88% 93%	92% 93%	09% 75%	74%
100% in 14 months	93%	93%	100%	98%	97%	94%	81%	70% 77%
Paternity								
Age (days)								
50% Cases Resolved by Day	128	117	134	111	152	155	173	180
90% Cases Resolved by Day	290	244	245	285	271	272	273	296
98% Cases Resolved by Day	441	441	470	418	407	435	353	424
Comparison with Court Standard of	_						_	
90% in 8 months	85%	89%	89%	87%	82%	84%	80%	79%
98% in 10 months	92%	94%	93%	93% 08%	93%	93% 08%	93%	91%
100% in 14 months	97%	97%	96%	98%	99%	98%	100%	98%

Table 3 (cont.) Age of Resolved Cases

King County Superior Court

	Age of Cases at Resolution										
Reporting Category	Q3/11	Q4/11	Q1/12	Q2/12	Q3/12	Q4/12	Q1/13	Q2/13*			
Mental Illness**											
Age (days)											
50% Cases Resolved by Day	2	3	3	4	3	3	2	3			
90% Cases Resolved by Day	8	14	10	1553	182	10	9	9			
98% Cases Resolved by Day	16	449	81	2397	417	820	21	23			
Juvenile Dependency											
Age (days)											
50% Cases Resolved by Day	91	129	107	98	94	104	93	188			
90% Cases Resolved by Day	329	573	328	391	432	839	487	821			
98% Cases Resolved by Day	648	1553	889	763	993	1014	1483	1274			
Comparison with Court Standard of											
90% in 8 months	88%	75%	85%	84%	80%	81%	77%	56%			
98% in 10 months	89%	77%	88%	88%	83%	84%	83%	59%			
100% in 14 months	93%	86%	92%	90%	90%	86%	88%	72%			
Juvenile ARY/CHINS											
Age (days)											
50% Cases Resolved by Day	35	36	27	28	44	73	55	41			
90% Cases Resolved by Day	310	231	111	232	245	282	238	692			
98% Cases Resolved by Day	644	646	199	329	293	1637	343	3122			
Comparison with Court Standard of											
90% in 8 months	93%	94%	98%	82%	88%	85%	90%	82%			
98% in 10 months	94%	96%	99%	94%	99%	89%	93%	85%			
100% in 14 months	96%	96%	100%	99%	100%	95%	98%	87%			
Juvenile Truancy**											
Age (days)											
50% Cases Resolved by Day	48	19	22	22	68	27	32	22			
90% Cases Resolved by Day	2401	204	77	65	158	198	85	60			
98% Cases Resolved by Day	2775	282	228	128	442	324	295	347			
Juvenile Offender											
Age (days)											
50% Cases Resolved by Day	78	69	75	64	69	73	83	73			
90% Cases Resolved by Day	219	199	228	173	175	258	221	243			
98% Cases Resolved by Day	869	813	565	648	768	935	787	852			
Comparison with Court Standard of											
90% in 4 months	73%	74%	74%	82%	78%	75%	69%	70%			
98% in 6 months	86%	88%	86%	90%	85%	86%	85%	81%			
100% in 9 months	92%	89%	92%	94%	95%	93%	94%	91%			
Criminal RALJ											
Age (days)											
50% Cases Resolved by Day	257	253	244	267	258	254	258	283			
90% Cases Resolved by Day	360	415	347	428	603	382	413	433			
98% Cases Resolved by Day	427	784	373	689	953	517	477	654			
Civil RALJ											
Age (days)											
50% Cases Resolved by Day	163	179	170	179	234	202	171	266			
90% Cases Resolved by Day	210	205	225	364	1018	1030	704	373			
98% Cases Resolved by Day	247	200	225	405	3542	1859	984	411			

* Reflecting all documents received by 07/15/2013. ** No standard yet.

Table 4. Active Pending Caseload Statistics

King County Superior Court

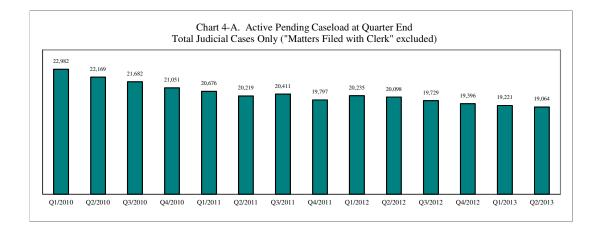
Reporting Categ	orv	Q3/11	Q4/11	Q1/12	Q2/12	Q3/12	Q4/12	Q1/13	Q2/13*
Total (incl. RALJ)	, ,	<u> </u>		<u> </u>	<u> </u>	<u></u>	<u> </u>	<u> </u>	<u> </u>
Previous Pending	(+)	20219	20411	19797	20235	20098	19729	19396	19221
New Filing	(+)	14437	13473	14229	14430	13080	13064	13636	13487
Resolved	(-)	15396	14291	13683	15255	13962	13730	14048	14104
End Pending	()	20411	19797	20235	20098	19729	19396	19221	19064
Resolution Rate**		1.066	1.061	0.962	1.057	1.067	1.051	1.030	1.048
Criminal (excl. RALJ)								
Previous Pending	(+)	2671	2661	2549	2715	2798	2860	2780	2673
New Filing	(+)	1518	1332	1538	1585	1513	1305	1490	1495
Resolved	(-)	1522	1466	1309	1477	1365	1423	1539	1388
End Pending	()	2661	2549	2715	2798	2860	2780	2673	2828
Resolution Rate**		1.003	1.101	0.851	0.932	0.902	1.090	1.033	0.928
General Civil									
Previous Pending	(+)	9279	9597	9153	9243	8912	8611	8431	8112
New Filing	(+)	7160	6214	6400	6576	5844	5650	5834	5827
Resolved	(-)	7293	6905	6502	7295	6473	6274	6503	6402
End Pending	~ /	9597	9153	9243	8912	8611	8431	8112	7914
Resolution Rate**		1.143	1.111	1.016	1.109	1.108	1.110	1.115	1.099
Asbestos Cases (civil)	(1)								
Previous Pending	(+)	86	90	85	81	81	71	76	81
New Filing	(+)	7	8	7	9	8	7	19	18
Resolved	(-)	8	18	12	11	36	31	15	20
End Pending	()	90	85	81	81	71	76	81	80
Resolution Rate**		1.019	2.250	1.714	1.212	4.500	4.429	0.789	1.111
Domestic									
Previous Pending	(+)	4532	4538	4421	4556	4544	4637	4458	4562
New Filing	(+)	1988	1865	1961	1913	1982	1818	2011	1979
Resolved	(-)	2004	2024	1838	1947	1929	2081	1928	1965
End Pending		4538	4421	4556	4544	4637	4458	4562	4580
Resolution Rate**		1.008	1.085	0.937	1.018	0.973	1.145	0.959	0.998
Probate									
Previous Pending	(+)	515	531	559	579	631	655	615	696
New Filing	(+)	1261	1204	1405	1453	1262	1365	1606	1444
Resolved	(-)	1265	1200	1355	1438	1266	1336	1547	1580
End Pending		531	559	579	631	655	615	696	588
Resolution Rate**		1.003	0.997	0.964	0.990	1.003	0.979	0.963	1.094
Guardianship									
Previous Pending	(+)	250	250	261	276	277	274	248	279
New Filing	(+)	220	203	204	247	216	215	210	234
Resolved	(-)	222	190	180	246	222	219	176	212
End Pending		250	261	276	277	274	248	279	302
Resolution Rate**		1.009	0.936	0.882	0.996	1.028	1.019	0.838	0.906
Adoption									
Previous Pending	(+)	226	211	192	226	230	240	199	222
New Filing	(+)	134	218	119	122	120	149	115	101
Resolved	(-)	151	237	83	118	113	190	95	123
End Pending		211	192	226	230	240	199	222	200
Resolution Rate**		1.127	1.087	0.697	0.967	0.942	1.275	0.826	1.218
Paternity									
Previous Pending	(+)	372	401	377	456	468	448	500	479
New Filing	(+)	298	230	334	299	255	273	246	273
Resolved	(-)	270	256	257	285	275	230	265	247
End Pending		401	377	456	468	448	500	479	506
Resolution Rate**		0.906	1.113	0.769	0.953	1.078	0.842	1.077	0.905

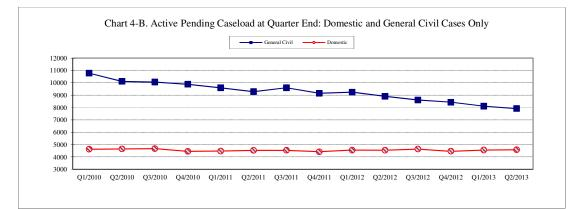
* Reflecting all documents received by 07/15/2013. ** A value of "Resolution Rate" less than one indicates the resolution pace is slower than the filing pace.

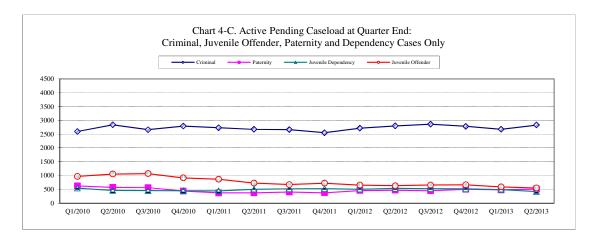
Table 4 (cont.) Active Pending Caseload Statistics King County Superior Court

Reporting Category	Į.	Q3/11	Q4/11	Q1/12	Q2/12	Q3/12	Q4/12	Q1/13	Q2/13*
Mental Illness									
Previous Pending	(+)	463	548	530	540	350	281	311	378
New Filing	(+)	926	878	888	883	926	894	820	904
Resolved	(-)	841	895	865	1078	996	844	754	893
End Pending	()	548	530	540	350	281	311	378	390
Resolution Rate**		0.908	1.019	0.974	1.221	1.076	0.944	0.920	0.988
Juvenile Dependency									
Previous Pending	(+)	503	518	522	503	534	523	516	492
New Filing	(+)	261	240	255	271	235	289	246	302
Resolved	(-)	277	272	228	259	273	282	294	411
End Pending	. /	518	522	503	534	523	516	492	419
Resolution Rate**		1.061	1.133	0.894	0.956	1.162	0.976	1.195	1.361
Juvenile ARY/CHINS									
Previous Pending	(+)	90	92	94	91	98	89	104	101
New Filing	(+)	62	62	70	77	43	52	55	37
Resolved	(-)	76	58	67	77	56	42	62	69
End Pending	. /	92	94	91	98	89	104	101	75
Resolution Rate**		1.226	0.935	0.957	1.000	1.302	0.808	1.127	1.865
Juvenile Truancy									
Previous Pending	(+)	329	129	165	145	364	208	308	382
New Filing	(+)	16	414	451	355	19	446	533	361
Resolved	(-)	763	219	282	347	328	192	302	226
End Pending		129	165	145	364	208	308	382	467
Resolution Rate**		46.438	0.529	0.625	0.977	17.263	0.430	0.567	0.626
Juvenile Offender									
Previous Pending	(+)	726	670	723	653	631	655	663	588
New Filing	(+)	527	554	538	576	595	532	405	452
Resolved	(-)	664	492	651	619	561	522	511	501
End Pending		670	723	653	631	655	663	588	546
Resolution Rate**		1.260	0.888	1.210	1.075	0.943	0.981	1.262	1.108
Criminal RALJ									
Previous Pending	(+)	144	145	132	132	136	134	142	144
New Filing	(+)	49	33	47	47	43	55	40	48
Resolved	(-)	47	46	46	46	46	51	38	45
End Pending		145	132	132	136	134	142	144	147
Resolution Rate**		0.959	1.394	0.979	0.979	1.070	0.927	0.950	0.938
Civil RALJ									
Previous Pending	(+)	33	30	34	39	44	43	45	32
New Filing	(+)	10	18	12	17	19	14	6	12
Resolved	(-)	13	13	8	12	23	13	19	22
End Pending	× /	30	34	39	44	43	45	32	22
Resolution Rate**		1.300	0.702	0.667	0.706	1.211	0.929	3.167	1.833

* Reflecting all documents received by 07/15/2013. ** A value of "Resolution Rate" less than one indicates the resolution pace is slower than the filing pace.







* Note: "General Civil" is specifically defined in this report. The category of "General Civil" does <u>not</u> include the following case types: domestic, probate, guardianship, adoption, paternity, mental illness, juvenile cases (dependency, at-risk youth, child-in-need of service), civil RALJ, and tax filings that don't require judicial resources ("matters filed with clerk"). Please check the Appendix for the cause codes in the "General Civil" category.

Table 5. Age of Pending Cases

King County Superior Court

	Age of Pending Cases and # of Cases in Each Age Interval							
Reporting Category	Q3/11	Q4/11	Q1/12	Q2/12	Q3/12	Q4/12	Q3/13	Q2/13*
Criminal (excl. RALJ): # of Cases	2661	2549	2715	2798	2860	2780	2673	2828
Age (days)								
Median (50 percentile)	109	116	103	104	110	126	116	111
95 percentile	577	601	648	691	692	706	695	703
# of Cases in Age Interval								
0 - 60 days (0 - 2 months)	854	814	980	928	844	760	833	889
61 - 120 days (3 - 4 months)	541	474	487	619	676	590	546	599
121 - 180 days (5 - 6 months)	348	343	348	362	405	422	315	382
181 - 270 days (7 - 9 months)	354	310	288	269	330	363	324	296
> 270 days (> 9 months)	564	608	612	620	605	645	655	662
General Civil: # of Cases	9597	9153	9243	8912	8611	8431	8112	7914
Age (days)								
Median (50 percentile)	166	173	173	172	188	189	179	168
95 percentile	576	578	597	594	601	641	637	633
# of Cases in Age Interval								
0 - 120 days (0 - 4 months)	3858	3508	3671	3538	3148	3108	3112	3212
121 - 240 days (5 - 8 months)	2191	2089	1903	1846	2020	1804	1710	1606
241 - 360 days (9 - 12 months)	1411	1548	1513	1366	1327	1332	1238	1216
361 - 540 days (13 - 18 months)	1514	1397	1479	1524	1473	1410	1333	1235
541 - 720 days (19 - 24 months)	438	425	468	422	405	487	419	373
> 720 days (> 24 months)	185	186	209	216	238	290	300	272
Asbestos Cases (civil) ⁽¹⁾ : # of Cases	90	85	81	81	71	76	81	80
Age (days)								
Median (50 percentile)	550	485	522	563	410	524	388	280
95 percentile	2416	1802	1893	1984	1747	3168	3244	3342
# of Cases in Age Interval								
0 - 120 days (0 - 4 months)	13	7	7	12	11	7	20	26
121 - 240 days (5 - 8 months)	17	14	8	5	14	10	10	10
241 - 360 days (9 - 12 months)	3	16	16	12	8	11	8	12
361 - 540 days (13 - 18 months)	11	9	11	11	11	11	11	11
541 - 720 days (19 - 24 months)	11	12	9	7	6	7	6	2
> 720 days (> 24 months)	35	27	30	34	21	30	26	19
Domestic: # of Cases	4538	4421	4556	4544	4637	4458	4562	4580
Age (days)		100	100	110	100	105		
Median (50 percentile)	114	122	122	118	122	125	117	116
95 percentile	487	527	491	475	516	528	502	508
# of Cases in Age Interval	2270	2100	2259	2275	0212	2159	2227	2261
0 - 120 days (0 - 4 months)	2379	2188	2258	2275	2313	2158	2327	2361
121 - 240 days (5 - 8 months) 241 - 360 days (9 - 12 months)	1226 514	1250 579	1244 653	1193 648	1274 605	1185 675	1218 589	1128 688
361 - 540 days (9 - 12 months) (13 - 18 months)	514 227	579 201	653 211	648 236	605 239	675 227	589 221	688 198
> 540 days (> 18 months)	192	201 212	190	192	239	213	207	205
	531	559	579	631	655	615	<u>696</u>	588
Probate: # of Cases	551	559	319	031	035	015	090	200
Age (days)	(50	700	((2)	(00	(05	(07	550	102
Median (50 percentile) 95 percentile	659 2112	706	663 2175	608	605	697 2225	559	403 1970
# of Cases in Age Interval	2112	2201	2175	2218	2243	2335	2371	19/0
0 - 120 days (0 - 4 months)	100	104	119	122	93	109	144	133
121 - 240 days (0 - 4 months)	44	54	74	70	93 85	67	74	92
	20	27	28	65	68	50		
241 - 360 days (9 - 12 months) 361 - 540 days (13 - 18 months)	20 47	37 29	38 32	65 51	68 64	59 47	64 60	52 70

Reflecting all documents received by 07/15/2013.

Table 5 (cont.). Age of Pending Cases

King County Superior Court

		Age of P	ending Ca	ses and # o	f Cases in I	Each Age I	Interval	
Reporting Category	Q3/11	Q4/11	Q1/12	Q2/12	Q3/12	Q4/12	Q3/13	Q2/13*
Guardianship: # of Cases	250	261	276	277	274	248	279	302
Age (days)								
Median (50 percentile)	60	80	60	62	73	69	73	65
95 percentile	652	507	550	538	605	543	560	474
# of Cases in Age Interval	1(2)	150	170	106	1.00	1.57	170	100
0 - 120 days (0 - 4 months) 121 - 240 days (5 - 8 months)	162 38	158 46	173 48	186 25	169 37	157 36	172 49	199 41
121 - 240 days (5 - 8 months) 241 - 360 days (9 - 12 months)	22	40 29	48	23 31	22	21	49 24	30
361 - 540 days (13 - 18 months)	13	16	21	22	22	21	24 19	18
> 540 days (> 18 months)	15	10	14	13	18	13	15	10
Adoption: # of Cases	211	192	226	230	240	199	222	200
Age (days)								
Median (50 percentile)	150	141	150	145	172	271	216	151
95 percentile	2731	1619	1431	1220	1282	1706	1393	1467
# of Cases in Age Interval								
0 - 120 days (0 - 4 months)	99	92	102	107	90	55	88	90
121 - 240 days (5 - 8 months)	30	25	41	35	51	34	30	23
241 - 360 days (9 - 12 months) 261 - 540 days (12 - 18 months)	22	23	19	18	21	28	24	19
361 - 540 days (13 - 18 months)	16 44	12 40	22 42	25	20 58	21 61	27 53	28 40
> 540 days (> 18 months)	44	377	42 456	45 468	448	500	479	40 506
Paternity: # of Cases	401	5//	430	400	440	500	4/7	500
Age (days) Median (50 percentile)	74	94	59	85	95	92	102	87
95 percentile	269	277	264	263	235	251	294	279
# of Cases in Age Interval	20)	211	204	205	235	251	274	21)
0 - 120 days (0 - 4 months)	281	225	318	320	291	303	262	327
121 - 240 days (5 - 8 months)	96	119	106	116	138	165	176	135
241 - 360 days (9 - 12 months)	13	22	25	25	12	25	32	35
361 - 540 days (13 - 18 months)	10	9	6	5	6	5	8	7
> 540 days (> 18 months)	1	2	1	2	1	2	1	2
Mental Illness: # of Cases	548	530	540	350	281	311	378	390
Age (days)		004	0.62	100	07	101	150	
Median (50 percentile)	770	894	962	186	97 1512	104	172	256
95 percentile # of Cases in Age Interval	2153	2246	2337	1334	1512	1595	1595	1680
0 - 120 days (0 - 4 months)	124	100	95	150	163	181	137	79
120 days (0 4 months) 121 - 240 days (5 - 8 months)	32	63	49	42	27	93	134	95
> 240 days (> 8 months)	392	367	396	158	91	37	107	216
Juvenile Dependency: # of Cases	518	522	503	534	523	516	492	419
Age (days)								
Median (50 percentile)	131	129	110	108	150	113	135	66
95 percentile	652	711	788	878	949	1026	1116	558
# of Cases in Age Interval								
$0 - 60 \text{ days} \qquad (0 - 2 \text{ months})$	166	148	156	185	137	169	155	197
61 - 120 days (3 - 4 months)	79	91	102	100	93	103	72	103
121 - 180 days (5 - 6 months)	61	69	58	46	67	39	61	37
181 - 270 days (7 - 9 months)	97 115	36	48 139	44	46	50	41	33 49
> 270 days (> 9 months)	92	178 94	<u> </u>	159 98	180 89	155 104	163	49 75
Juvenile ARY/CHINS: # of Cases	92	94	91	98	89	104	101	/5
Age (days) Median (50 percentile)	217	222	244	206	333	209	276	577
95 percentile	2039	222 2131	244 2222	206	2405	209 2444	276	2678
# of Cases in Age Interval	2039	2131		2313	2405	2444	2554	2078
0 - 60 days (0 - 2 months)	19	26	29	29	19	24	26	13
61 - 120 days ($3 - 4 months$)	11	11	6	11	10	17	20	5
121 - 180 days (5 - 6 months)	15	8	6	6	7	5	6	4
181 - 270 days (7 - 9 months)	6	7	7	9	6	11	11	5
101 - 270 days (7 - 9 monuls)	0	,			0			48

* Reflecting all documents received by 07/15/2013.

Table 5 (cont.). Age of Pending Cases

King County Superior Court

			Age of P	ending Cas	ses and # of	Cases in I	Each Age I	nterval	
Reporting	g Category	Q3/11	Q4/11	Q1/12	Q2/12	Q3/12	Q4/12	Q3/13	Q2/13*
Juvenile Truancy	: # of Cases	129	165	145	364	208	308	382	467
Age (days)									
Median (50 perc	entile)	137	46	11	69	158	67	26	68
95 percentile	,	298	381	472	440	606	588	673	620
# of Cases in Age Inter	rval								
0 - 60 days	(0 - 2 months)	16	96	97	128	11	151	226	182
61 - 120 days	(3 - 4 months)	5	4	4	193	16	18	19	126
121 - 180 days	(5 - 6 months)	64	1	13	1	129	0	17	21
181 - 270 days	(7 - 9 months)	32	41	0	11	21	93	1	23
> 270 days	(>9 months)	12	23	31	31	31	46	119	115
Juvenile Offender	: # of Cases	670	723	653	631	655	663	588	546
Age (days)									
Median (50 perc	entile)	78	66	59	59	63	77	80	76
95 percentile		735	657	682	738	800	552	681	508
# of Cases in Age Inter	rval								
0 - 60 days	(0 - 2 months)	289	344	332	320	312	265	250	219
61 - 120 days	(3 - 4 months)	118	132	129	129	155	194	114	145
121 - 180 days	(5 - 6 months)	62	59	50	49	51	81	76	51
181 - 270 days	(7 - 9 months)	54	38	34	40	25	43	63	55
> 270 days	(>9 months)	147	150	108	93	112	80	85	76
Criminal RALJ:	# of Cases	145	132	132	136	134	142	144	147
Age (days)									
Median (50 perce	entile)	136	162	141	144	139	147	160	157
95 percentile		368	334	424	510	371	400	420	392
# of Cases in Age Inter									
0 - 60 days	(0 - 2 months)	30	21	31	36	29	27	26	34
61 - 120 days	(3 - 4 months)	33	25	25	19	29	30	29	27
121 - 180 days	(5 - 6 months)	29	28	23	35	25	28	30	24
181 - 270 days	(7 - 9 months)	35	36	31	24	33	35	30	33
> 270 days	(>9 months)	18	22	22	22	18	22	29	29
Civil RALJ:	# of Cases	30	34	39	44	43	45	32	22
Age (days)									
Median (50 perc	entile)	152	120	125	147	102	134	192	88
95 percentile		1472	1564	1655	961	837	431	376	375
# of Cases in Age Inter	rval								
0 - 60 days	(0 - 2 months)	7	10	7	9	12	8	5	5
61 - 120 days	(3 - 4 months)	3	7	10	11	12	11	3	9
121 - 180 days	(5 - 6 months)	12	5	7	6	6	13	8	3
181 - 270 days	(7 - 9 months)	1	2	3	7	6	7	7	2
> 270 days	(>9 months)	7	10	12	11	7	6	9	3

* Reflecting all documents received by 07/15/2013.

Table 6. Seattle vs. Regional Justice Center (KNT): Filing, Resolution, Pending Caseload (%)

King County Superior Court

	Q2	/12	Q3	/12	Q4	/12	Q1	/13	Q2	/13
	SEA	KNT								
Filings Total	65%	35%	65%	35%	65%	35%	64%	36%	65%	35%
(excl. filings with clerk)										
Criminal (excl. RALJ)	58%	42%	56%	44%	52%	48%	55%	45%	55%	45%
General Civil (excl. RALJ)	57%	43%	57%	43%	57%	43%	57%	43%	59%	41%
Domestic	65%	35%	62%	38%	64%	36%	63%	37%	62%	38%
Probate	78%	22%	78%	22%	78%	22%	78%	22%	79%	21%
Guardianship	64%	36%	61%	39%	63%	37%	65%	45%	60%	40%
Adoption	73%	27%	78%	22%	75%	25%	71%	29%	76%	24%
Paternity	50%	50%	47%	53%	51%	49%	52%	48%	45%	55%
Mental Illness	100%		100%		100%		100%		100%	
Juvenile Dependency	56%	44%	55%	45%	55%	45%	63%	37%	58%	42%
Juvenile ARY/CHINS	47%	53%	61%	39%	44%	56%	46%	54%	41%	59%
Juvenile Truancy	56%	44%	68%	32%	44%	56%	34%	66%	43%	57%
Juvenile Offender	100%		100%		100%		100%		100%	
Criminal RALJ	92%	8%	98%	2%	93%	7%	90%	10%	92%	8%
Civil RALJ	77%	23%	100%		79%	21%	83%	17%	75%	25%
Resolution Total	64%	36%	64%	36%	65%	35%	64%	36%	65%	35%
(excl. filings with clerk)										
Criminal (excl. RALJ)	56%	44%	57%	43%	58%	42%	56%	44%	56%	44%
General Civil (excl. RALJ)	57%	43%	57%	43%	57%	43%	57%	43%	59%	41%
Domestic	62%	38%	63%	37%	64%	36%	63%	37%	63%	37%
Probate	78%	22%	78%	22%	78%	22%	78%	22%	79%	21%
Guardianship	61%	39%	57%	43%	66%	34%	60%	40%	60%	40%
Adoption	76%	24%	75%	25%	77%	23%	72%	28%	74%	26%
Paternity	52%	48%	41%	59%	48%	52%	56%	44%	44%	56%
Mental Illness	100%		100%		100%		100%		100%	
Juvenile Dependency	46%	54%	48%	52%	64%	36%	49%	51%	65%	35%
Juvenile ARY/CHINS	39%	61%	41%	59%	48%	52%	39%	61%	42%	58%
Juvenile Truancy	27%	73%	47%	53%	62%	38%	39%	61%	29%	71%
Juvenile Offender	100%		100%		100%		100%		100%	
Criminal RALJ	89%	11%	87%	13%	96%	4%	87%	13%	98%	2%
Civil RALJ	67%	33%	87%	13%	65%	35%	100%		82%	18%
Pending Total	67%	33%	67%	33%	66%	34%	66%	34%	65%	35%
(excl. filings with clerk)										
Criminal (excl. RALJ)	52%	48%	52%	48%	51%	49%	49%	51%	50%	50%
General Civil (excl. RALJ)	69%	31%	69%	31%	69%	31%	69%	31%	70%	30%
Domestic	62%	38%	61%	39%	61%	39%	61%	39%	60%	40%
Probate	86%	14%	86%	14%	85%	15%	84%	16%	83%	17%
Guardianship	64%	36%	66%	34%	60%	40%	63%	37%	63%	37%
Adoption	76%	24%	78%	22%	76%	24%	76%	24%	77%	23%
Paternity	44%	56%	48%	52%	49%	51%	47%	53%	47%	53%
Mental Illness	100%		100%		100%		100%		100%	
Juvenile Dependency	68%	32%	68%	32%	63%	37%	69%	31%	61%	39%
Juvenile ARY/CHINS	69%	31%	79%	21%	71%	29%	71%	29%	83%	17%
Juvenile Truancy	64%	36%	72%	28%	64%	36%	55%	45%	53%	47%
Juvenile Offender	100%		100%		100%		100%		100%	
Criminal RALJ	91%	9%	95%	5%	93%	7%	94%	6%	92%	8%
Civil RALJ	86%	14%	93%	7%	89%	11%	81%	19%	77%	23%

Reflecting all documents received by 07/15/2013.

Category	Q4/10	Q1/11	Q2/11	Q3/11	Q4/11	Q1/12	Q2/12	Q3/12	Q4/12	Q1/13	Q2/13
Grand Total	1337	932	1354	850	1157	869	1173	1304	864	814	1182
Judge FTE Equivalent ⁽³⁾	3.0	2.1	3.0	1.9	2.6	1.9	2.6	2.9	1.9	1.8	2.6
By Work Type											
On Trial/Hearings	1103	773	1110	552	856	367	747	695	302	408	418
On Preparation	235	159	200	151	250	231	247	320	164	193	273
Other or Unspecified Activity	0	0	43	147	51	272	179	289	397	213	491
By Case Type											
Criminal	62	43	23	0	14	17	28	38	17	0	19
Civil	692	590	654	487	501	266	543	468	336	395	488
Domestic	297	129	414	220	409	426	424	532	298	311	505
Probate	0	0	0	0	0	0	0	0	0	0	0
Guardianship	0	0	0	0	0	0	0	0	0	0	0
Adoption	0	0	0	0	0	0	0	0	0	0	0
Paternity	0	0	0	0	0	0	0	0	0	0	0
Mental Illness	0	0	0	0	0	0	0	0	0	0	0
Juvenile Dependency	47	34	34	79	178	138	137	194	79	85	117
Juvenile Truancy	30	54	84	24	0	0	16	0	30	11	13
Juvenile Offender	211	83	139	39	54	23	25	74	7	12	41
Other or Unspecified	0	0	7	0	0	0	0	0	98	0	0
By Calendar Type											
Criminal Plea	0	35	19	0	14	17	28	25	17	0	19
Criminal Trial	0	52	0	0	0	0	0	13	0	0	0
Civil Trial	66	0	22	83	20	25	70	49	0	83	59
Individual Calendar	0	0	0	0	0	0	0	0	0	0	0
Family Law	429	279	426	227	405	426	432	532	298	323	523
Ex Parte	316	234	343	312	206	133	255	332	255	157	42
Mental Illness	81	66	145	45	262	108	159	86	88	155	219
Juvenile Dependency	109	89	147	95	192	131	137	179	75	85	112
Juvenile CHINS/ARY	0	0	0	0	0	0	0	0	0	0	0
Juvenile Truancy	30	54	80	30	0	7	9	15	4	0	0
Juvenile Offender	211	83	139	39	44	23	25	74	30	12	41
Other or Unspecified	96	41	33	21	0	0	0	0	98	0	0
By Reason	202	227	164	150	206	105	174	0.5		155	20.4
Congestion	303	227	164	159	306	125	174	86	66 102	155	304
Medical Coverage	215	255	91 (72	114	134	73	81	199	102	201	153
Vacation	623	319	672	314	603	451	524	571	421	307	324
Training	196	131	155	227	85	191	324	154	84	58	323
Judicial Conference	0	0	272 0	0	0	0	51	25 270	0	4	0
Others	0	0	0	36	27	29	15	270	192	89	79

Table 7. Quarterly Utilization of Pro Tem Judges/Commissioners⁽¹⁾

(1) This table is based on the time sheet for compensation

(2) Judge FTE Equivalent = # of hours / [7.5 hours/day * 20 days/month * 3 months] = # of hours/450.

The statistics on Pro Tem judge/commissioner use provide information on the external help the court has obtained in order to handle the workload. The data are collected on the time sheet for compensation (therefore it does not include unpaid volunteering or visiting judges/commissioners). The database on Pro Tem judges/commissioners is managed by the Administrative Services Department (ASD) of King County Superior Court. The Pro Tem total hours presented in this section are provided quarterly by ASD.

	4TH 0 ⁻	FR, 2011	1ST Q	TR, 2012	2ND Q	FR, 2012	3RD Q	FR, 2012	4TH Q1	FR, 2012	1ST Q	TR, 2013	2ND Q	TR, 2013
SEATTLE	HRGS	ORDS	HRGS	ORDS	HRGS	ORDS	HRGS	ORDS	HRGS	ORDS	HRGS	ORDS	HRGS	ORDS
02/11/22		01120	Tintao	01120	Tintao	01120	Tintae	01120	Tintae	01120	Tintao	01120	Tintao	01120
FAM.LAW	765	2096	686	2255	663	2069	677	2241	410	2103	354	1883	473	1888
DAILY AVG.	13	34	11	37	11	34	11	37	7	34	6	31	8	31
PATERNITY	476	1602	523	1727	404	1622	386	1776	62	1668	55	1571	40	1434
DAILY AVG.	8	26	9	28	7	27	6	29	1	27	1	26	1	24
DOM. VIOL.	303	477	309	498	397	560	285	557	183	526	204	513	238	481
DAILY AVG.	5	8	5	8	7	9	5	9	3	9	3	8	4	8
	4TH Q	FR, 2011	1ST QTR, 2012		2ND Q	FR, 2012	3RD Q	FR, 2012	4TH QT	FR, 2012	1ST Q	TR, 2013	2ND QTR, 2013	
KENT	HRGS	HRGS	HRGS	ORDS	HRGS	ORDS	HRGS	ORDS	HRGS	ORDS	HRGS	ORDS	HRGS	ORDS
FAM.LAW	620	1759	808	1955	741	1859	620	1655	713	1714	730	1845	451	1635
DAILY AVG.	10	29	13	32	12	30	10	27	12	28	12	30	7	27
PATERNITY	380	1247	442	1279	406	1241	392	1313	376	1183	366	1157	144	1154
DAILY AVG.	6	20	7	21	7	20	6	22	6	19	6	19	2	19
DOM. VIOL.	381	512	373	467	438	526	455	543	433	516	393	489	370	443
DAILY AVG.	6	8	6	8	7	9	7	9	7	8	6	8	6	7
	4TH Q	FR, 2011	1ST Q	TR, 2012	2ND Q	FR, 2012	3RD Q	FR, 2012	4TH QT	FR, 2012	1ST Q	TR, 2013	2ND Q	TR, 2013
	HRGS	ORDS	HRGS	ORDS	HRGS	ORDS	HRGS	ORDS	HRGS	ORDS	HRGS	ORDS	HRGS	ORDS
GRAND														
TOTAL	2925	7693	3141	8181	3049	7877	2815	8085	2177	7710	2102	7458	1716	7035
OVERALL														
DAILY AVG.	48	126	51	134	50	129	46	133	36	126	34	122	28	115

The statistics on family law and Ex Parte activity are obtained directly from SCOMIS using the appropriate docket codes.

Table 9.	Ex Parte	Activity
----------	----------	----------

SEATTLE	2ND QT	R, 2012	3RD QT	R, 2012	4TH QT	R, 2012	1ST QT	R, 2013	2ND QT	R, 2013
	HRGS	ORDS								
ADOP/PAT	101	294	121	317	139	463	48	206	66	276
DOM. VIOL.	24	369	22	423	9	372	6	343	5	371
OTH. CIVIL	237	573	223	513	284	495	311	511	349	562
DOMESTIC	730	2185	762	2255	832	2475	727	2137	718	2256
PROB/GDN	953	4188	957	3211	1226	2487	1355	2489	1437	2420
SUBTOTAL	2045	7609	2085	6719	2490	6292	2447	5686	2575	5885
DAILY AVG.	34	125	34	110	41	103	40	93	42	96
SEATTLE VIA CLERK	2ND QT	B 2012	3RD QT	B 2012	4TH QT	B 2012	1ST QT	B 2013	2ND QT	B 2013
-		,								
(starting Jan 2009)		ORDS								
ADOP/PAT		134		137		153		109		107
DOM. VIOL.		2		5		3		6		9
OTH. CIVIL		8302		7567		6421		5581		5310
DOMESTIC		1417		1320		1339		1183		1401
PROB/GDN		830		720		743		718		792
SUBTOTAL		10685		9749		8659		7597		7619
DAILY AVG.		175		160		142		125		125
							[[
SEATTLE	2ND QT	R, 2012	3RD QT	R, 2012	4TH QT	R, 2012	1ST QT	R, 2013	2ND QT	R, 2013
MAIL-IN		ORDS								
ADOP/PAT		2		0		0		1		3
DOM. VIOL.		0		0		0		1		0
OTH. CIVIL		135		105		142		135		130
DOMESTIC		42		45		37		22		31
PROB/GDN		85		74		84		85		74
SUBTOTAL		264		224		263		244		238
DAILY AVG.		4		4		4		4		4

Note: Ex Parte via Clerk started in January 2009.

Table 9 (cont). Ex Parte Activity

KENT	2ND QTR, 2012		3RD QT	R, 2012	4TH QT	R, 2012	1ST QT	R, 2013	2ND QT	R, 2013
	HRGS	ORDS	HRGS	ORDS	HRGS	ORDS	HRGS	ORDS	HRGS	ORDS
ADOP/PAT	41	138	47	122	52	136	22	72	36	121
DOM. VIOL.	5	457	4	441	12	409	3	403	5	433
OTH. CIVIL	307	507	325	528	303	475	295	483	285	514
DOMESTIC	464	1441	449	1404	441	1375	359	1297	370	1331
PROB/GDN	430	1357	400	1090	382	833	406	854	421	856
SUBTOTAL	1247	3900	1225	3585	1190	3228	1085	3109	1117	3255
DAILY AVG.	20	64	20	59	20	53	18	51	18	53

KENT VIA CLERK	2ND QT	R, 2012	3RD QT	R, 2012	4TH QT	R, 2012	1ST QT	R, 2013	2ND QT	R, 2013		
(starting Jan 2009)		ORDS										
ADOP/PAT		37		48		51		60		40		
DOM. VIOL.		2		1		0		3		0		
OTH. CIVIL		1383		1187		2247		3376		3109		
DOMESTIC		314		322		450		471		509		
PROB/GDN		309		285		297		266		249		
SUBTOTAL		2045		1843		3045		4176		3907		
DAILY AVG.		34		30		50		68		64		
KENT	2ND QT	R, 2012	3RD QT	R, 2012	4TH QT	R, 2012	1ST QT	R, 2013	2ND QT	2ND QTR, 2013		
MAIL-IN		ORDS										
ADOP/PAT		0		0		0		0		0		
DOM. VIOL.		0		0		0		0		0		
OTH. CIVIL		42		21		31		26		43		
DOMESTIC		22		21		16		19		12		
PROB/GDN		30		29		20		26		37		
SUBTOTAL		94		71		67		71		92		
DAILY AVG.		2		1		1		1		2		

ALL SEATTLE	2ND QTR, 2		3RD QT	R, 2012	4TH QT	R, 2012	1ST QT	R, 2013	2ND QT	R, 2013
AND KENT	HRGS	ORDS	HRGS	ORDS	HRGS	ORDS	HRGS	ORDS	HRGS	ORDS
GRAND										
TOTAL	3292	24598	3310	22192	3680	21555	3532	20884	3692	20997
DAILY										
AVERAGE	54.0	403.2	54.3	363.8	60.3	353.4	57.9	342.4	60.5	344.2

Note: Ex Parte via Clerk started in January 2009.

General Definition

Active Status

A case is active if it is not on suspense status (see Suspense Status).

Case

A case is defined as a filing with an assigned case number (or a case number plus a defendant connection code in pre-1990 criminal filings).

Completion

A case is completed when dispositive document is filed with the court following resolution.

Jury Trial

A hearing is reported as a jury trial if the jury is impaneled.

New Case

A new case is an original filing with new case number assigned.

Non-Jury Trial

A hearing is reported as a non-jury trial if an opening statement is made, waived, or reserved. A juvenile fact finding hearings is reported as a non-jury trial.

Pending Case

A case is defined as pending if it is unresolved and active (not in suspense).

Reactivated Case

A case returns to active status from suspense status during the reporting period.

Re-opened Cases

A case is re-opened if it has been previously completed but returns to the court for supplement or change of the original case resolution. A re-opened case does not have a new case number. Only resolved cases can be "re-opened". (Note: measurement not available as of July 1996. SCOMIS capacity may exist after conversion to DB2 in the future).

Resolution

A case is resolved if all issues in the complaint are fully adjudicated.

Suspended Case

A case is placed in suspense status from active status during the reporting period.

Suspense Status

A case is on suspense status if it is on warrant, appeal, stay, mediation, arbitration ("Deferred Prosecution" is not a suspense status, but is treated as a resolution).

Trial

A hearing set before a judge or jury in which all the issues in the case are meant to be resolved . A trial normally includes opening statements to the court or jury stating what the evidence will show, introduction of witnesses and exhibits for direct and cross examination, final arguments to the court or jury in which counsel argue both the evidence and the law, and judgment by the court or jury stating what the facts of the case are and what law applies to the facts. In a jury case, it also includes the selection of the jury. A trial can be held for one or more cases. A single trial may be held to adjudicate more than one case (as defined above).

Post-resolution Modifications

In this report, we also report the post-resolution modifications for case type 3 (domestic) and 5 (paternity). These numbers are based on the tracks (DMOD and DTBA) opened after the original resolution date (i.e., if the track beginning date is after the resolution date).

Section I. Filing Activity

Additional Filings with Clerk

Filings with clerk without assigning a SCOMIS case number. This reporting category consists of search warrants, wire taps, extradition, oaths and orders pertaining to Pro Tem judge/commissioners/Court

Reporters/Bailiffs, and other "non-case" filings as recorded under 12050 system.

Annual Filings

Total number of new case filings during the calendar year (January 1 to December 31).

Adoption Cases

This reporting category includes the following "cause-ofaction" codes within SCOMIS case type 5:

Relinquishment (REL) Termination of Parent/Child Relationship (TER) Adoption (ADP) Miscellaneous (MSC) Name Change - Confidential (CHN) Initial Pre-Placement Report Filed with Clerk (PPR)

General Civil Cases

"General Civil" cases include all civil matters other than Domestic, Probate, Guardianship, Adoption, Paternity and appeals from courts of limited jurisdiction and "Matters Filed with Clerk". "Genera civil" cases include small claims as identified by the "Small Claim Track". This reporting category includes the following "cause-of-action" codes within SCOMIS case type 2:

Administrative Law Review (ALR) Change of Name - Non-Confidential (CHN) Collection (COL) Commercial (COM) Condemnation (CON) Domestic Violence Protection (DVP) Emancipation of Minor (EOM) Foreclosure (FOR) Civil Harassment (HAR) Injunction (INJ) Other Malpractice (MAL) Medical Malpractice (MED) Meretricious Relationship (MER) Malicious Harassment (MHA) Miscellaneous (MSC) Minor Settlement (MST) - as of 10/1/96, under Guardianship Petition of Civil Commitment- Sexual Predator (PCC) Property Fairness (PFA)

Personal Injury (PIN) Property Damage (PRP) Quiet Title (QTI) Small Claims (LCA/LCI on "Small Claim Track") Seizure of Property from the Commission of a Crime (SPC) Seizure of Property Resulting from a Crime (SPR) Tort Motor Vehicle (TMV) Tort Other (TTO) Unlawful Detainer (UND) Wrongful Death (WDE) Writ of Habeas Corpus (WHC) Miscellaneous Writ (WMW) Writ of Mandamus (WRM) Writ of Restitution (WRR) Writ of Review (WRV)

Civil RALJ Cases

Civil appeals from courts of limited jurisdiction (excluding small claims as identified by the "Small Claim Track"). Civil RALJ includes the following "cause-of-action" reporting categories:

Lower Court Appeal - Civil and "Not a Small Claim" Lower Court Appeal - Infraction and "Not a Small Claim"

Note: The Civil RALJ cases are determined based on both SCOMIS "cause-of-action" code (LCA and LCI) within SCOMIS case type 2 and the "Small Claim Track".

Criminal Cases (excl. RALJ)

Adult criminal cases, excluding appeals from courts of limited jurisdiction. This reporting category includes the following crime categories within SCOMIS case type 1:

Homicide Sex Crime Robbery Assault Theft/Burglary Motor Vehicle Theft Controlled Substance Other Felony Others (Misdemeanor, Non-charge Case)

Criminal RALJ Cases

Criminal appeals from courts of limited jurisdiction. This reporting category includes all SCOMIS case type 1 cases that have an appeal from lower court field of "Yes".

Domestic Cases

This reporting category includes the following "cause-ofaction" codes within SCOMIS case type 3:

Annulment - Invalidity (INV) Child Custody (CUS) Dissolution With Children Of The Marriage (DIC) Dissolution With No Children Of The Marriage (DIN) Dissolution of Domestic Partnership - With Children (DPC) Dissolution of Domestic Partnership - With No Children (DPN) Foreign Judgment (FJU) Invalidity - Domestic Partnership (INP) Mandatory Wage Assignment (MWA) Miscellaneous (MSC) Modification (MOD) Modification – Support Only (MDS) Out-Of-State Child Custody (OSC) Parenting Plan / Child Support (PPS) Reciprocal, Respondent In-County (RIC) Reciprocal, Respondent Out-of-County (ROC) Legal Separation (SEP) Legal Separation - Domestic Partnership (SPD)

Guardianship Cases

This reporting category includes the following "cause-ofaction" codes within SCOMIS case type 4: Guardianship/Estate (G/E) Guardianship (GND) Limited Guardianship (LGD) Minor Settlement (MST)

Juvenile ARY/CHINS Cases

Juvenile dependency cases, excluding truancy cases and DEP cause code. This reporting category includes following "cause-of-action" codes within SCOMIS case type 7: Alternative Residential Placement (ARP) At-Risk Youth (ARY)

Child in Need of Service (CNS) Termination (TER)

Juvenile Dependency Cases

This reporting category includes following "cause-of-action" codes within SCOMIS case type 7: Dependency (DEP)

Juvenile Offender Cases

This reporting category includes the following crime categories in SCOMIS case type 8:

Homicide Sex Crime Robbery Assault Theft/Burglary Motor Vehicle Theft Controlled Substance Other Felony Others (Misdemeanor, Non-charge Case)

Juvenile Truancy Cases

Mandatory truancy filings started on 10/01/1995. This reporting category includes the following "cause-of-action" code within SCOMIS case type 7: Truancy (TRU)

Matters Filed with Clerk

Filings with clerk (case numbers assigned), but requiring little or no judicial action. This reporting category includes the following "cause-of-action" codes within SCOMIS case type 2:

Abstract of Judgment (ABJ) Foreign Judgment (FJU) Tax Warrant (TAX) Transcripts of Judgment (TRJ)

Mental Illness Cases

This reporting category includes all "cause-of-action" codes within SCOMIS case type 6: Alcoholic Treatment (ALT)

Mental Illness - Adult (MI)

Mental Illness - Juvenile (MIJ)

Paternity Cases

This reporting category includes the following "cause-ofaction" codes within SCOMIS case type 5: Modification (MOD) Paternity (PAT) Paternity/URESA/UIFSA (PUR)

Probate Cases

This reporting category includes the following "cause-ofaction" codes within SCOMIS case type 4: Absentee (ABS) Disclaimer (DSC) Estate (EST) Foreign Will (FNW) Miscellaneous (MSC) Non-Probate Notice to Creditors (NNC) Will Only (WLL)

Total Cases

New cases with case numbers assigned, excluding "Matters Filed with Clerk" and "Additional Filings with Clerk".

Year-to-Date Filings

Total number of new filings since the beginning of calendar year (January 1) to the end of reporting period.

Section II. Resolution Category

Adoption - Resolved by Trial Court Decision after Non-Jury Trial (CDAT)

Adoption - Uncontested Consolidated Case (CONS)

Uncontested Resolution (UNDS)

Adoption - Settlement/Dismissal Closed by Court Order after a Hearing (CLCO) Dismissal without Trial (DSM) Dismissal after Non-Jury Trial Commencement (DAT) Settled after Non-Jury Trial Commencement (SAT) Settled by Parties/Agreed Judgment (STPR)

Adoption - Closure by Clerk Dismissal/Closure by Clerk (DSCK)

Adoption - Others Change of Venue/Jurisdiction (CHV) Other Non-specified Resolutions

Civil - Resolved by Jury Trial Jury Verdict after Trial (JVAT)

Civil - Resolved by Non-Jury Trial Court Decision after Non-Jury Trial (CDAT)

Civil - Summary Judgment Summary Judgment (SMJG)

Civil - Default/Uncontested

Consolidated Case (CONS) Default Judgment (DFJG) Uncontested Resolution (UNDS)

Civil - Arbitration

Settle by Arbitration (ARBA)

Civil - Settlement/Dismissal

Closed by Court Order after a Hearing (CLCO) Dismissal after Non-Jury Trial (DAT) Dismissal after Jury Trial (DJT) Dismissal (DSM) Settled after Non-Jury Trial Commencement (SAT) Settled after Jury Trial Commencement (SJT) Settled by Parties/Agreed Judgment (STPR)

Civil - Closure by Clerk

Dismissal/Closure by Clerk (DSCK)

Civil - Others

Transferred to Federal bankruptcy Court (BANK) Change of Venue/Jurisdiction (CHV) Other Non-specified Resolutions

Civil RALJ - RALJ Decision

Court Decision to Affirm Appeal/review (CDTA) Court Decision to Modify Appeal/Review (CDTM) Court Decision to Reverse Appeal/review (CDTR)

Civil RALJ - Dismissal

Dismissal and Remand of Appeal/Review (DSRM)

Civil RALJ - Others

Other Non-specified Resolutions

Comparison with Court Standard

Percentage of cases actually falling within the Court's standard benchmark.

Court Standard

Benchmarks set by a state advisory committee and adopted by the court indicating percentage of cases to be resolved at certain age (in months, 1 month = 30 days as used in the Advisory Case Processing Time Standard as published in the Court Rule).

Court standard is based on timelines as suggested by State Advisory Committee. For a case type with no time standard, the standard for a similar case type is adopted if appropriate.

Criminal: 90% by 4 months, 98% by 6 months, 100% by 9 months. Civil: 90% by 12 months, 98% by 18 months, 100% by 24

Civil: 90% by 12 months, 96% by 18 months, 100% by 24 months.

Domestic: 90% by 8 months, 98% by 10 months, 100% by 14 months.

Probate/Guardianship: 90% by 8 months, 98% by 18 months, 100% by 36 months.

Adoption/Paternity: 90% by 8 months, 98% by 10 months, 100% by 14 months.

Mental Illness/Juvenile Truancy: No standard yet.

Juvenile Dependency: 90% by 8 months, 98% by 10 months, 100% by 14 months.

Juvenile Offender: 90% by 4 months, 98% by 6 months,

100% by 9 months. Criminal RALJ/Civil RALJ: 90% by 4 months, 98% by 5 months, 100% by 6 months.

Criminal - Resolved by Jury Trial

Acquittal by Jury (AQJV) Convicted - Jury Verdict after Trial (CVJV)

Criminal - Resolved by Non-Jury Trial

Acquittal by Court (AQCT) Convicted - Court Decision after Non-Jury Trial (CVCT)

Criminal - Resolved by Guilty Plea

Guilty Plea (GP) Guilty Plea after Non-Jury Trial Commencement (GPAT) Guilty Plea after Jury Trial Commencement (GPJT)

Criminal - Dismissal

Dismissal after Non-Jury Trial Commencement (DAT) Dismissal after Jury Trial Commencement (DJT) Dismissal (DSM)

Criminal - Others

Change of Venue (CHV) Consolidated Case (CONS) Continued Order of Prosecution with Completion (CTOP)* Deferred Prosecution (DFPD) Dismissal/Closure by Clerk (DSCK) Governor's warrant (GW) Not Guilty by Reason of Insanity (NGRI) Uncontested Resolution (UNDS) Waiver of Extradition (WE) Other Non-specified Resolutions

* Note: For adult criminal cases, "CTOP" does not necessarily constitute resolution. An adult criminal case with a "CTOP" as resolution code is counted as a resolved case only if a completion code exists along with the "CTOP". If the resolution code is CTOP and there is no completion code, then the case is treated as unresolved. The primary reason for combining "CTOP" with a completion code is to determine resolution for drug court cases (CTOP is entered in the SCOMIS resolution field as soon as a defendant enrolls in Drug Court). This rule on "CTOP" applies to adult criminal cases only.

Criminal RALJ - RALJ Decision Court Decision to Affirm Appeal/review (CDTA) Court Decision to Modify Appeal/Review (CDTM) Court Decision to Reverse Appeal/review (CDTR)

Criminal RALJ - Dismissal Dismissal and Remand of Appeal/Review (DSRM)

Criminal RALJ - Others Other Non-specified Resolutions

Domestic - Resolved by Trial Court Decision after Non-Jury Trial (CDAT)

Domestic - Default/Uncontested Consolidated Case (CONS) Default Judgment (DFJG)

Uncontested Resolution (UNDS)

Domestic - Settlement/Dismissal

Settled by Arbitration (ARBA) Closed by Court Order after a Hearing (CLCO) Dismissal after Non-Jury Trial Commencement (DAT) Dismissal (DSM) Settled after Non-Jury Trial Commencement (SAT) Settled by Parties/Agreed Judgment (STPR)

Domestic - Closure by Clerk Dismissal/Closure by Clerk (DSCK)

Domestic - Others

Change of Venue/Jurisdiction (CHV) Summary Judgment (SMJG) Other Non-specified Resolutions

Guardianship - Guardian Appointed Guardian Appointed (PRGA)

Guardianship - Dismissal Closed by Court Order after a Hearing (CLCO) Dismissal (DSM)

Guardianship - Closure by Clerk Dismissal/Closure by Clerk (DSCK)

Guardianship - Others

Change of Venue/Jurisdiction (CHV) Consolidated Case (CONS) Uncontested Resolution (UNDS) Other Non-specified Resolutions

Juvenile Dependency - Finding of Dependency Approved Petition (APP)

Juvenile Dependency - Dismissal Dismissal (DSM)

Juvenile Dependency - Others

Change of Venue/Jurisdiction (CHV) Consolidated Case (CONS) Transfer of Jurisdiction (TRJU) Other Non-specified Resolutions

Juvenile Offender - Resolved by Trial

Acquittal by Court (AQCT) Convicted - Court Decision after Adjudictory Hearing (CVCT)

Juvenile Offender - Resolved by Guilty Plea

Guilty Plea before Adjudictory Hearing Commencement (GP) Guilty Plea after Adjudictory Hearing Commencement (GPAT)

Juvenile Offender - Dismissal

Dismissal after Adjudictory Hearing Commencement (DAT) Dismissal (DSM)

Juvenile Offender - Others

Change of venue (CHV) Dismissal/Closure by Clerk (DSCK) Consolidated Case (CONS)

Continued Prosecution (CTOP) Decline of Jurisdiction (DECL) Uncontested Resolution (UNDS) Other Non-specified Resolutions

Juvenile Truancy - Finding of Truancy Approved Petition (APP)

Juvenile Truancy - Dismissal Dismissal (DSM)

Juvenile Truancy - Others Change of Venue (CHV) Consolidated Case (CONS) Transfer of Jurisdiction (TRJU) Other Non-specified Resolutions

Mental Illness - Court Decision to Commit Court Decision to Commit (CDTC)

Mental Illness - Closed by Court Closed by Court (CLCO)

Mental Illness - Dismissal Dismissal (DSM)

Mental Illness - Others Change of Venue/Jurisdiction (CHV) Uncontested Resolution (UNDS) Other Non-specified Resolutions

Paternity - Resolved by Trial Court Decision after Non-Jury Trial (CDAT)

Paternity - Summary Judgment Summary Judgment (SMJG)

Paternity - Default/Uncontested

Consolidated Case (CONS) Default Judgment (DFJG) Uncontested Resolution (UNDS)

Paternity - Settlement/Dismissal

Settled by Arbitration (ARBA) Closed by Court Order after a Hearing (CLCO) Dismissal after Non-Jury Trial Commencement (DAT) Dismissal (DSM) Settled after Non-Jury Trial Commencement (SAT) Settled by Partied/Agreed Judgment (STPR)

Paternity - Closure by Clerk Dismissal/Closure by Clerk (DSCK)

Paternity - Others

Change of Venue (CHV) Other Non-specified Resolutions

Percentile

Percent of cases resolved at a given age. For example, if resolved cases had a 98 percentile of 12 months, it means that 98% of the cases were resolved within the age of 12 months, or conversely 2% of the cases were resolved after 12 months, not counting suspense time.

Probate - Personal Representative Appointed Non-Intervention Probate (NIP)

Personal Representative Appointed (PRGA)

Probate - Dismissal

Closed by Court Order after a Hearing (CLCO) Dismissal (DSM)

Probate - Closure by Clerk Dismissal/Closure by Clerk (DSCK)

Probate - Others

Change of Venue (CHV) Consolidated Case (CONS) Uncontested Resolution (UNDS) Other Non-specified Resolutions

Section III. Pending Caseload

Adjustment

Adjustment made because of vacating of resolutions, or change in suspense status between two reporting period.

End Pending

Total number of pending cases at the end of reporting period.

Previous Pending

Total number of pending cases at the beginning of reporting period.

Resolution Rate

Resolution rate is defined as the ratio of number of resolutions to number of new filings (i.e., number of resolutions divided by number of new filings) during the reporting period. The resolution rate measures the relative pace of resolution in relation to the pace of new filings. A resolution rate of greater than 1 indicates the number of resolutions exceeds the number of new filings.

On-review Status

Cases that have been resolved (post-resolution) but still need court resources for periodic review and other remaining outstanding issues.

Probate (EST), Paternity (PAT) and Dependency (DEP): Resolved and not completed (paternity or dependency established, but outstanding issues remain).

Guardianship (GDN,LGD,G/E): Resolved and on tracks of G1,G2,G3,GE or GD; Minor Settlement (MST): Resolved with a future hearing date.

Section IV. Age of Pending Cases

Case Age

The age of a case is the time (number of days) since the filing date, less any suspense time if applicable.

Median Age

The median age is the time that 50% of the cases are under and 50% are above the given age. For example, if pending cases have a median age of 12 months, it means that 50% of the pending cases are within the age of 12 months, and 50%of pending cases are over 12 months. The median age is more robust to cases with extreme age values than the average age.

Suspense Time

Time (days) that a case is on suspense status before its resolution. If a case has more than one suspense between filing and resolution, the suspense time is the total from all suspenses. Time on suspense status after resolution (e.g., appeals) is not counted.

Backlogged Cases

Active pending cases with an age exceeding the courtadopted time standard for each specific case type (recommended by the State Advisory Committee, see definition for *Court Standard*).