
Special Election

February 11, 2014

Official Final



City

City of Issaquah

Ballots counted: 7,590

*Registered voters: 19,302

39.32%

Proposition No. 1


Yes	3,595	47.68%
No	3,945	52.32%

^{*} Reflects the voter registration count as of February 11, 2014, Election Day

Special Election

February 11, 2014

Official Final



School

Yes

Federal Way School District No. 210

Ballots counted: 16,750 *Registered voters: 65,039

25.75%

3,112

57.35%

Proposition No. 1 Replacement Educational Programs and Operations Levy

Yes	9,478	56.65%
No	7,252	43.35%

Enumclaw School District No. 216

Ballots counted: 5,454

*Registered voters: 16,208 33.65%

Proposition No. 1 Replacement Maintenance and Operation Levy

Yes	3,137	57.78%
No	2,292	42.22%

Proposition No. 2 Capital Levy for Instructional Technology Improvements


No	2,314	42.65%

^{*} Reflects the voter registration count as of February 11, 2014, Election Day

Special Election

February 11, 2014

Official Final



School

Mercer Island School District No. 400

Ballots counted: 8,376

*Registered voters: 17,473

47.94%

Proposition No. 1 General Obligation Bonds - \$98,800,000

Approved	6,179	74.07%
Rejected	2,163	25.93%

Proposition No. 2 Replacement Educational Maintenance and Operations Levy

Yes	6,395	76.77%
No	1,935	23.23%

Vashon Island School District No. 402

Ballots counted: 3,561

*Registered voters: 8,153 43.68%

Proposition No. 1 Replacement of Expiring Maintenance and Operation Levy

Yes	2,572	72.29%
No	986	27.71%

Skykomish School District No. 404

Ballots counted: 168

*Registered voters: 337 49.85%

Proposition No. 1 Maintenance and Operation Levy


Υe	es 105	62.50%
No	63	37.50%

^{*} Reflects the voter registration count as of February 11, 2014, Election Day

Special Election

February 11, 2014

Official Final



School

Bellevue School District No. 405

Ballots counted: 22,553
*Registered voters: 71,449

31.57%

Yes	16,424	73.35%
No	5,967	26.65%

Proposition No. 2 Technology and Capital Projects Levy		
Yes	16,109	71.89%
No	6,298	28.11%


Proposition No. 3 General Obligation Bonds - \$450,000,000		
Approved	15,517	72.42%
Rejected	5,908	27.58%

^{*} Reflects the voter registration count as of February 11, 2014, Election Day

Special Election

February 11, 2014

Official Final



School

Riverview School District No. 407

Ballots counted: 4,567

*Registered voters: 13,135

34.77%

Proposition No. 1 Replacement Educational Programs Maintenance and Operations Levy

Yes	2,914	63.99%
No	1,640	36.01%

Proposition No. 2 Replacement Technology Capital Projects Levy

Yes	3,004	65.86%
No	1,557	34.14%

Auburn School District No. 408

Ballots counted: 10,374

*Registered voters: 38,320 27.07%

Proposition No. 1 Technology Capital Projects Levy


Yes	5,730	55.28%
No	4,635	44.72%

^{*} Reflects the voter registration count as of February 11, 2014, Election Day

Special Election

February 11, 2014

Official Final



School

Tahoma	School	District	No 409	١
Tallulla	3611001	บเอเเเเเ	110. 403	,

Ballots counted: 9,013

*Registered voters: 25,068

35.95%

69.01%

5,630

Proposition No. 1 Replacement of Existing Educational Programs and Operations Levy

Yes	5,601	62.23%
No	3,399	37.77%

Proposition No. 2 Replacement of Existing Capital Projects Levies

Yes	5,658	62.97%
No	3,327	37.03%

Snoqualmie Valley School District No. 410

Ballots counted: 8,180

Yes

*Registered voters: 23,417 34.93%

Proposition No. 1 Replacement Educational Programs and Operations Levy

Yes	5,525	67.76%
No	2,629	32.24%

Proposition No. 2 Replacement Technology Capital Projects Levy


No	2,528	30.99%

^{*} Reflects the voter registration count as of February 11, 2014, Election Day

Special Election

February 11, 2014

Official Final



School

Yes

Issaquah School District No. 411

Ballots counted: 22,231 *Registered voters: 63,084

35.24%

14,821

70.89%

Proposition No. 1 Replacement of Maintenance and Operations Levy

Yes	15,234	69.27%
No	6,757	30.73%

Proposition No. 2 Capital Projects Levies (Technology and Critical Repairs)

Yes	15,140	70.31%
No	6,394	29.69%

Proposition No. 3 School Bus Levy


No		6,087	29.11%

^{*} Reflects the voter registration count as of February 11, 2014, Election Day

Special Election

February 11, 2014

Official Final



School

Shoreline School District No. 412

Ballots counted: 13,609

*Registered voters: 45,003

30.24%

Proposition No. 1 Replacement of Expiring Levy for Educational Programs, Maintenance and Operations

Yes 9,869 72.74%

No 3,699 27.26%

Proposition No. 2 Replacement of Expiring Capital Levy for Technology Improvements and Support


Yes 10,006 73.73% No 3,566 26.27%

^{*} Reflects the voter registration count as of February 11, 2014, Election Day

Special Election

February 11, 2014

Official Final



School

Lake Washington School District No. 414

Ballots counted: 32,934

*Registered voters: 107,150

30.74%

Proposition No. 1 Replacement of Existing Educational Programs and Operations Levy	Proposition No. 1	Replacement of Existing	g Educational Prod	grams and O	perations Levy
--	-------------------	-------------------------	--------------------	-------------	----------------

Yes	21,467	65.46%
No	11,325	34.54%

Proposition No. 2 Replacement of Existing Capital Projects Levies		
Yes	21,113	64.32%
No	11,710	35.68%


Proposition No. 3 General Obligation Bonds - \$755,000,0	00	
Approved	17,872	57.79%
Rejected	13,056	42.21%

^{*} Reflects the voter registration count as of February 11, 2014, Election Day

Special Election

February 11, 2014

Official Final



School

Kent School District No. 415

Ballots counted: 21,928 *Registered voters: 83,625

26.22%

Proposition No. 1 Replacement of Expiring Educational Programs and Operation Levy

Yes	12,728	58.28%
No	9,113	41.72%


Proposition No. 2 Replacement of Expirit	ng Technology Levy	
Yes	12,989	59.44%
No	8,862	40.56%

^{*} Reflects the voter registration count as of February 11, 2014, Election Day

Special Election

February 11, 2014

Official Final



School

Northshore	School	District No.	117
1101111511016	3611001	DISHICLING	. 4 1 /

Ballots counted: 14,910 *Registered voters: 50,566

29.49%

Proposition No. 1 Renewal Education Operations Support Levy

Yes	10,207	68.87%
No	4,614	31.13%

Proposition No. 2 General Obligation Bonds - \$177,500,000

Approved	9,338	63.42%
Rejected	5,385	36.58%

Proposition No. 3 Renewal Capital Projects (Technology) Levy

Yes	9,218	67.19%
No	4,502	32.81%

Fife School District No. 417

Ballots counted: 856

Yes

*Registered voters: 2,694

31.77%

510

59 58%

Proposition No. 1 Replacement of Expiring Educational Programs and Operations Levy


100	010	00.0070
No	346	40.42%

^{*} Reflects the voter registration count as of February 11, 2014, Election Day

Special Election

February 11, 2014

Official Final



Special Purpose District

Proposed Klahanie Annexation Area

Ballots counted: 3,088
*Registered voters: 6,259

49.34%

Proposition No. 1

For annexation	1,504	49.47%
Against annexation	1,536	50.53%

^{*} Reflects the voter registration count as of February 11, 2014, Election Day