King County Superior Court Quarterly Statistical Report

Second Quarter 2015

Department of Judicial Administration Prepared by: Shiquan Liao, Ph.D., Statistician

Release Date: July 20, 2015

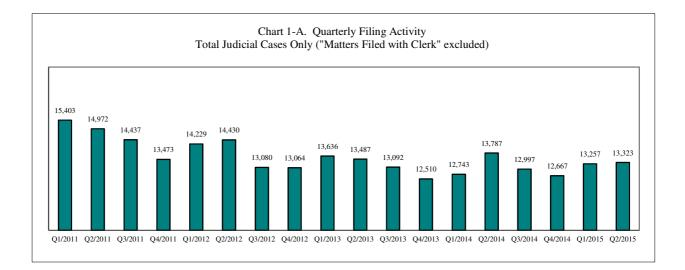
Report #: QTR-2015-2

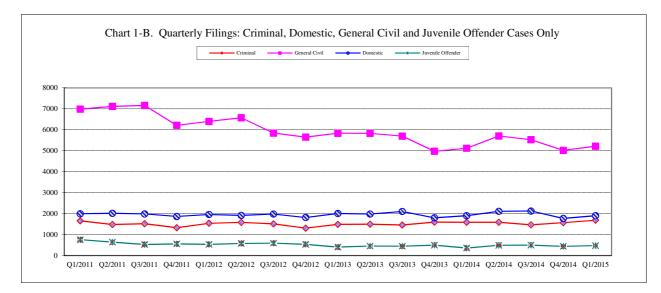
Table 1. Year-to-Date Filing Activity

King County Superior Court

			Year-to-Date d Annual Filing Activity ⁽¹⁾				15 change "increase")	% of 2015 Total
Reporting Category	2011	2012	2013	2014	2015	Cases	Percentage	Filing ⁽²⁾
Total (incl. RALJ)	20275	28650	27122	2(520	26580	. 50	.0.20	
Year-to-Date Filing Annual Filing	30375 58337	28659 54834	27123 52755	26530 52224	26580	+50	+0.2%	
Criminal (excl. RALJ)								
Year-to-Date Filing	3135	3123	2985	3177	3393	+216	+6.8%	12.8%
Annual Filing	5986	5942	6045	6213				
General Civil (excl. Asbestos) Year-to-Date Filing	14099	12976	11661	10826	10521	-305	-2.8%	39.6%
Annual Filing	27499	24477	22347	21378	10521	505	2.070	57.070
Asbestos Cases (civil) (3)								
Year-to-Date Filing	24	16	37	16	15	-1	-6.3%	0.1%
Annual Filing	43	36	63	40				
Domestic								
Year-to-Date Filing	4008	3874	3990	4013	3868	-145	-3.6%	14.6%
Annual Filing Probate	7865	7678	7897	7921				
Year-to-Date Filing	2952	2858	3050	3010	3179	+169	+5.6%	12.0%
Annual Filing	5417	5492	5844	5920	5177	1109	15.070	12.070
Guardianship								
Year-to-Date Filing	413	451	444	486	466	-20	-4.1%	1.8%
Annual Filing	837	879	884	928				
Adoption						_		
Year-to-Date Filing	336	241	216	231	231	+0	+0.0%	0.9%
Annual Filing	688	511	483	470				
Paternity Year-to-Date Filing	511	633	519	376	337	-39	-10.4%	1.3%
Annual Filing	1039	1161	931	702	557	-37	-10.470	1.5 %
Mental Illness			,,,,					
Year-to-Date Filing	1700	1771	1724	1890	1986	+96	+5.1%	7.5%
Annual Filing	3506	3591	3678	3852				
Juvenile Dependency (DEP)								
Year-to-Date Filing	442	425	443	546 940	393	-153	-28.0%	1.5%
Annual Filing Juvenile Termination (TER)	838	853	893	940				
Year-to-Date Filing	117	101	103	116	90	-26	-22.4%	0.3%
Annual Filing	226	200	209	325	70	-20	-22.470	0.5 %
Juvenile ARY/CHINS/OTHERS								
Year-to-Date Filing	179	147	92	144	109	-35	-24.3%	0.4%
Annual Filing	303	242	168	285				
Juvenile Truancy								
Year-to-Date Filing	917	806	894	738 1233	961	+223	+30.2%	3.6%
Annual Filing	1350	1271	1236	1233				
Juvenile Offender Year-to-Date Filing	1404	1114	857	857	916	+59	+6.9%	3.4%
Annual Filing	2496	2249	1808	1802	210	155	10.970	5.770
Criminal RALJ								
Year-to-Date Filing	109	94	88	76	85	+9	+11.8%	0.3%
Annual Filing	191	192	181	172				
Civil RALJ		•••	10	~ .				0.4
Year-to-Date Filing	29 57	29 63	18	24	30	+6	+25.0%	0.1%
Annual Filing	57	63	53	47				
Matters Filed with Clerk (4)								
Year-to-Date Filing	6871	7805	6655	6895	4845	-2050	-29.7%	
Annual Filing	14799	15046	13763	12240	-UTJ	2050	27.170	

New filings only (based on filing date), excluding re-opened cases (unable to count), and reflecting all documents received by 07/15/2015.
 New filings of each reporting category as percentage of "Year-to-Date Filing".
 "Matters Filed with Clerk" and "Additional Filings with Clerk" are not included in the "Total".





* Note: "General Civil" is specifically defined in this report. The category of "General Civil" does <u>not</u> include the following case types: domestic, probate, guardianship, adoption, paternity, mental illness, juvenile cases (dependency, at-risk youth, child-in-need of service, civil RALJ, and tax filings that don't require judicial resources ("matters filed with clerk"). Please check the Appendix for the cause codes in the "General Civil" category.

Table 1-A. Post-Resolution Modifications (Domestic and Paternity Cases)

			2013Q1			2013Q2	013Q2		2013Q3			2013Q4		Year 2013		
Location	Case Type	DMOD	DTBA	Total	DMOD	DTBA	Total									
KNT	Domestic	160	47	207	149	59	208	179	45	224	152	53	205	640	204	844
	Paternity	17	7	24	13	11	24	14	3	17	11	7	18	55	28	83
KNT Total		177	54	231	162	70	232	193	48	241	163	60	223	695	232	927
SEA	Domestic	132	67	199	169	102	271	185	74	259	152	70	222	638	313	951
	Paternity	6	9	15	16	11	27	18	6	24	13	5	18	53	31	84
SEA Total		138	76	214	185	113	298	203	80	283	165	75	240	691	344	1035
KNT/SEA Total		315	130	445	347	183	530	396	128	524	328	135	463	1386	576	1962
			2014Q1			2014Q2			2014Q3			2014Q4			Year 2014	
Location	Case Type	DMOD	DTBA	Total	DMOD	DTBA	Total									
KNT	Domestic	144	43	187	172	66	238	183	46	229	164	42	206	663	197	860
	Paternity	15	4	19	11	7	18	13	4	17	16	6	22	55	21	76
KNT Total		159	47	206	183	73	256	196	50	246	180	48	228	718	218	936
SEA	Domestic	155	59	214	155	104	259	170	76	246	154	57	211	634	296	930
	Paternity	14	6	20	8	10	18	15	11	26	9	4	13	46	31	77
SEA Total		169	65	234	163	114	277	185	87	272	163	61	224	680	327	1007
KNT/SEA Total		328	112	440	346	187	533	381	137	518	343	109	452	1398	545	1943
			2015Q1			2015Q2			2015Q3			2015Q4			Year 2015	
Location	Case Type	DMOD	DTBA	Total	DMOD	DTBA	Total									
KNT	Domestic	166	37	203	188	49	237							354	86	440
	Paternity	14	4	18	18	8	26							32	12	44
KNT Total		180	41	221	206	57	263							386	98	484
SEA	Domestic	150	56	206	145	85	230							295	141	436
	Paternity	8	8	16	8	7	15							16	15	31
SEA Total	,	158	64	222	153	92	245							311	156	467
KNT/SEA Total		338	105	443	359	149	508							697	254	951

Based on Tracks Opened After Original Resolution Date

* DMOD = parenting plan modification track; DTBA = support modification track.

King County Superior Court

Table 2. Number of Cases Resolved and Resolution Category (%)

King County Superior Court

Reporting Category	Q3/13	Q4/13	Q1/14	Q2/14	Q3/14	Q4/14	Q1/15	Q2/15*
Total Resolutions (excl. "Matters Filed with Clerk")	13836	13052	13126	13573	13855	13195	13228	15990
Criminal (excl. RALJ): # Resolved	1524	1364	1475	1440	1540	1535	1507	1731
Resolved by Jury Trial	3.3%	3.7%	3.9%	3.8%	3.2%	3.4%	3.6%	2.8%
Resolved by Non-Jury Trial	1.8%	1.2%	1.0%	1.3%	1.0%	2.0%	0.7%	0.2%
Resolved by Guilty Plea	79.9%	78.5%	78.9%	77.2%	80.6%	80.4%	78.0%	80.2%
Dismissal	14.8%	16.3%	16.0%	17.4%	15.0%	13.8%	17.7%	16.7%
Others	0.3%	0.3%	0.3%	0.2%	0.3%	0.5%	0.1%	0.2%
General Civil: # Resolved	6054	5478	5751	6055	6111	5650	5718	5639
Resolved by Jury Trial	0.6%	0.5%	0.4%	0.4%	0.4%	0.6%	0.7%	0.5%
Resolved by Non-Jury Trial	0.3%	0.4%	0.6%	0.3%	0.3%	0.4%	0.2%	0.6%
Summary Judgment	1.7%	1.9%	1.8%	2.5%	2.2%	2.2%	1.5%	2.1%
Default/ Uncontested	39.9%	36.6%	35.8%	37.9%	41.3%	37.4%	40.1%	39.1%
Arbitration	2.7%	2.6%	2.4%	2.8%	2.3%	2.7%	3.0%	3.0%
Settlement/Dismissal	51.3%	54.5%	51.5% 3.0%	50.6% 2.9%	49.7% 2.3%	53.0% 2.3%	51.1% 2.4%	51.8% 2.1%
Closure by Clerk Others	2.3% 1.2%	2.5% 1.1%	3.0% 4.5%	2.9% 2.7%	2.3% 1.5%	2.3% 1.4%	2.4% 0.9%	2.1% 0.9%
	1.2% 9	1.1% 4	4.5%	13	1.5%	1.4%	25	<u> </u>
Asbestos Cases (civil): # Resolved								
Resolved by Jury Trial	0.0%	0.0%	0.0%	0.0%	7.1%	0.0%	0.0%	0.0%
Resolved by Non-Jury Trial Summary Judgment	$0.0\% \\ 0.0\%$	0.0%	0.0% 3.9%	0.0% 7.7%	0.0% 7.1%	0.0% 14.3%	$0.0\% \\ 4.0\%$	$0.0\% \\ 0.0\%$
Default/ Uncontested	22.2%	$0.0\% \\ 0.0\%$	5.9% 7.7%	0.0%	14.3%	14.3%	4.0% 0.0%	11.1%
Arbitration	0.0%	0.0%	0.0%	0.0%	0.0%	0.0%	0.0%	0.0%
Settlement/Dismissal	77.8%	100%	80.8%	69.2%	64.3%	57.1%	64.0%	55.6%
Closure by Clerk	0.0%	0.0%	0.0%	23.1%	7.1%	14.3%	28.0%	33.3%
Others	0.0%	0.0%	0.0%	0.0%	0.0%	0.0%	4.0%	0.0%
Domestic: # Resolved	2055	2023	1933	2022	1963	1994	1915	2031
Resolved by Trial	3.8%	4.0%	4.2%	4.4%	4.3%	3.7%	3.9%	5.4%
Default/ Uncontested	11.1%	8.7%	8.6%	9.3%	9.0%	8.7%	11.3%	10.5%
Settlement /Dismissal	84.7%	86.4%	86.3%	85.5%	86.2%	87.2%	84.2%	83.4%
Closure by Clerk	0.3%	0.4%	0.5%	0.5%	0.3%	0.4%	0.3%	0.5%
Others	0.1%	0.6%	0.5%	0.4%	0.2%	0.1%	0.4%	0.2%
Probate: # Resolved	1319	1333	1441	1520	1454	1448	1575	1507
Personal Rep. Appointed	70.7%	74.6%	73.6%	71.5%	69.4%	71.7%	72.1%	72.3%
Dismissal	2.4%	1.5%	1.5%	3.4%	2.6%	3.3%	1.9%	2.7%
Closure by Clerk	0.0%	0.0%	0.0%	0.2%	0.1%	0.2%	0.0%	0.0%
Others	27.0%	23.9%	24.8%	24.9%	27.9%	24.9%	26.0%	25.0%
Guardianship: # Resolved	232	218	214	257	237	232	204	235
Guardian Appointed	54.7%	52.3%	53.3%	54.5%	52.3%	48.7%	56.4%	51.1%
Dismissal	44.8%	47.7%	46.3%	44.0%	45.6%	51.3%	43.6%	46.8%
Closure by Clerk	0.0%	0.0%	0.0%	0.4%	0.0%	0.0%	0.0%	0.0%
Others	0.4%	0.0%	0.5%	1.2%	2.1%	0.0%	0.0%	2.1%
Adoption: # Resolved	146	155	87	152	110	139	97	130
Resolved by Trial	0.7%	0.0%	0.0%	2.6%	0.9%	0.7%	0.0%	0.0%
Uncontested	3.4%	0.7%	10.3%	5.3%	7.3%	3.6%	11.3%	2.3%
Settlement /Dismissal	95.2%	98.7%	88.5%	92.1%	90.9%	95.0%	87.6%	97.7%
Closure by Clerk	0.0%	0.0%	1.2%	0.0%	0.0%	0.0%	0.0%	0.0%
Others	0.7%	0.7%	0.0%	0.0%	1.8%	0.7%	1.0%	0.0%
Paternity: # Resolved	242	234	264	231	193	171	154	161
Resolved by Trial	0.8%	1.7%	0.4%	0.9%	0.5%	1.2%	2.6%	3.1%
Summary Judgment	42.2%	49.2%	48.9%	25.1%	50.8%	53.8%	39.6%	41.0%
Default/ Uncontested	33.1%	23.9%	25.8%	32.0%	19.2%	18.1%	22.7%	25.5%
Settlement/Dismissal	24.0%	25.2%	24.6%	28.1%	29.5%	26.9%	35.1%	29.8%
Closure by Clerk	0.0%	0.0%	0.4%	0.0%	0.0%	0.0%	0.0%	0.0%
Others	0.0%	0.0%	0.0%	0.0%	0.0%	0.0%	0.0%	0.6%

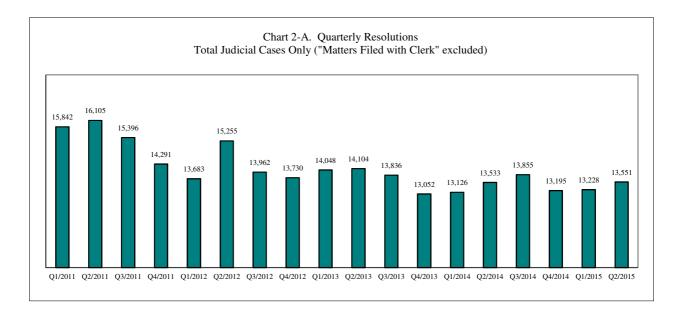
Reflecting all documents received by 07/15/2015.

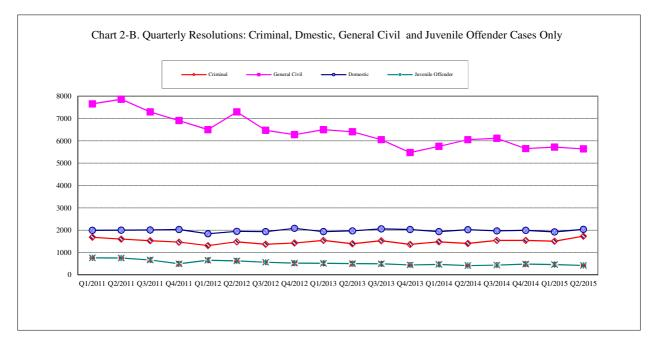
Table 2 (cont.). Number of Cases Resolved and Resolution Category (%)

Reporting Category	Q3/13	Q4/13	Q1/14	Q2/14	Q3/14	Q4/14	Q1/15	Q2/15*
Mental Illness: # Resolved	1113	1125	859	996	1016	963	922	1005
Court Decision to Commit	55.0%	55.2%	66.5%	63.9%	66.5%	63.9%	67.7%	62.9%
Closed by Court	0.0%	0.0%	0.2%	0.0%	0.0%	0.0%	0.0%	0.0%
Dismissal	21.5%	20.5%	21.0%	20.6%	18.7%	22.5%	19.6%	19.7%
Others	23.5%	24.3%	12.3%	15.6%	14.8%	13.6%	12.7%	17.4%
Juv. Dependency: # Resolved	201	203	240	224	310	202	196	208
Finding of Dependency	147	128	165	154	233	133	70.9%	76.0%
Dismissal	49	71	72	70	77	69	27.6%	23.6%
Others	5	4	3	0	0	0	1.5%	0.5%
Juv. Terminations: # Resolved	51	29	68	48	59	51	74	50
Finding of Dependency	39	23	59	42	48	43	94.6%	88.0%
Dismissal	10	5	9	6	10	10	5.4%	12.0%
Others	2	1	0	0	1	0	0.0%	0.0%
Juv. ARY/CHINS/OTHER:# Resolved	45	50	68	61	66	66	56	66
Approve of Petition	60.0%	56.0%	64.7%	57.4%	65.1%	63.6%	51.8%	53.0%
Dismissal	37.8%	42.0%	35.3%	42.6%%	34.9%	36.4%	46.4%	47.0%
Others	2.2%	2.0%	0.0%	0.0%	0.0%	0.0%	1.8%	0.0%
Juvenile Truancy: # Resolved	296	336	189	109	298	203	270	288
Approve of Petition	0.3%	13.4%	48.7%	72.5%	0.7%	9.9%	45.6%	37.2%
Dismissal	99.7%	86.6%	51.3%	24.8%	99.3%	90.2%	54.4%	62.9%
Others	0.0%	0.0%	0.0%	2.8%	0.0%	0.0%	0.0%	0.0%
Juvenile Offender: # Resolved	491	441	465	413	429	480	456	418
Resolved by Trial (Fact Finding)	6.1%	7.5%	3.9%	7.8%	7.2%	5.4%	6.6%	4.1%
Resolved by Guilty Plea	35.2%	39.5%	41.3%	34.1%	30.8%	33.3%	32.5%	35.4%
Dismissal	41.6%	32.4%	35.5%	43.6%	37.8%	46.5%	44.5%	41.6%
Deferred Disposition (DDSP)	14.3%	16.1%	16.8%	11.1%	19.8%	11.7%	12.9%	15.3%
Others (including Deferred Prosecution)	0.0%	4.5%	2.6%	3.4%	4.4%	3.1%	3.5%	3.6%
Criminal RALJ: # Resolved	46	54	41	48	41	32	45	55
RALJ Decision	58.7%	63.0%	73.2%	72.9%	56.1%	78.1%	71.1%	69.1%
Dismissal	39.1%	33.3%	24.4%	25.0%	36.6%	21.9%	26.7%	29.1%
Others	2.2%	3.7%	2.4%	2.1%	7.3%	0.0%	2.2%	1.8%
Civil RALJ: # Resolved	13	6	15	11	14	17	14	18
RALJ Decision	61.5%	50.0%	40.0%	63.6%	71.4%	41.2%	35.7%	27.8%
Dismissal	38.5%	50.0%	46.7%	27.3%	21.4%	58.8%	50.0%	55.6%
Others	0.0%	0.0%	13.3%	9.1%	7.2%	0.0%	14.3%	16.7%

King County Superior Court

* Reflecting all documents received by 07/15/2015.





* Note: "General Civil" is specifically defined in this report. The category of "General Civil" does <u>not</u> include the following case types: domestic, probate, guardianship, adoption, paternity, mental illness, juvenile cases (dependency, at-risk youth, child-in-need of service), civil RALJ, and tax filings that don't require judicial resources ("matters filed with clerk"). Please check the Appendix for the cause codes in the "General Civil" category.

Table 3. Age of Resolved Cases King County Superior Court

			Ag	ge of Cases a	at Resolution	1		
Reporting Category	Q3/13	Q4/13	Q1/14	Q2/14	Q3/14	Q4/14	Q1/15	Q2/15*
Criminal (excl. RALJ)								
Age (days)								
50% Cases Resolved by Day	116	117	118	117	117	118	124	105
90% Cases Resolved by Day	371	359	378	360	345	342	366	343
Comparison with Court Standard of								
90% in 4 months	52%	51%	51%	51%	51%	51%	49%	56%
98% in 6 months	69%	69%	69%	67%	71%	70%	67%	72%
100% in 9 months	84%	84%	83%	83%	84%	86%	82%	86%
General Civil ⁽¹⁾								
Age (days)								
50% Cases Resolved by Day	29	38	42	36	31	35	30	36
90% Cases Resolved by Day	496	484	520	468	435	437	425	413
Comparison with Court Standard of			020	100	100	107	.20	
90% in 12 months	83%	83%	81%	84%	85%	84%	84%	85%
98% in 18 months	93%	93%	91%	94%	95%	94%	96%	94%
100% in 24 months	97%	97%	96%	98%	98%	99%	99%	99%
Domestic		~ · · ·				~ ~ · -		/
Age (days)								
Age (days) 50% Cases Resolved by Day	150	155	175	181	148	164	171	175
90% Cases Resolved by Day	371	379	373	376	363	364	357	365
Comparison with Court Standard of	571	517	575	570	505	504	557	50.
90% in 8 months	67%	66%	62%	64%	68%	67%	66%	60%
98% in 10 months	84%	00 <i>%</i> 75%	73%	75%	76%	78%	76%	72%
100% in 14 months	94%	94%	94%	93%	94%	94%	95%	95%
	7470	2470	7470	7570	9470	7470	7570)5/
Probate								
Age (days)	0	0	0	0	0	0	0	
50% Cases Resolved by Day	0 7	0	0	0	0	0	0	(
90% Cases Resolved by Day	/	6	5	21	15	17	7	13
Comparison with Court Standard of	0.9.07	99%	99%	98%	97%	99%	99%	98%
90% in 8 months 98% in 18 months	98% 100%	99% 100%	99% 100%	98% 99%	97% 100%	99% 100%	99% 100%	98% 100%
100% in 36 months	100%	100%	100%	99% 100%	100%	100%	100%	100%
	10070	100 %	100 //	100 %	100 //	100 //	100 %	100 /0
Guardianship								
Age (days)	(2)	(2)		50	(7	60		
50% Cases Resolved by Day	63	63	66	59	67	68	65	65
90% Cases Resolved by Day	247	172	223	221	322	274	237	242
Comparison with Court Standard of 90% in 8 months	0.007	0107	0201	0107	900	000	90.07	89%
	90% 97%	91% 100%	93% 100%	91% 97%	89% 97%	88% 98%	89% 97%	89% 99%
98% in 18 months 100% in 36 months	97% 98%	100%	100%	97% 99%	97% 100%	98% 99%	97% 99%	99% 100%
	98%	100%	100%	9970	100%	99%	99%	100%
Adoption								
Age (days)		10			10		-	-
50% Cases Resolved by Day	65	49	45	88	40	56	79	70
90% Cases Resolved by Day	591	215	185	593	943	230	504	414
Comparison with Court Standard of	7.1.07	0.2 %	0.00	740	0.6.07	000	010	0.10
90% in 8 months	74%	92%	92%	74%	86%	90%	81%	84%
98% in 10 months 100% in 14 months	75% 78%	95% 05%	92%	77% 81%	89%	90% 06%	84%	87%
100% in 14 months	78%	95%	95%	81%	89%	96%	88%	91%
Paternity								
Age (days)						=		
50% Cases Resolved by Day	165	181	190	154	155	145	141	139
90% Cases Resolved by Day	271	300	273	288	292	286	309	303
Comparison with Court Standard of								
90% in 8 months	63%	74%	76%	84%	83%	82%	78%	76%
98% in 10 months	76%	91%	95%	93%	94%	93% 98%	87% 96%	89% 96%
100% in 14 months	98%	97%	98%	96%	97%			

Table 3 (cont.) Age of Resolved Cases

King County Superior Court

	Age of Cases at Resolution										
Reporting Category	Q3/13	Q4/13	Q1/14	Q2/14	Q3/14	Q4/14	Q1/15	Q2/15*			
Mental Illness**											
Age (days)											
50% Cases Resolved by Day	4	4	3	3	2	3	3	4			
90% Cases Resolved by Day	333	287	10	13	10	10	12	14			
Juvenile Dependency (DEP)											
Age (days)											
50% Cases Resolved by Day	91	101	133	104	115	121	111	121			
90% Cases Resolved by Day	235	239	448	252	402	253	312	250			
Comparison with Court Standard of											
90% in 8 months	91%	90%	84%	89%	79%	89%	85%	90%			
98% in 10 months	91%	92%	87%	93%	82%	92%	91%	95%			
100% in 14 months	94%	94%	89%	98%	91%	97%	98%	99%			
Juvenile Termination (TER)											
Age (days)											
50% Cases Resolved by Day	81	151	173	138	152	131	138	182			
90% Cases Resolved by Day	188	541	427	292	346	321	263	282			
Comparison with Court Standard of		-			60.00						
90% in 8 months	94%	76%	71%	85%	68%	81%	83%	80%			
98% in 10 months	96%	86%	77%	93%	83%	89%	94% 99%	94% 96%			
100% in 14 months	96%	97%	88%	100%	95%	100%	99%	96%			
Juv ARY/CHINS/OTHER											
Age (days)			10								
50% Cases Resolved by Day	39	44	48	24	35	34	80	37			
90% Cases Resolved by Day	235	112	1058	109	235	184	622	139			
Comparison with Court Standard of 90% in 8 months	91%	94%	83%	95%	93%	95%	87%	94%			
98% in 10 months	91% 91%	94 <i>%</i> 94%	85% 86%	93% 99%	100%	93% 99%	87 <i>%</i> 89%	94 <i>%</i> 96%			
100% in 14 months	96%	94 <i>n</i> 98%	86%	100%	100%	100%	89%	90 % 98%			
Juvenile Truancy**	2010	2010	6670	100 //	100%	100%	0770	2010			
Age (days) 50% Cases Resolved by Day	25	67	39	30	36	108	128	133			
90% Cases Resolved by Day	100	177	150	94	148	214	750	357			
	100	177	150	74	140	214	750	551			
Juvenile Offender											
Age (days) 50% Cases Resolved by Day	78	77	71	78	66	84	98	89			
90% Cases Resolved by Day	223	217	195	250	236	84 241	98 267	89 257			
Comparison with Court Standard of	223	217	195	250	230	241	207	237			
90% in 4 months	69%	71%	76%	67%	72%	63%	61%	66%			
98% in 6 months	84%	83%	88%	78%	84%	80%	78%	83%			
100% in 9 months	93%	94%	95%	91%	91%	93%	91%	91%			
Criminal RALJ											
Age (days)											
50% Cases Resolved by Day	275	286	264	282	228	258	296	251			
90% Cases Resolved by Day	447	467	371	482	353	407	725	456			
Civil RALJ				-							
Age (days)											
50% Cases Resolved by Day	165	176	157	175	186	164	180	167			
90% Cases Resolved by Day	400	199	246	329	299	352	272	216			
2070 Cases Resolved by Day	+00	177	270	349	<i>499</i>	222	212	210			

* Reflecting all documents received by 07/15/2015. ** No standard yet.

Reporting Category	Q3/13	Q4/13	Q1/14	Q2/14	Q3/14	Q4/14	Q1/15	Q2/15*
Total (incl. RALJ)								
Previous Pending (+)	19064	18930	18749	18514	19112	18951	18811	18603
New Filing (+)	13092	12510	12743	13787	12997	12667	13257	13323
Resolved (-)	13836	13052	13126	13573	13855	13195	13228	13551
End Pending	18930	18794	18514	19112	18951	18811	18630	18623
Resolution Rate**	1.057	1.043	1.023	0.982	1.066	1.042	0.998	1.017
Criminal (excl. RALJ)								
Previous Pending (+)	2828	2752	2865	2883	2966	2923	2866	2908
New Filing (+)	1460	1599	1587	1590	1465	1567	1682	1711
Resolved (-)	1524	1364	1475	1440	1540	1535	1507	1731
End Pending	2752	2865	2883	2966	2923	2866	2908	2882
Resolution Rate**	1.044	0.853	0.929	0.881	1.051	0.980	0.896	1.012
General Civil								
Previous Pending (+)	7914	8003	8003	7518	7542	7336	7079	7215
New Filing (+)	5701	4974	5122	5704	5527	5020	5213	5308
Resolved (-)	6054	5478 7844	5751	6055 7542	6111	5650 7070	5718	5639
End Pending Resolution Rate**	8005 1.062	7844 1.101	7518 1.123	7542 1.062	7336 1.106	7079 1.125	7215 1.097	7036 1.062
	1.002	1.101	1.123	1.002	1.100	1.123	1.09/	1.002
Asbestos Cases (civil) ⁽¹⁾	80	81	92	77	70	71	69	57
Previous Pending (+) New Filing (+)	80 10	14	92	7	70 14	9	09 9	6
Resolved (-)	9	4	26	13	14	14	25	8
End Pending	81	92	20 77	70	71	69	57	54
Resolution Rate**	0.900	0.286	2.889	1.857	1.000	1.556	2.778	1.333
Domestic								
Previous Pending (+)	4580	4650	4486	4499	4609	4802	4579	4520
New Filing (+)	2103	1803	1903	2110	2124	1773	1904	1964
Resolved (-)	2055	2023	1933	2022	1963	1994	1203	2031
End Pending	4650	4486	4499	4609	4802	4579	4520	4497
Resolution Rate**	0.977	1.122	1.016	0.958	0.924	1.125	1.006	1.034
Probate								
Previous Pending (+)	588	650	768	850	861	902	908	511
New Filing (+)	1352	1429	1501	1509	1474	1426	1652	1527
Resolved (-)	1319	1333	1441	1520	1454	1448	1575	1507
End Pending	650	768	850	861	<i>902</i>	908	511	562
Resolution Rate**	0.976	0.933	0.960	1.007	0.986	1.015	0.953	0.987
Guardianship								
Previous Pending (+)	302	310	303	334	320	316	301	274
New Filing (+) Resolved (-)	237 232	209 218	245 214	241 257	232 237	219 232	221 204	245 235
Resolved (-) End Pending	232 310	303	334	320	316	301	204 274	233 283
Resolution Rate**	0.979	1.043	0.873	1.066	1.022	1.059	0.923	283 0.959
Adoption	0.777	1.070	0.075	1.000	1.044	1.007	0.743	0.757
Previous Pending (+)	200	187	187	200	158	151	149	163
New Filing (+)	133	134	121	110	103	131	112	105
Resolved (-)	146	155	87	152	110	139	97	130
End Pending	187	166	200	158	151	149	163	154
Resolution Rate**	1.098	1.157	0.719	1.382	1.068	1.030	0.866	1.092
Paternity								
Previous Pending (+)	506	500	446	384	338	295	300	282
New Filing (+)	235	177	197	179	146	180	146	191
Resolved (-)	242	234	264	231	193	171	154	161
End Pending	500	446	384	338	295	300	282	316
Resolution Rate **	1.030	1.322	1.340	1.291	1.322	0.950	1.055	0.843

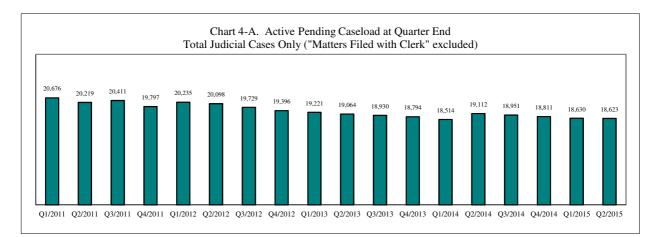
Table 4. Active Pending Caseload Statistics King County Superior Court

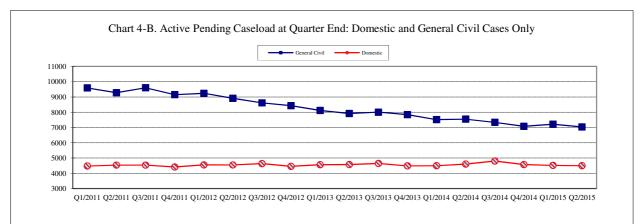
* Reflecting all documents received by 07/15/2015. ** A value of "Resolution Rate" less than one indicates the resolution pace is slower than the filing pace.

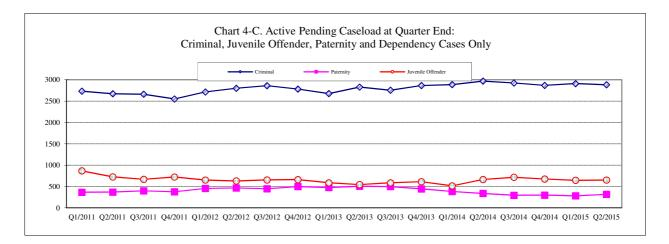
Table 4 (cont.) Active Pending Caseload Statistics King County Superior Court

Reporting Cate	gory	Q3/13	Q4/13	Q1/14	Q2/14	Q3/14	Q4/14	Q1/15	Q2/15*
Mental Illness									
Previous Pending	(+)	390	294	104	119	137	120	121	143
New Filing	(+)	1019	935	876	1014	996	965	962	1024
Resolved	(-)	1113	1125	859	996	1016	963	922	1005
End Pending		294	104	119	137	120	121	143	162
Resolution Rate**		1.092	1.203	0.981	0.982	1.020	0.998	0.958	0.981
Juvenile Dependency	(DEP)								
Previous Pending	(+)	321	201	386	420	528	398	414	325
New Filing	(+)	215	235	244	302	181	213	171	222
Resolved	(-)	201	203	240	224	310	202	196	208
End Pending		344	386	420	528	398	414	325	333
Resolution Rate**		0.934	0.864	0.984	0.742	1.713	0.948	1.146	0.937
Juvenile Termination	n (TER)								
Previous Pending	(+)	100	105	121	119	132	161	225	175
New Filing	(+)	58	48	58	60	86	121	43	47
Resolved	(-)	51	29	68	48	59	53	74	50
End Pending		105	121	119	132	161	225	175	169
Resolution Rate**		0.879	0.604	1.172	0.800	0.686	0.438	1.721	1.064
Juv ARY/CHINS/OT	THERS								
Previous Pending	(+)	75	86	94	105	111	114	119	91
New Filing	(+)	51	58	76	68	67	69	48	61
Resolved	(-)	45	50	68	61	66	66	56	66
End Pending		86	94	105	111	114	119	91	89
Resolution Rate**		0.880	0.862	0.895	0.897	0.985	0.957	1.167	1.082
Juvenile Truancy									
Previous Pending	(+)	467	210	326	315	508	477	821	1153
New Filing	(+)	10	331	390	348	27	468	573	388
Resolved	(-)	296	336	189	109	298	203	270	288
End Pending		210	326	315	508	477	821	1153	1271
Resolution Rate**		29.600	1.015	0.485	0.313	11.037	0.434	1.471	0.742
Juvenile Offender	<i>(</i>)	516	507	(10	510	(())		(77	
Previous Pending	(+)	546	587	612	518 494	668	716	677	646
New Filing	(+)	449 491	497 441	363 465	494 413	500 429	441	473 456	443
Resolved End Pending	(-)	587	612	403 518	413 668	429 716	480 677	430 646	418 651
Resolution Rate**		1.094	0.887	1.281	0.836	0.858	1.088	0.964	0.944
Criminal RALJ		11071	0.007	11201	01000	0.000	1000	0.501	
Previous Pending	(+)	147	147	143	146	133	138	155	140
New Filing	(+)	44	48	43	33	46	48	34	51
Resolved	(-)	46	40 54	41	48	40	32	45	55
End Pending		147	143	146	133	138	155	140	138
Resolution Rate**		1.045	1.125	0.953	1.455	0.891	0.667	1.324	1.078
Civil RALJ									
Previous Pending	(+)	22	24	38	29	34	30	28	27
New Filing	(+)	15	20	8	16	9	14	14	16
Resolved	(-)	13	6	15	11	14	17	14	18
End Pending	. /	24	38	29	34	30	28	27	26
Resolution Rate**		0.867	0.300	1.875	0.688	1.556	1.214	1.000	1.125

* Reflecting all documents received by 07/15/2015. ** A value of "Resolution Rate" less than one indicates the resolution pace is slower than the filing pace.







* Note: "General Civil" is specifically defined in this report. The category of "General Civil" does **not** include the following case types: domestic, probate, guardianship, adoption, paternity, mental illness, juvenile cases (dependency, at-risk youth, child-in-need of service), civil RALJ, and tax filings that don't require judicial resources ("matters filed with clerk"). Please check the Appendix for the cause codes in the "General Civil" category.

King County Superior Court

Table 5. Age of Pending Cases

King County Superior Cour

			Age of P	ending Ca	ses and # o	f Cases in I	Each Age l	Interval	
Reporting	g Category	Q3/13	Q4/13	Q1/14	Q2/14	Q3/14	Q4/14	Q1/15	Q2/15*
Criminal (excl. RA	ALJ): # of Cases	2752	2865	2883	2966	2923	2866	2908	2882
Age (days)									
Median (50 perce	entile)	117	111	110	106	120	119	96	97
95 percentile		745	771	750	754	785	794	525	549
# of Cases in Age Inter	val								
0 - 60 days	(0 - 2 months)	861	867	966	896	854	835	1072	993
61 - 120 days	(3 - 4 months)	568	650	581	743	616	612	627	689
121 - 180 days	(5 - 6 months)	373	366	378	380	435	383	362	379
181 - 270 days	(7 - 9 months)	346	333	328	326	377	337	308	321
> 270 days	(>9 months)	604	649	630	621	641	699	539	500
General Civil:	# of Cases	8005	7844	7518	7542	7336	7079	7215	7036
Age (days)									
Median (50 perce	entile)	165	174	172	144	153	157	160	133
95 percentile	_	634	658	594	566	577	577	547	518
# of Cases in Age Inter			2010	2 22					
0 - 120 days	(0 - 4 months)	3230	3018	2984	3380	3142	2889	2959	3299
•	(5 - 8 months)	1829	1796	1965	1586	1793	1784	1793	1534
<i>.</i>	(9 - 12 months)	1151	1250	1239	1176	1035	1209	1299	1115
<i>.</i>	(13 - 18 months)	1138	1083	1089	941	923	760	789	775
•	(19 - 24 months)	357 300	378	305	290	258	237	231	183
> 720 days	(> 24 months)	300 81	319 92	206	169 70	185 71	200 69	144 57	130 54
Asbestos Cases (ci	vil) (1) : # of Cases	81	92	11	70	71	69	57	54
Age (days)						254			
Median (50 perce	entile)	264	296	351	372	371	374	253	329
95 percentile		2441	2533	778	851	897	916	1002	1093
# of Cases in Age Inter		17	10	10	12	13	10	13	9
0 - 120 days 121 - 240 days	(0 - 4 months) (5 - 8 months)	21	18 13	10	12	15	10 14	15	9
•	(9 - 12 months)	21 9	23	13	10	9	9	11	16
•	(13 - 18 months)	13	23 14	25	22	14	14	10	9
<i>.</i>	(19 - 24 months)	5	8	23 7	8	14	14	5	4
> 720 days	(> 24 months)	16	16	6	7	7	7	8	7
Domestic:	# of Cases	4650	4486	4499	4609	4802	4579	4520	4497
Age (days)	# 01 Cases	4050	-1100		4009	4002	-277	4520	1,71
Median (50 perce	entile)	112	127	130	109	112	129	126	117
95 percentile	intite)	517	527	557	548	548	593	538	559
# of Cases in Age Inter	val	517	521	557	510	510	575	550	557
0 - 120 days	(0 - 4 months)	2443	2181	2182	2486	2555	2168	2229	2322
121 - 240 days	(5 - 8 months)	1207	1214	1241	1065	1221	1388	1206	1113
	(9 - 12 months)	568	644	595	601	533	561	661	643
•	(13 - 18 months)	215	229	248	223	246	197	200	186
> 540 days	(>18 months)	217	218	233	234	247	265	224	233
Probate:	# of Cases	650	768	850	861	905	908	511	562
Age (days)									
Median (50 perce	entile)	415	382	418	494	538	630	680	272
95 percentile	,	2021	2063	2085	2164	2241	2333	869	847
# of Cases in Age Inter	val								
0 - 120 days	(0 - 4 months)	142	192	173	153	140	116	172	165
	(5 - 8 months)	84	93	134	95	115	83	89	99
•	(9 - 12 months)	74	83	82	104	66	82	72	77
361 - 540 days	(13 - 18 months)	81	89	112	113	134	120	69	83
> 540 days	(>18 months)	269	311	349	396	450	497	109	138

Reflecting all documents received by 07/15/2015.

Table 5 (cont.). Age of Pending Cases

King County Superior Court

	Age of Pending Cases and # of Cases in Each Age Interval									
Reporting Category	Q3/13	Q4/13	Q1/14	Q2/14	Q3/14	Q4/14	Q1/15	Q2/15*		
Guardianship: # of Cases	310	303	334	320	316	301	274	283		
Age (days)										
Median (50 percentile)	76	103	83	91	100	86	64	71		
95 percentile # of Cases in Age Interval	489	575	580	657	744	798	544	520		
0 - 120 days (0 - 4 months)	190	166	198	181	172	166	175	196		
120 days (0 4 months) 121 - 240 days (5 - 8 months)	50	52	43	45	44	37	42	35		
241 - 360 days (9 - 12 months)	37	35	30	25	32	28	24	17		
361 - 540 days (13 - 18 months)	21	31	43	37	31	21	18	21		
> 540 days (> 18 months)	12	19	20	32	37	49	15	14		
Adoption: # of Cases	187	166	200	158	151	149	163	154		
Age (days)	107		4.50			1.00		101		
Median (50 percentile) 95 percentile	137	155	159	120	127	120	110	106		
# of Cases in Age Interval	1383	1629	1526	1562	832	924	848	939		
0 - 120 days (0 - 4 months)	89	72	86	81	71	75	86	83		
121 - 240 days (5 - 8 months)	36	23	38	25	35	25	31	27		
241 - 360 days (9 - 12 months)	14	20	14	19	14	19	14	15		
361 - 540 days (13 - 18 months)	19	19	24	9	14	13	16	16		
> 540 days (> 18 months)	29	32	38	24	17	17	16	13		
Paternity: # of Cases	500	446	384	338	295	300	282	316		
Age (days)	107	110	01	06	100	06	105	0.4		
Median (50 percentile) 95 percentile	106 305	119 279	91 320	96 327	100 334	86 320	105 285	84 301		
# of Cases in Age Interval	303	219	520	321	554	320	265	501		
0 - 120 days (0 - 4 months)	309	230	237	210	173	183	171	211		
121 - 240 days (5 - 8 months)	147	179	112	92	88	77	85	76		
241 - 360 days (9 - 12 months)	30	24	22	23	23	28	17	25		
361 - 540 days (13 - 18 months)	12	11	9	10	5	7	7	4		
> 540 days (> 18 months)	2	2	4	3	6	5	2	0		
Mental Illness: # of Cases	294	104	119	137	120	121	143	162		
Age (days)	250	107	70	50	112	150	22	01		
Median (50 percentile) 95 percentile	259 1877	197 2196	70 546	50 629	113 725	150 813	33 805	21 896		
# of Cases in Age Interval	1077	2170	540	02)	125	015	005	0,0		
0 - 120 days (0 - 4 months)	94	47	66	79	61	59	92	109		
121 - 240 days (5 - 8 months)	37	12	10	13	11	9	9	16		
> 240 days (>8 months)	163	45	43	38	48	53	42	37		
Juv Dependency (DEP): # of Cases	344	386	420	528	398	414	325	333		
Age (days)										
Median (50 percentile)	77	90	83	83	117	106	99	76		
95 percentile # of Cases in Age Interval	538	483	509	515	672	762	386	432		
0 - 60 days (0 - 2 months)	144	146	173	201	112	132	119	125		
61 - 120 days ($3 - 4 months$)	72	94	83	136	93	89	78	98		
121 - 180 days (5 - 6 months)	60	58	57	55	76	37	53	32		
181 - 270 days (7 - 9 months)	23	33	39	50	50	60	25	28		
> 270 days (>9 months)	44	54	65	83	66	95	50	50		
Juv Termination (TER): # of Cases	105	121	119	132	161	225	175	169		
Age (days)										
Median (50 percentile)	88	131	105	109	90 872	90	132	189		
95 percentile # of Cases in Age Interval	615	702	792	780	872	757	404	460		
0 - 60 days (0 - 2 months)	37	31	37	46	50	75	20	40		
61 - 120 days ($3 - 4 months$)	21	26	26	21	47	64	48	11		
121 - 180 days (5 - 6 months)	11	26	14	20	20	31	53	26		
181 - 270 days (7 - 9 months)	12	11	19	12	16	23	31	49		
> 270 days (>9 months)	21	25	19	29	25	31	23	43		

 \ast Reflecting all documents received by 07/15/2015.

Table 5 (cont.). Age of Pending Cases

King County Superior Court

	Age of Pending Cases and # of Cases in Each Age Interval								
Reporting Category	Q3/13	Q4/13	Q1/14	Q2/14	Q3/14	Q4/14	Q1/15	Q2/15*	
Juv. ARY/CHINS/OTHER: # of	86	94	105	111	114	119	91	89	
Cases									
Age (days)									
Median (50 percentile)	413	376	162	222	238	248	170	261	
95 percentile	2717	2809	2850	2941	3033	3125	3264	3355	
# of Cases in Age Interval									
$0 - 60 \text{ days} \qquad (0 - 2 \text{ months})$	19	26	29	32	35	24	28	22	
61 - 120 days (3 - 4 months)	12	9	15	8	10	20	7	8	
121 - 180 days (5 - 6 months)	1	4	11	12	8	9	11	4	
181 - 270 days (7 - 9 months)	4	3	5	11	8	8	6	12	
> 270 days (> 9 months)	50	52	45	48	53	58	39	43	
Juvenile Truancy: # of Cases	210	326	315	508	477	821	1153	1271	
Age (days)									
Median (50 percentile)	494	167	154	75	159	76	93	134	
95 percentile	971	948	1041	837	940	995	1064	1148	
# of Cases in Age Interval 0 - 60 days (0 - 2 months)	11	139	105	190	25	321	447	179	
61 - 120 days (0 - 2 months) (3 - 4 months)	6	21	41	190	23 83	149	447 255	392	
121 - 180 days (5 - 6 months)	28	3	17	24	176	149	233	266	
181 - 270 days (7 - 9 months)	32	20	4	32	24	168	13	200 256	
> 270 days (> 9 months)	133	143	148	150	169	182	222	178	
Juvenile Offender: # of Cases	587	612	518	668	716	677	646	651	
	507	012	510	000	/10	0//	040	0.51	
Age (days) Median (50 percentile)	81	74	97	75	92	90	76	90	
95 percentile	545	517	581	620	545	627	418	439	
# of Cases in Age Interval	545	517	501	020	545	027	410	-3 <i>7</i>	
0 - 60 days (0 - 2 months)	231	267	180	281	232	253	268	239	
61 - 120 days (3 - 4 months)	151	133	121	167	201	139	169	163	
121 - 180 days (5 - 6 months)	67	79	63	70	103	90	73	87	
181 - 270 days (7 - 9 months)	47	45	59	46	75	85	51	75	
> 270 days (>9 months)	91	88	95	104	105	110	85	87	
Criminal RALJ: # of Cases	147	143	146	133	138	155	140	138	
Age (days)									
Median (50 percentile)	144	141	147	169	154	146	158	133	
95 percentile	384	391	400	410	499	591	451	506	
# of Cases in Age Interval									
$0 - 60 \text{ days} \qquad (0 - 2 \text{ months})$	34	34	31	23	31	33	31	35	
61 - 120 days (3 - 4 months)	24	24	33	22	24	28	20	28	
121 - 180 days (5 - 6 months)	30	28	23	29	20	30	29	17	
181 - 270 days (7 - 9 months)	28	32	31	32	29	28	31	30	
> 270 days (>9 months)	31	25	28	27	34	36	29	28	
Civil RALJ: # of Cases	24	38	29	34	30	28	27	26	
Age (days)									
Median (50 percentile)	58	84	111	114	117	103	105	101	
95 percentile	231	323	334	335	427	388	279	301	
# of Cases in Age Interval	10	10	7	10		7	~	0	
0 - 60 days (0 - 2 months)	12	12	7	12	4	7	7	8	
61 - 120 days (3 - 4 months)	5 5	14 8	10 7	9 3	11 8	9	8	9 5	
121 - 180 days (5 - 6 months) 181 - 270 days (7 - 9 months)	5	8 2	2	3 8	8 3	5 5	8 2	5	
	1	2	23	8 2	3 4	5	2	1 3	
> 270 days (>9 months)	1	L	3	L	4	L	2	3	

 \ast Reflecting all documents received by 07/15/2015.

Table 6. Seattle vs. Regional Justice Center (KNT): Filing, Resolution, Pending Caseload (%)

	Q2	/14	Q3	/14	Q4	/14	Q1	/15	Q2	/15
	SEA	KNT								
Filings Total	64%	36%	65%	35%	63%	37%	64%	36%	63%	37%
(excl. filings with clerk)										
Criminal (excl. RALJ)	51%	49%	55%	45%	52%	48%	52%	48%	56%	44%
General Civil (excl. RALJ)	57%	43%	56%	44%	55%	45%	57%	43%	55%	45%
Domestic	63%	37%	62%	38%	60%	40%	58%	42%	59%	41%
Probate	77%	23%	78%	22%	77%	23%	78%	22%	75%	25%
Guardianship	64%	36%	57%	43%	62%	38%	66%	34%	58%	42%
Adoption	81%	19%	69%	31%	76%	24%	78%	22%	70%	30%
Paternity	46%	54%	41%	59%	53%	47%	61%	39%	50%	50%
Mental Illness	100%		100%		100%		100%		100%	
Juv. Dependency (DEP)	47%	53%	49%	51%	46%	54%	41%	59%	44%	56%
Juv. Termination (TER)	68%	32%	55%	45%	67%	33%	63%	37%	64%	36%
Juvenile ARY/CHINS/Other	60%	40%	45%	55%	42%	58%	31%	69%	43%	57%
Juvenile Truancy	56%	44%	85%	15%	53%	47%	46%	54%	51%	49%
Juvenile Offender	100%		100%		100%		100%		100%	
Criminal RALJ	94%	6%	96%	4%	92%	8%	97%	3%	86%	14%
Civil RALJ	88%	12%	100%		79%	21%	86%	14%	94%	6%
Resolution Total	64%	36%	63%	37%	64%	36%	64%	36%	62%	38%
(excl. filings with clerk)										
Criminal (excl. RALJ)	55%	45%	53%	47%	56%	44%	51%	49%	46%	54%
General Civil (excl. RALJ)	56%	44%	55%	45%	56%	44%	57%	43%	56%	44%
Domestic	62%	38%	65%	35%	61%	39%	63%	37%	59%	41%
Probate	77%	23%	78%	22%	77%	23%	78%	22%	75%	25%
Guardianship	61%	39%	65%	35%	59%	41%	60%	40%	62%	38%
Adoption	77%	23%	81%	19%	76%	24%	73%	27%	73%	27%
Paternity	46%	54%	47%	53%	40%	60%	48%	52%	50%	50%
Mental Illness	100%		100%		100%		100%		100%	
Juv. Dependency (DEP)	32%	68%	45%	55%	41%	59%	55%	45%	45%	55%
Juv. Termination (TER)	54%	46%	59%	41%	64%	36%	66%	34%	68%	32%
Juvenile ARY/CHINS/Other	51%	49%	44%	56%	58%	42%	39%	61%	38%	62%
Juvenile Truancy	42%	58%	32%	68%	47%	53%	63%	37%	47%	53%
Juvenile Offender	100%		100%		100%		100%		100%	
Criminal RALJ	94%	6%	88%	12%	94%	6%	89%	11%	93%	7%
Civil RALJ	91%	9%	100%		88%	12%	86%	14%	89%	11%
Pending Total	65%	35%	65%	35%	65%	35%	63%	37%	63%	37%
(excl. filings with clerk)										
Criminal (excl. RALJ)	50%	50%	50%	50%	49%	51%	51%	49%	55%	45%
General Civil (excl. RALJ)	67%	33%	68%	32%	68%	32%	67%	33%	66%	34%
Domestic	63%	37%	62%	38%	62%	32%	59%	41%	59%	41%
Probate	82%	18%	83%	17%	82%	18%	80%	20%	80%	20%
Guardianship	65%	35%	59%	41%	62%	38%	64%	36%	59%	41%
Adoption	84%	16%	76%	24%	74%	26%	76%	24%	72%	28%
Paternity	54%	46%	52%	48%	59%	41%	65%	35%	60%	40%
Mental Illness	100%		100%		100%		100%		100%	
Juv. Dependency (DEP)	46%	54%	48%	52%	50%	50%	43%	57%	43%	57%
Juv. Termination (TER)	65%	35%	63%	37%	65%	35%	63%	37%	62%	38%
Juvenile ARY/CHINS/Other	73%	27%	73%	27%	64%	36%	60%	40%	64%	36%
Juvenile Truancy	59%	41%	65%	35%	59%	41%	51%	49%	52%	48%
Juvenile Offender	100%		100%		100%		100%		100%	
Criminal RALJ	90%	10%	93%	7%	92%	8%	94%	6%	91%	9%
Civil RALJ	94%	6%	93%	7%	89%	11%	89%	11%	89%	11%

King County Superior Court

Reflecting all documents received by 07/15/2015.

Category	Q4/12	Q1/13	Q2/13	Q3/13	Q4/13	Q1/14	Q2/14	Q3/14	Q4/14	Q1/15	Q2/15*
Grand Total	864	814	1182	1391	2546	1450	1610	1510	1510	797	1676
Judge FTE Equivalent ⁽³⁾	1.9	1.8	2.6	3.1	5.7	3.2	3.6	3.4	3.4	1.8	3.7
By Work Type											
Pro Tem Judge							412	332	459	70	97
Pro Tem Commissioner							1028	1178	1051	709	1567
Unspecified							170	0	0	17	13
By Location											
КССН							532	655	916	317	454
MRJC							505	377	273	193	273
Juvenile							282	283	276	237	763
ITA							158	195	46	33	174
Other							133	0	0	17	13
By Calendar Type											
Criminal							128	75	262	13	51
Civil							74	32	22	0	0
Ex Parte							536	333	170	102	219
Family Law/Domestic							309	506	715	396	453
Dependency							217	119	133	183	225
Juvenile Offender							103	144	119	47	45
BECCA							30	20	13	7	492
ITA							158	195	46	33	174
Juvenile Drug Court							9	0	0	0	0
Family Treatment Court							6	0	0	0	0
Plea Calendar							42	71	8	0	0
Status/Non-Compliance							0	6	13	0	4
Other or Unspecified							0	10	13	17	13
By Reason											
Vacation Backfill							565	572	674	396	977
Medical Backfill							112	208	292	147	156
Duty Time							210	249	219	211	244
Conference Coverage							259	229	4	0	257
Congestion							168	80	259	8	30
Vacancy Coverage							263	109	0	0	0
Other							34	64	63	35	13

Table 7. Quarterly Utilization of Pro Tem Judges/Commissioners⁽¹⁾

(1) This table is based on the time sheet for compensation

(2) Judge FTE Equivalent = # of hours / [7.5 hours/day * 20 days/month * 3 months] = # of hours/450.

• Data are incomplete at reporting time and will be updated in next quarterly report.

The statistics on Pro Tem judge/commissioner use provide information on the external help the court has obtained in order to handle the workload. The data are collected on the time sheet for compensation (therefore it does not include unpaid volunteering or visiting judges/commissioners). The database on Pro Tem judges/commissioners is managed by the Administrative Services Department (ASD) of King County Superior Court. The Pro Tem total hours presented in this section are provided quarterly by ASD.

	4TH Q1	R, 2013	1ST Q	FR, 2014	2ND Q	FR, 2014	3RD QT	R, 2014	4T QT	R, 2014	1ST Q	TR, 2015	2ND Q	TR, 2015
SEATTLE	HRGS	ORDS	HRGS	ORDS	HRGS	ORDS	HRGS	ORDS	HRGS	ORDS	HRGS	ORDS	HRGS	ORDS
FAM.LAW	458	2043	409	1984	463	2076	490	2127	490	2248	381	1881	383	1814
DAILY AVG.	8	33	7	33	8	34	8	35	8	37	6	31	6	30
PATERNITY	49	1207	97	1437	78	1309	61	1133	53	1270	47	1112	49	1035
DAILY AVG.	1	20	2	24	1	21	1	19	1	21	1	18	1	17
DOM. VIOL.	211	439	252	512	229	476	267	563	234	484	228	545	239	576
DAILY AVG.	3	7	4	8	4	8	4	9	4	8	4	9	4	9
			1		1		1		1		1		1	
	4TH Q1	R, 2013	1ST Q	FR, 2014	2ND Q	FR, 2014	3RD QT	R, 2014	4T QT	R, 2014	1ST Q	TR, 2015	2ND Q	TR, 2015
KENT	HRGS	HRGS	HRGS	ORDS	HRGS	ORDS	HRGS	ORDS	HRGS	ORDS	HRGS	ORDS	HRGS	ORDS
FAM.LAW	449	1733	382	1685	458	1629	473	1569	380	1637	285	1414	363	1433
DAILY AVG.	7	28	6	28	8	27	8	26	6	27	5	23	6	23
PATERNITY	62	1088	61	1196	51	1008	58	910	60	960	37	730	41	757
DAILY AVG.	1	18	1	20	1	17	1	15	1	16	1	12	1	12
DOM. VIOL.	363	532	332	501	444	567	496	620	432	562	439	666	478	704
DAILY AVG.	6	9	5	8	7	9	8	10	7	9	7	11	8	12
 	r		1		1		1		r				1	
	4TH Q1	FR, 2013	1ST Q	FR, 2014	2ND Q	FR, 2014	3RD QT	TR, 2014	4T QT	R, 2014	1ST Q	TR, 2015	2ND Q	TR, 2015
	HRGS	ORDS	HRGS	ORDS	HRGS	ORDS	HRGS	ORDS	HRGS	ORDS	HRGS	ORDS	HRGS	ORDS
GRAND														
TOTAL	1592	7042	1533	7315	1723	7065	1845	6922	1649	7161	1417	6348	1553	6319
OVERALL														
DAILY AVG.	26	115	25	120	28	116	30	113	27	117	23	104	25	104

The statistics on family law and Ex Parte activity are obtained directly from SCOMIS using the appropriate docket codes.

Table 9. Ex Parte Activity

SEATTLE	2ND QT	R, 2014	3RD QT	R, 2014	4TH QT	R, 2014	1ST QT	R, 2015	2ND QT	R, 2015
	HRGS	ORDS	HRGS	ORDS	HRGS	ORDS	HRGS	ORDS	HRGS	ORDS
ADOP/PAT	91	311	68	229	97	303	52	208	86	284
DOM. VIOL.	10	399	8	374	3	350	1	360	2	402
OTH. CIVIL	346	528	315	481	256	457	281	528	245	467
DOMESTIC	566	1994	544	1791	585	1869	495	1798	423	1805
PROB/GDN	1342	2332	1268	2171	1283	2208	1330	2328	1318	2233
SUBTOTAL	2355	5564	2203	5046	2224	5187	2159	5222	2074	5191
DAILY AVG.	39	91	36	83	36	85	35	86	34	85
SEATTLE VIA										
CLERK	2ND QT	R, 2014	3RD QT	R, 2014	4TH QT	R, 2014	1ST QT	R, 2015	2ND QT	R, 2015
(starting Jan 2009)		ORDS		ORDS		ORDS		ORDS		ORDS
ADOP/PAT		115		96		110		93		100
DOM. VIOL.		3		5		1		5		8
OTH. CIVIL		4852		4844		4418		4436		4208
DOMESTIC		1442		1429		1431		1412		1410
PROB/GDN		819		793		799		849		909
SUBTOTAL		7231		7167		6759		6795		6635
DAILY AVG.		119		117		111		111		109
SEATTLE	2ND QT	R, 2014	3RD QTR, 2014		4TH QT	R, 2014	1ST QT	R, 2015	2ND QT	R, 2015
MAIL-IN		ORDS		ORDS		ORDS		ORDS		ORDS
ADOP/PAT		3		3		0		0		2
DOM. VIOL.		0		1		1		0		0
OTH. CIVIL		100		117		186		95		158
DOMESTIC		30		29		32		43		36
PROB/GDN		92		66		58		77		66
SUBTOTAL		225		216		277		215		262
DAILY AVG.		4		4		5		4		4

Note: Ex Parte via Clerk started in January 2009.

Table 9 (cont). Ex Parte Activity

KENT	2ND QTR, 2014		3RD QTR, 2014		4TH QT	R, 2014	1ST QT	R, 2015	2ND QTR, 2015	
	HRGS	ORDS	HRGS	ORDS	HRGS	ORDS	HRGS	ORDS	HRGS	ORDS
ADOP/PAT	24	102	23	92	30	107	26	84	31	104
DOM. VIOL.	1	479	3	531	0	437	5	528	7	536
OTH. CIVIL	324	521	332	543	315	493	280	412	277	444
DOMESTIC	319	1282	313	1381	382	1392	321	1370	406	1550
PROB/GDN	486	900	373	759	397	737	413	791	460	852
SUBTOTAL	1154	3284	1044	3306	1124	3166	1045	3185	1181	3486
DAILY AVG.	19	54	17	54	18	52	17	52	19	57

KENT VIA CLERK	2ND QT	R, 2014	3RD QT	R, 2014	4TH QT	R, 2014	1ST QTR, 2015		2ND QT	2ND QTR, 2015	
(starting Jan 2009)		ORDS		ORDS		ORDS		ORDS		ORDS	
ADOP/PAT		46		39		40		25		58	
DOM. VIOL.		1		2		0		3		4	
OTH. CIVIL		2665		2861		2466		2556		2123	
DOMESTIC		491		525		567		474		498	
PROB/GDN		277		306		289		332		309	
SUBTOTAL		3480		3733		3362		3390		2992	
DAILY AVG.		57		61		55		56		49	
KENT	2ND QT	R, 2014	3RD QTR, 2014		4TH QT	R, 2014	1ST QT	R, 2015	2ND QT	R, 2015	
MAIL-IN		ORDS		ORDS		ORDS		ORDS		ORDS	
ADOP/PAT		2		1		1		1		0	
DOM. VIOL.		0		0		0		0		0	
OTH. CIVIL		34		46		37		34		54	
DOMESTIC		11		21		8		18		14	
PROB/GDN		19		31		29		28		43	
SUBTOTAL		66		99		75		81		111	
DAILY AVG.		1		2		1		1		2	

ALL SEATTLE	2ND QTR, 2014		3RD QTR, 2014		4TH QT	R, 2014	1ST QT	R, 2015	2ND QTR, 2015	
AND KENT	HRGS	ORDS	HRGS	ORDS	HRGS	ORDS	HRGS	ORDS	HRGS	ORDS
GRAND										
TOTAL	3509	19851	3247	19568	3348	18827	3204	18889	3255	18678
DAILY										
AVERAGE	57.5	325.4	53.2	320.8	54.9	308.6	52.5	309.7	53.4	306.2

Note: Ex Parte via Clerk started in January 2009.

Appendix Glossary and Definition

General Definition

Active Status

A case is active if it is not on suspense status (see Suspense Status).

Case

A case is defined as a filing with an assigned case number (or a case number plus a defendant connection code in pre-1990 criminal filings).

Completion

A case is completed when dispositive document is filed with the court following resolution.

Jury Trial

A hearing is reported as a jury trial if the jury is impaneled.

New Case

A new case is an original filing with new case number assigned.

Non-Jury Trial

A hearing is reported as a non-jury trial if an opening statement is made, waived, or reserved. A juvenile fact finding hearings is reported as a non-jury trial.

Pending Case

A case is defined as pending if it is unresolved and active (not in suspense).

Reactivated Case

A case returns to active status from suspense status during the reporting period.

Re-opened Cases

A case is re-opened if it has been previously completed but returns to the court for supplement or change of the original case resolution. A re-opened case does not have a new case number. Only resolved cases can be "re-opened". (Note: measurement not available as of July 1996. SCOMIS capacity may exist after conversion to DB2 in the future).

Resolution

A case is resolved if all issues in the complaint are fully adjudicated.

Suspended Case

A case is placed in suspense status from active status during the reporting period.

Suspense Status

A case is on suspense status if it is on warrant, appeal, stay, mediation, arbitration ("Deferred Prosecution" is not a suspense status, but is treated as a resolution).

Trial

A hearing set before a judge or jury in which all the issues in the case are meant to be resolved . A trial normally includes opening statements to the court or jury stating what the evidence will show, introduction of witnesses and exhibits for direct and cross examination, final arguments to the court or jury in which counsel argue both the evidence and the law, and judgment by the court or jury stating what the facts of the case are and what law applies to the facts. In a jury case, it also includes the selection of the jury. A trial can be held for one or more cases. A single trial may be held to adjudicate more than one case (as defined above).

Post-resolution Modifications

In this report, we also report the post-resolution modifications for case type 3 (domestic) and 5 (paternity). These numbers are based on the tracks (DMOD and DTBA) opened after the original resolution date (i.e., if the track beginning date is after the resolution date).

Section I. Filing Activity

Additional Filings with Clerk

Filings with clerk without assigning a SCOMIS case number. This reporting category consists of search warrants, wire taps, extradition, oaths and orders pertaining to Pro Tem judge/commissioners/Court

Reporters/Bailiffs, and other "non-case" filings as recorded under 12050 system.

Annual Filings

Total number of new case filings during the calendar year (January 1 to December 31).

Adoption Cases

This reporting category includes the following "cause-ofaction" codes within SCOMIS case type 5:

Relinquishment (REL) Termination of Parent/Child Relationship (TER)

- Adoption (ADP)
- Miscellaneous (MSC)

Name Change - Confidential (CHN) Initial Pre-Placement Report Filed with Clerk (PPR)

General Civil Cases

"General Civil" cases include all civil matters other than Domestic, Probate, Guardianship, Adoption, Paternity and appeals from courts of limited jurisdiction and "Matters Filed with Clerk". "Genera civil" cases include small claims as identified by the "Small Claim Track". This reporting category includes the following "cause-of-action" codes within SCOMIS case type 2:

Administrative Law Review (ALR) Change of Name - Non-Confidential (CHN) Collection (COL) Commercial (COM) Condemnation (CON) Domestic Violence Protection (DVP) Emancipation of Minor (EOM) Foreclosure (FOR) Civil Harassment (HAR) Injunction (INJ) Other Malpractice (MAL) Medical Malpractice (MED) Meretricious Relationship (MER) Malicious Harassment (MHA) Miscellaneous (MSC) Minor Settlement (MST) - as of 10/1/96, under Guardianship Petition of Civil Commitment- Sexual Predator (PCC) Property Fairness (PFA)

Personal Injury (PIN) Property Damage (PRP) Quiet Title (QTI) Small Claims (LCA/LCI on "Small Claim Track") Seizure of Property from the Commission of a Crime (SPC) Seizure of Property Resulting from a Crime (SPR) Tort Motor Vehicle (TMV) Tort Other (TTO) Unlawful Detainer (UND) Wrongful Death (WDE) Writ of Habeas Corpus (WHC) Miscellaneous Writ (WMW) Writ of Mandamus (WRM) Writ of Restitution (WRR) Writ of Review (WRV)

Civil RALJ Cases

Civil appeals from courts of limited jurisdiction (excluding small claims as identified by the "Small Claim Track"). Civil RALJ includes the following "cause-of-action" reporting categories:

Lower Court Appeal - Civil and "Not a Small Claim" Lower Court Appeal - Infraction and "Not a Small Claim"

Note: The Civil RALJ cases are determined based on both SCOMIS "cause-of-action" code (LCA and LCI) within SCOMIS case type 2 and the "Small Claim Track".

Criminal Cases (excl. RALJ)

Adult criminal cases, excluding appeals from courts of limited jurisdiction. This reporting category includes the following crime categories within SCOMIS case type 1:

Homicide Sex Crime Robbery Assault Theft/Burglary Motor Vehicle Theft Controlled Substance Other Felony Others (Misdemeanor, Non-charge Case)

Criminal RALJ Cases

Criminal appeals from courts of limited jurisdiction. This reporting category includes all SCOMIS case type 1 cases that have an appeal from lower court field of "Yes".

Domestic Cases

This reporting category includes the following "cause-ofaction" codes within SCOMIS case type 3: Annulment – Invalidity (INV)

Child Custody (CUS)

Child Custody (CUS) Dissolution With Children Of The Marriage (DIC) Dissolution With No Children Of The Marriage (DIN) Dissolution of Domestic Partnership – With Children (DPC) Dissolution of Domestic Partnership – With No Children (DPN) Foreign Judgment (FJU) Invalidity – Domestic Partnership (INP) Mandatory Wage Assignment (MWA) Miscellaneous (MSC) Modification (MOD) Modification – Support Only (MDS) Out-Of-State Child Custody (OSC) Parenting Plan / Child Support (PPS) Reciprocal, Respondent In-County (RIC) Reciprocal, Respondent Out-of-County (ROC) Legal Separation – Domestic Partnership (SPD)

Guardianship Cases

This reporting category includes the following "cause-ofaction" codes within SCOMIS case type 4: Guardianship/Estate (G/E) Guardianship (GND) Limited Guardianship (LGD) Minor Settlement (MST)

Juvenile ARY/CHINS Cases

Juvenile dependency cases, excluding truancy cases and DEP cause code. This reporting category includes following "cause-of-action" codes within SCOMIS case type 7: Alternative Residential Placement (ARP) At-Risk Youth (ARY) Child in Need of Service (CNS)

Juvenile Dependency Cases

This reporting category includes following "cause-of-action" codes within SCOMIS case type 7: Dependency (DEP) Termination (TER) Developmental Disbility (DDP) Guardianship Foster Children (GFC) Reinstatement of Parental Rights (RPR) Extension of Foster Care (EFC) Relative Visitation (RVS)

Juvenile Offender Cases

This reporting category includes the following crime categories in SCOMIS case type 8: Homicide Sex Crime Robbery Assault Theft/Burglary Motor Vehicle Theft Controlled Substance Other Felony Others (Misdemeanor, Non-charge Case)

Juvenile Truancy Cases

Mandatory truancy filings started on 10/01/1995. This reporting category includes the following "cause-of-action" code within SCOMIS case type 7: Truancy (TRU)

Matters Filed with Clerk

Filings with clerk (case numbers assigned), but requiring little or no judicial action. This reporting category includes the following "cause-of-action" codes within SCOMIS case type 2:

Abstract of Judgment (ABJ) Foreign Judgment (FJU) Tax Warrant (TAX) Transcripts of Judgment (TRJ)

Mental Illness Cases

This reporting category includes all "cause-of-action" codes within SCOMIS case type 6: Alcoholic Treatment (ALT)

- Mental Illness Adult (MI)
- Mental Illness Juvenile (MIJ)

Paternity Cases

This reporting category includes the following "cause-ofaction" codes within SCOMIS case type 5: Modification (MOD) Paternity (PAT) Paternity/URESA/UIFSA (PUR)

Probate Cases

This reporting category includes the following "cause-ofaction" codes within SCOMIS case type 4: Absentee (ABS) Disclaimer (DSC) Estate (EST) Foreign Will (FNW) Miscellaneous (MSC) Non-Probate Notice to Creditors (NNC) Will Only (WLL)

Page 22Quarterly Statistical Report

Total Cases

New cases with case numbers assigned, excluding "Matters Filed with Clerk" and "Additional Filings with Clerk".

Year-to-Date Filings

Total number of new filings since the beginning of calendar year (January 1) to the end of reporting period.

Section II. Resolution Category

Adoption - Resolved by Trial Court Decision after Non-Jury Trial (CDAT)

Adoption - Uncontested Consolidated Case (CONS)

Uncontested Resolution (UNDS)

Adoption - Settlement/Dismissal Closed by Court Order after a Hearing (CLCO) Dismissal without Trial (DSM) Dismissal after Non-Jury Trial Commencement (DAT) Settled after Non-Jury Trial Commencement (SAT) Settled by Parties/Agreed Judgment (STPR)

Adoption - Closure by Clerk Dismissal/Closure by Clerk (DSCK)

Adoption - Others Change of Venue/Jurisdiction (CHV) Other Non-specified Resolutions

Civil - Resolved by Jury Trial Jury Verdict after Trial (JVAT)

Civil - Resolved by Non-Jury Trial Court Decision after Non-Jury Trial (CDAT)

Civil - Summary Judgment Summary Judgment (SMJG)

Civil - Default/Uncontested Consolidated Case (CONS) Default Judgment (DFJG) Uncontested Resolution (UNDS)

Civil - Arbitration

Settle by Arbitration (ARBA)

Civil - Settlement/Dismissal

Closed by Court Order after a Hearing (CLCO) Dismissal after Non-Jury Trial (DAT) Dismissal after Jury Trial (DJT) Dismissal (DSM) Settled after Non-Jury Trial Commencement (SAT) Settled after Jury Trial Commencement (SJT) Settled by Parties/Agreed Judgment (STPR)

Civil - Closure by Clerk

Dismissal/Closure by Clerk (DSCK)

Civil - Others

Transferred to Federal bankruptcy Court (BANK) Change of Venue/Jurisdiction (CHV) Other Non-specified Resolutions

Civil RALJ - RALJ Decision

Court Decision to Affirm Appeal/review (CDTA) Court Decision to Modify Appeal/Review (CDTM) Court Decision to Reverse Appeal/review (CDTR)

Civil RALJ - Dismissal

Dismissal and Remand of Appeal/Review (DSRM)

King County Superior Court

Civil RALJ - Others

Other Non-specified Resolutions

Comparison with Court Standard

Percentage of cases actually falling within the Court's standard benchmark.

Court Standard

Benchmarks set by a state advisory committee and adopted by the court indicating percentage of cases to be resolved at certain age (in months, 1 month = 30 days as used in the Advisory Case Processing Time Standard as published in the Court Rule).

Court standard is based on timelines as suggested by State Advisory Committee. For a case type with no time standard, the standard for a similar case type is adopted if appropriate.

Criminal: 90% by 4 months, 98% by 6 months, 100% by 9 months.

Civil: 90% by 12 months, 98% by 18 months, 100% by 24 months.

Domestic: 90% by 8 months, 98% by 10 months, 100% by 14 months.

Probate/Guardianship: 90% by 8 months, 98% by 18 months, 100% by 36 months.

Adoption/Paternity: 90% by 8 months, 98% by 10 months, 100% by 14 months.

Mental Illness/Juvenile Truancy: No standard yet. Juvenile Dependency: 90% by 8 months, 98% by 10 months, 100% by 14 months.

Juvenile Offender: 90% by 4 months, 98% by 6 months,

100% by 9 months. Criminal RALJ/Civil RALJ: 90% by 4 months, 98% by 5 months, 100% by 6 months.

Criminal - Resolved by Jury Trial

Acquittal by Jury (AQJV) Convicted - Jury Verdict after Trial (CVJV)

Criminal - Resolved by Non-Jury Trial

Acquittal by Court (AQCT) Convicted - Court Decision after Non-Jury Trial (CVCT)

Criminal - Resolved by Guilty Plea

Guilty Plea (GP) Guilty Plea after Non-Jury Trial Commencement (GPAT) Guilty Plea after Jury Trial Commencement (GPJT)

Criminal - Dismissal

Dismissal after Non-Jury Trial Commencement (DAT) Dismissal after Jury Trial Commencement (DJT) Dismissal (DSM)

Criminal - Others

Change of Venue (CHV) Consolidated Case (CONS) Continued Order of Prosecution with Completion (CTOP)* Deferred Prosecution (DFPD) Dismissal/Closure by Clerk (DSCK) Governor's warrant (GW) Not Guilty by Reason of Insanity (NGRI) Uncontested Resolution (UNDS) Waiver of Extradition (WE) Other Non-specified Resolutions

* Note: For adult criminal cases, "CTOP" does not necessarily constitute resolution. An adult criminal case with a "CTOP" as resolution code is counted as a resolved case only if a completion code exists along with the "CTOP". If the resolution code is CTOP and there is no completion code, then the case is treated as unresolved. The primary reason for combining "CTOP" with a completion code is to determine resolution for drug court cases (CTOP is entered in the SCOMIS resolution field as soon as a defendant enrolls in Drug Court). This rule on "CTOP" applies to adult criminal cases only.

Criminal RALJ - RALJ Decision Court Decision to Affirm Appeal/review (CDTA) Court Decision to Modify Appeal/Review (CDTM) Court Decision to Reverse Appeal/review (CDTR)

Criminal RALJ - Dismissal Dismissal and Remand of Appeal/Review (DSRM)

Criminal RALJ - Others Other Non-specified Resolutions

Domestic - Resolved by Trial Court Decision after Non-Jury Trial (CDAT)

Domestic - Default/Uncontested Consolidated Case (CONS) Default Judgment (DFJG) Uncontested Resolution (UNDS)

Domestic - Settlement/Dismissal

Settled by Arbitration (ARBA) Closed by Court Order after a Hearing (CLCO) Dismissal after Non-Jury Trial Commencement (DAT) Dismissal (DSM) Settled after Non-Jury Trial Commencement (SAT) Settled by Parties/Agreed Judgment (STPR)

Domestic - Closure by Clerk Dismissal/Closure by Clerk (DSCK)

Domestic - Others Change of Venue/Jurisdiction (CHV) Summary Judgment (SMJG) Other Non-specified Resolutions

Guardianship - Guardian Appointed Guardian Appointed (PRGA)

Guardianship - Dismissal Closed by Court Order after a Hearing (CLCO) Dismissal (DSM)

Guardianship - Closure by Clerk Dismissal/Closure by Clerk (DSCK)

Guardianship - Others

Change of Venue/Jurisdiction (CHV) Consolidated Case (CONS) Uncontested Resolution (UNDS) Other Non-specified Resolutions

Juvenile Dependency - Finding of Dependency Approved Petition (APP)

Juvenile Dependency - Dismissal Dismissal (DSM)

Juvenile Dependency - Others

Change of Venue/Jurisdiction (CHV) Consolidated Case (CONS) Transfer of Jurisdiction (TRJU) Other Non-specified Resolutions

Juvenile Offender - Resolved by Trial

Acquittal by Court (AQCT) Convicted - Court Decision after Adjudictory Hearing (CVCT)

Juvenile Offender - Resolved by Guilty Plea

Guilty Plea before Adjudictory Hearing Commencement (GP) Guilty Plea after Adjudictory Hearing Commencement (GPAT)

King County Superior Court

Juvenile Offender - Dismissal

Dismissal after Adjudictory Hearing Commencement (DAT) Dismissal (DSM)

Juvenile Offender - Others

Change of venue (CHV) Dismissal/Closure by Clerk (DSCK) Consolidated Case (CONS)

Continued Prosecution (CTOP) Decline of Jurisdiction (DECL) Uncontested Resolution (UNDS) Other Non-specified Resolutions

Juvenile Truancy - Finding of Truancy Approved Petition (APP)

Juvenile Truancy - Dismissal Dismissal (DSM)

Juvenile Truancy - Others

Change of Venue (CHV) Consolidated Case (CONS) Transfer of Jurisdiction (TRJU) Other Non-specified Resolutions

Mental Illness - Court Decision to Commit Court Decision to Commit (CDTC)

Mental Illness - Closed by Court Closed by Court (CLCO)

Mental Illness - Dismissal Dismissal (DSM)

Mental Illness - Others Change of Venue/Jurisdiction (CHV) Uncontested Resolution (UNDS) Other Non-specified Resolutions

Paternity - Resolved by Trial Court Decision after Non-Jury Trial (CDAT)

Paternity - Summary Judgment Summary Judgment (SMJG)

Paternity - Default/Uncontested Consolidated Case (CONS) Default Judgment (DFJG) Uncontested Resolution (UNDS)

Paternity - Settlement/Dismissal

Settled by Arbitration (ARBA) Closed by Court Order after a Hearing (CLCO) Dismissal after Non-Jury Trial Commencement (DAT) Dismissal (DSM) Settled after Non-Jury Trial Commencement (SAT) Settled by Partied/Agreed Judgment (STPR)

Paternity - Closure by Clerk Dismissal/Closure by Clerk (DSCK)

Paternity - Others

Change of Venue (CHV) Other Non-specified Resolutions

Percentile

Percent of cases resolved at a given age. For example, if resolved cases had a 98 percentile of 12 months, it means that 98% of the cases were resolved within the age of 12 months, or conversely 2% of the cases were resolved after 12 months, not counting suspense time.

Probate - Personal Representative Appointed Non-Intervention Probate (NIP)

Personal Representative Appointed (PRGA)

Probate - Dismissal Closed by Court Order after a Hearing (CLCO) Dismissal (DSM)

Probate - Closure by Clerk Dismissal/Closure by Clerk (DSCK)

Probate - Others

Change of Venue (CHV) Consolidated Case (CONS) Uncontested Resolution (UNDS) Other Non-specified Resolutions

Section III. Pending Caseload

Adjustment

Adjustment made because of vacating of resolutions, or change in suspense status between two reporting period.

End Pending

Total number of pending cases at the end of reporting period.

Previous Pending

Total number of pending cases at the beginning of reporting period.

Resolution Rate

Resolution rate is defined as the ratio of number of resolutions to number of new filings (i.e., number of resolutions divided by number of new filings) during the reporting period. The resolution rate measures the relative pace of resolution in relation to the pace of new filings. A resolution rate of greater than 1 indicates the number of resolutions exceeds the number of new filings.

On-review Status

Cases that have been resolved (post-resolution) but still need court resources for periodic review and other remaining outstanding issues.

Probate (EST), Paternity (PAT) and Dependency (DEP): Resolved and not completed (paternity or dependency established, but outstanding issues remain).

Guardianship (GDN,LGD,G/E): Resolved and on tracks of G1,G2,G3,GE or GD; Minor Settlement (MST): Resolved with a future hearing date.

Section IV. Age of Pending Cases

Case Age

The age of a case is the time (number of days) since the filing date, less any suspense time if applicable.

Median Age

The median age is the time that 50% of the cases are under and 50% are above the given age. For example, if pending cases have a median age of 12 months, it means that 50% of the pending cases are within the age of 12 months, and 50% of pending cases are over 12 months. The median age is more robust to cases with extreme age values than the average age.

Suspense Time

Time (days) that a case is on suspense status before its resolution. If a case has more than one suspense between filing and resolution, the suspense time is the total from all suspenses. Time on suspense status after resolution (e.g., appeals) is not counted.

Backlogged Cases

Active pending cases with an age exceeding the court-adopted time standard for each specific case type (recommended by the State Advisory Committee, see definition for *Court Standard*).