# King County Superior Court Quarterly Statistical Report

Third Quarter 2018

Department of Judicial Administration Prepared by: Shiquan Liao, Ph.D., Statistician

Release Date: October 20, 2018

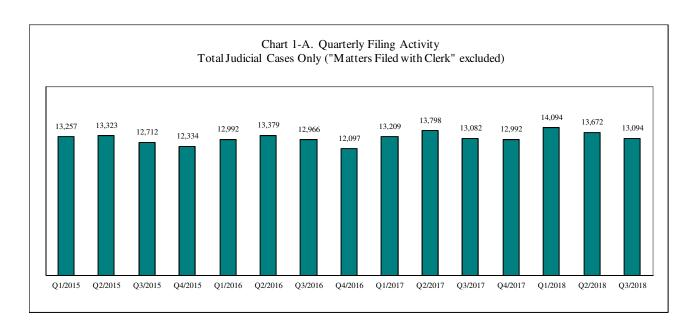
Report #: QTR-2018-03

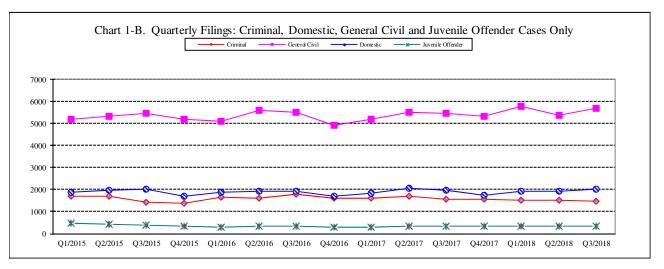
# Table 1. Year-to-Date Filing Activity

			ear-to-Date				18 change "increase")	% of 2018 Total
Reporting Category	2014	2015	2016	2017	2018	Cases	Percentage	Filing (2)
Total (incl. RALJ) Year-to-Date Filing Annual Filing	39527 52224	39292 51652	39337 51472	40089 53115	40860	+771	+1.9%	
Criminal (excl. RALJ) Year-to-Date Filing Annual Filing	4642 6213	4839 6237	5021 6632	4893 6441	4447	-446	-9.1%	10.9%
General Civil (excl. Asbestos) Year-to-Date Filing Annual Filing	16353 21378	15969 21181	16243 21181	16167 21497	16855	+688	+4.3%	41.3%
Asbestos Cases (civil) (3) Year-to-Date Filing Annual Filing	30 40	33 36	35 41	13 20	50	+37	+285%	0.1%
Domestic Year-to-Date Filing Annual Filing	6137 7921	5965 7559	5786 7512	5861 7597	5923	+62	+1.1%	14.5%
Probate Year-to-Date Filing Annual Filing	4484 5920	4601 6002	4640 6073	4929 6418	4812	-117	-2.4%	11.8%
Guardianship Year-to-Date Filing Annual Filing	718 928	717 969	765 1008	702 949	728	+26	+3.7%	1.8%
Adoption Year-to-Date Filing Annual Filing	334 470	345 460	347 458	401 546	322	-79	-19.7%	0.8%
Paternity Year-to-Date Filing Annual Filing	522 702	486 650	380 528	418 539	407	-11	-2.6%	1.0%
ITA – Civil Commitment Year-to-Date Filing Annual Filing	2886 3852	3071 4004	3124 4152	3517 4694	3651	+134	+3.8%	8.9%
Juvenile Dependency (DEP) Year-to-Date Filing Annual Filing	727 940	598 848	573 727	595 793	597	+2	+0.3%	1.5%
Juvenile Termination (TER) Year-to-Date Filing Annual Filing	202 325	163 214	173 219	221 304	262	+41	+18.6%	0.6%
Juvenile ARY/CHINS/OTHERS Year-to-Date Filing Annual Filing	211 285	150 217	178 247	170 245	201	+31	+18.2%	0.5%
Juvenile Truancy Year-to-Date Filing Annual Filing	765 1233	975 1369	972 1222	1078 1547	1463	+385	+35.7%	3.6%
Juvenile Offender Year-to-Date Filing Annual Filing	1357 1802	1300 1649	972 1295	975 1324	980	+5	+0.5%	2.4%
Criminal RALJ Year-to-Date Filing Annual Filing	122 172	140 180	78 111	102 136	89	-13	-12.7%	0.2%
Civil RALJ Year-to-Date Filing Annual Filing	33 47	40 57	50 66	47 65	43	-4	-8.5%	0.1%
Matters Filed with Clerk (4) Year-to-Date Filing	9726	7280	6826	8741	6685	-2056	-23.5%	
Annual Filing	12240	9581	8742	10903				

<sup>(1)</sup> New filings only (based on filing date), excluding re-opened cases (unable to count), and reflecting all documents received by 10/15/2018.
(2) New filings of each reporting category as percentage of "Year-to-Date Filing".

<sup>(3) &</sup>quot;Matters Filed with Clerk" and "Additional Filings with Clerk" are not included in the "Total".





<sup>\*</sup> Note: "General Civil" is specifically defined in this report. The category of "General Civil" does <u>not</u> include the following case types: domestic, probate, guardianship, adoption, paternity, ITA (civil commitment), juvenile cases (dependency, at-risk youth, child-in-need of service, civil RALJ, and tax filings that don't require judicial resources ("matters filed with clerk"). Please check the Appendix for the cause codes in the "General Civil" category.

Table 1-A. Post-Resolution Modifications (Domestic and Paternity Cases)

# Based on Tracks Opened After Original Resolution Date

			2016Q1			2016Q2			2016Q3	ı		2016Q4			Year 2016	
Location	Case Type	DMOD	DTBA	Total	DMOD	DTBA	Tota									
KNT	Domestic	174	29	203	167	56	223	204	32	236	179	34	213	724	151	875
	Paternity	16	6	22	12	6	18	12	3	15	8	4	12	48	19	67
KNT Total		190	35	225	179	62	241	216	35	251	187	38	225	772	170	942
SEA	Domestic	154	71	225	154	76	230	173	51	224	133	65	198	614	263	87
<u>ULA</u>									7							
	Paternity	6	9	15	11	8	19	14		21	14	2	16	45	26	7
SEA Total		160	80	240	165	84	249	187	58	245	147	67	214	659	289	94
KNT/SEA Total		350	115	465	344	146	490	403	93	496	334	105	439	1431	459	1890
			2017Q1			2017Q2			2017Q3	ı		2017Q4			Year 2017	
Location	Case Type	DMOD	DTBA	Total	DMOD	DTBA	Tota									
KNT	Domestic	172	30	202	218	57	275	170	23	193	171	32	203	731	142	87:
		9	5	14	9	6	15	19	2	21	13	2	15	50	15	
	Paternity			14						21					15	65
KNT Total		181	35	216	227	63	290	189	25	214	184	34	218	781	157	938
SEA	Domestic	151	54	205	170	86	256	176	53	229	166	55	221	663	248	911
	Paternity	9	3	12	16	8	24	15	1	16	11	4	15	51	16	67
SEA Total		160	57	217	186	94	280	191	54	245	177	59	236	714	264	978
KNT/SEA Total		341	92	433	413	157	570	380	79	459	361	93	454	1495	421	1910
			2018Q1			2018Q2			2018Q3			2018Q4			Year 2018	
Location	Case Type	DMOD	DTBA	Total	DMOD	DTBA	Tota									
KNT	Domestic	207	25	232	193	50	243	168	33	201				568	108	676
	Paternity	15	3	18	11	6	17	16	3	19				42	12	54
KNT Total	,	222	28	250	204	56	260	184	36	220				610	120	730
SEA	Domestic	172	51	223	182	82	264	130	43	173				484	176	660
	Paternity	11	2	13	5	4	9	9	3	12				25	9	34
SEA Total		183	53	236	187	86	273	139	46	185				509	185	694
KNT/SEA Total		405	81	486	391	142	533	323	82	405				1119	305	1424

Table 2. Number of Cases Resolved and Resolution Category (%)

Reporting Category	Q4/16	Q1/17	Q2/17	Q3/17	Q4/17	Q1/18	Q2/18	Q3/18*
Total Resolutions (excl. "Matters Filed with Clerk")	12665	13067	13367	13411	13521	13230	13267	12698
Criminal (excl. RALJ): # Resolved	1432	1554	1536	1519	1550	1654	1438	1281
Resolved by Jury Trial	2.9%	3.3%	3.0%	3.6%	3.3%	2.1%	2.7%	3.0%
Resolved by Non-Jury Trial	0.1%	0.3%	0.5%	0.9%	0.6%	1.0%	1.3%	0.3%
Resolved by Guilty Plea	80.9%	79.5%	78.3%	79.3%	78.5%	78.3%	77.0%	78.6%
Dismissal	15.0%	15.8%	16.5%	15.0%	16.8%	17.7%	18.6%	17.7%
Others	1.1%	1.1%	1.6%	1.3%	0.9%	0.9%	0.4%	0.3%
General Civil: # Resolved	5301	5516	5608	5673	5745	5516	5523	5745
Resolved by Jury Trial	0.6%	0.2%	0.5%	0.5%	0.5%	0.3%	0.3%	0.4%
Resolved by Non-Jury Trial	0.3%	0.6%	0.4%	0.5%	0.5%	0.3%	0.3%	0.4%
Summary Judgment Default/ Uncontested	1.6% 38.3%	2.1% 38.6%	2.2% 38.0%	2.0% 39.2%	1.8% 39.8%	1.7% 32.9%	1.9% 36.9%	1.6% 38.4%
Arbitration	38.3%	38.6% 2.9%	38.0%	39.2% 2.9%	39.8%	32.9%	36.9%	38.4%
Settlement/Dismissal	51.3%	51.9%	53.3%	51.5%	51.6%	55.7%	55.0%	53.6%
Closure by Clerk	3.4%	2.8%	1.5%	2.5%	2.0%	5.0%	1.6%	2.1%
Others	1.3%	1.1%	1.1%	1.0%	0.9%	1.0%	1.0%	0.6%
Asbestos Cases (civil): # Resolved	16	9	7	8	8	13	37	4
Resolved by Jury Trial	0.0%	0.0%	0.0%	0.0%	0.0%	7.7%	0.0%	50.0%
Resolved by Non-Jury Trial	0.0%	0.0%	0.0%	0.0%	12.5%	0.0%	0.0%	0.0%
Summary Judgment	0.0%	0.0%	28.6%	0.0%	12.5%	7.7%	10.8%	0.0%
Default/ Uncontested	6.3%	0.0%	28.6%	0.0%	12.5%	0.0%	0.0%	25.0%
Arbitration	0.0%	0.0%	0.0%	0.0%	0.0%	0.0%	0.0%	0.0%
Settlement/Dismissal	87.5%	66.7%	42.9%	87.5%	62.5%	84.6%	16.2%	25.0%
Closure by Clerk	6.3%	33.3%	0.0%	12.5%	0.0%	0.0%	0.0%	0.0%
Others	0.0%	0.0%	0.0%	0.0%	0.0%	0.0%	73.0%	0.0%
Domestic: # Resolved	1924	1829	1930	1902	1935	1814	1861	1826
Resolved by Trial	3.7%	4.1%	4.2%	3.8%	3.0%	3.1%	3.8%	4.9%
Default/ Uncontested Settlement /Dismissal	8.5% 86.6%	9.4% 85.8%	9.4% 84.9%	8.6% 86.5%	9.2% 87.0%	10.6% 84.7%	9.6% 85.1%	10.3% 83.8%
Closure by Clerk	0.4%	0.4%	0.4%	0.4%	0.4%	0.8%	0.6%	0.7%
Others	0.7%	0.4%	1.2%	0.7%	0.4%	0.8%	1.0%	0.4%
Probate: # Resolved	1387	1680	1670	1472	1422	1590	1642	1401
Personal Rep. Appointed	70.7%	74.1%	73.4%	72.5%	74.6%	78.5%	77.2%	73.3%
Dismissal	2.7%	1.7%	4.1%	2.6%	2.1%	1.4%	1.5%	1.9%
Closure by Clerk	0.0%	0.0%	0.0%	0.0%	0.6%	0.1%	0.1%	0.0%
Others	26.6%	24.3%	22.6%	24.9%	22.6%	20.1%	21.2%	24.8%
Guardianship: # Resolved	231	232	231	230	212	285	255	227
Guardian Appointed	56.3%	50.9%	47.2%	53.5%	59.9%	54.7%	62.8%	59.0%
Dismissal	42.4%	48.3%	51.1%	45.2%	36.8%	43.2%	36.5%	39.7%
Closure by Clerk	0.0%	0.0%	0.0%	0.0%	0.9%	0.0%	0.8%	0.0%
Others	1.3%	0.9%	1.7%	1.3%	2.4%	2.1%	0.0%	1.3%
Adoption: # Resolved	140	86	145	130	166	109	98	101
Resolved by Trial	0.0%	0.0%	0.0%	0.8%	0.0%	1.8%	0.0%	0.0%
Uncontested	2.1%	3.5%	2.8%	2.3%	4.8%	9.2%	7.1%	5.0%
Settlement /Dismissal Closure by Clerk	97.9% 0.0%	96.5% 0.0%	97.2% 0.0%	96.2% 0.0%	95.2% 0.0%	89.0% 0.0%	92.9% 0.0%	94.1% 0.0%
Others	0.0%	0.0%	0.0%	0.0%	0.0%	0.0%	0.0%	1.0%
Paternity: # Resolved	121	127	150	158	109	144	125	132
Resolved by Trial	1.7%	0.8%	0.7%	3.8%	2.8%	0.0%	0.8%	1.5%
Summary Judgment	43.8%	52.8%	50.0%	51.3%	38.5%	50.0%	47.2%	49.2%
Default/ Uncontested	20.7%	20.5%	18.7%	17.7%	23.9%	18.1%	24.8%	15.2%
Settlement/Dismissal	33.9%	26.0%	30.7%	27.2%	34.9%	31.3%	27.2%	32.6%
Closure by Clerk	0.0%	0.0%	0.0%	0.0%	0.0%	0.7%	0.0%	1.5%
Others	0.0%	0.0%	0.0%	0.0%	0.0%	0.0%	0.0%	0.0%

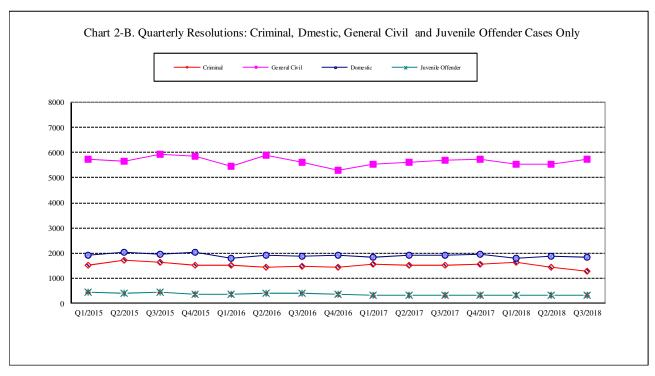
Reflecting all documents received by 10/15/2018.

Table 2 (cont.). Number of Cases Resolved and Resolution Category (%)

Reporting Category	Q4/16	Q1/17	Q2/17	Q3/17	Q4/17	Q1/18	Q2/18	Q3/18*
ITA (civil commitment): # Resolved	1045	1073	1157	1206	1174	1113	1228	1123
Court Decision to Commit	59.3%	60.5%	57.6%	60.0%	58.6%	67.3%	55.0%	58.7%
Closed by Court	0.0%	0.0%	0.0%	0.0%	0.0%	0.0%	0.0%	0.0%
Dismissal	26.1%	24.0%	25.4%	19.6%	16.4%	10.5%	13.7%	15.9%
Others	14.6%	15.6%	17.0%	20.5%	25.0%	22.2%	31.4%	25.4%
Juv. Dependency: # Resolved	140	164	195	216	172	183	186	181
Finding of Dependency	77.9%	78.7%	78.5%	74.5%	76.2%	74.3%	83.9%	84.0%
Dismissal	22.1%	21.3%	21.5%	25.5%	23.3%	25.7%	16.1%	15.5%
Others	0.0%	0.0%	0.0%	0.0%	0.6%	0.0%	0.0%	0.6%
Juv. Terminations: # Resolved	49	50	56	72	51	91	72	63
Finding of Dependency	81.6%	90.0%	80.4%	88.9%	82.4%	87.9%	91.7%	81.0%
Dismissal	18.4%	10.0%	19.6%	11.1%	17.7%	12.1%	8.3%	19.0%
Others	0.0%	0.0%	0.0%	0.0%	0.0%	0.0%	0.0%	0.0%
Juv. ARY/CHINS/OTHER:# Resolved	70	37	41	101	48	53	60	62
Approve of Petition	62.8%	35.1%	24.4%	36.6%	33.3%	30.2%	45.0%	40.3%
Dismissal	37.2%	59.5%	68.3%	63.4%	66.7%	69.8%	45.0%	59.7%
Others	0.0%	5.4%	7.3%	0.0%	0.0%	0.0%	10.0%	0.0%
Juvenile Truancy: # Resolved	387	351	285	343	552	287	380	206
Approve of Petition	23.5%	3.4%	2.5%	0.6%	0.2%	3.8%	3.2%	0.5%
Dismissal	76.5%	96.6%	97.5%	99.4%	99.8%	96.2%	96.8%	99.5%
Others	0.0%	0.0%	0.0%	0.0%	0.0%	0.0%	0.0%	0.0%
Juvenile Offender: # Resolved	373	310	316	339	330	317	311	305
Resolved by Trial (Fact Finding)	3.5%	3.3%	4.1%	2.7%	2.4%	4.1%	0.6%	1.0%
Resolved by Guilty Plea	33.0%	35.2%	35.4%	37.8%	37.3%	36.0%	31.5%	40.3%
Dismissal	40.5%	37.7%	38.6%	36.9%	42.7%	41.3%	49.5%	42.0%
Deferred Disposition (DDSP)	17.4%	18.7%	17.4%	17.1%	13.0%	14.2%	15.1%	13.4%
Others (including Deferred Prosecution)	5.6%	5.2%	4.4%	5.6%	4.6%	4.4%	3.2%	3.3%
Criminal RALJ: # Resolved	33	30	34	32	33	41	38	27
RALJ Decision	66.7%	76.7%	70.6%	53.1%	66.7%	68.3%	63.2%	44.4%
Dismissal	15.2%	20.0%	17.7%	46.9%	30.3%	26.8%	34.2%	48.2%
Others	18.2%	3.3%	11.8%	0.0%	3.0%	4.9%	2.6%	7.4%
Civil RALJ: # Resolved	16	19	15	10	14	20	13	14
RALJ Decision	50.0%	36.8%	53.3%	60.0%	42.9%	55.0%	53.9%	57.1%
Dismissal	18.8%	42.1%	33.3%	40.0%	50.0%	40.0%	38.5%	42.9%
Others	31.3%	21.1%	13.3%	0.0%	7.1%	5.0%	7.7%	0.0%

<sup>\*</sup> Reflecting all documents received by 10/15/2018.





<sup>\*</sup> Note: "General Civil" is specifically defined in this report. The category of "General Civil" does <u>not</u> include the following case types: domestic, probate, guardianship, adoption, paternity, mental illness, juvenile cases (dependency, at-risk youth, child-in-need of service), civil RALJ, and tax filings that don't require judicial resources ("matters filed with clerk"). Please check the Appendix for the cause codes in the "General Civil" category.

Table 3. Age of Resolved Cases King County Superior Court

	Age of Cases at Resolution								
Reporting Category	Q4/16	Q1/17	Q2/17	Q3/17	Q4/17	Q1/18	Q2/18	Q3/18*	
Criminal (excl. RALJ)									
Age (days)									
50% Cases Resolved by Day	112	127	125	126	132	142	129	129	
90% Cases Resolved by Day	317	371	371	361	408	435	382	370	
Comparison with Court Standard of									
90% in 4 months	53%	47%	49%	48%	46%	43%	48%	47%	
98% in 6 months	71%	65%	65%	67%	64%	61%	63%	65%	
100% in 9 months	87%	81%	81%	81%	81%	88%	79%	81%	
General Civil (1)									
Age (days)									
50% Cases Resolved by Day	42	40	41	40	42	41	36	38	
90% Cases Resolved by Day	357	367	366	358	357	372	355	362	
Comparison with Court Standard of	000	000	000	0.1.07	0.164	000	0.16	016	
90% in 12 months	89%	90%	88%	91%	91%	88%	91%	91%	
98% in 18 months	97%	98%	97%	98%	97%	96% 99%	98% 99%	97%	
100% in 24 months	99%	99%	99%	99%	99%	99%	99%	99%	
Domestic									
Age (days)	154	170	1 1 1	1.42	1.40	1.00	150	1.7.7	
50% Cases Resolved by Day	154	172	144	146	140	168	156	155	
90% Cases Resolved by Day Comparison with Court Standard of	368	383	372	381	397	386	392	405	
90% in 8 months	65%	62%	68%	67%	68%	66%	65%	64%	
98% in 10 months	78%	76%	78%	76%	78%	76%	74%	73%	
100% in 14 months	94%	94%	94%	91%	92%	92%	92%	91%	
Probate	7.70	7.70	7.,0	71,0	,2,0	22,0	,2,0	7170	
Age (days)									
50% Cases Resolved by Day	0	0	0	0	0	0	0	0	
90% Cases Resolved by Day	8	4	22	15	13	8	7	11	
Comparison with Court Standard of				10	10	Ü	,		
90% in 8 months	96%	98%	97%	98%	97%	98%	98%	98%	
98% in 18 months	99%	99%	99%	99%	99%	98%	99%	99%	
100% in 36 months	100%	99%	100%	99%	99%	99%	99%	100%	
Guardianship									
Age (days)									
50% Cases Resolved by Day	65	73	63	69	63	59	57	64	
90% Cases Resolved by Day	208	334	304	284	178	254	246	231	
Comparison with Court Standard of	0.464	0.50	0.00	000	0.401	000	000	010	
90% in 8 months	94% 100%	85%	88%	88%	94%	90%	89%	91%	
98% in 18 months 100% in 36 months	100%	97% 100%	98% 100%	99% 100%	99% 100%	97% 99%	98% 99%	95% 100%	
	100%	100%	100%	100%	100%	99%	9970	100%	
Adoption									
Age (days) 50% Cases Resolved by Day	69	55	۷1	70	52	50	01	77	
90% Cases Resolved by Day	257	55 437	61 227	79 376	53 262	52 397	84 227	77 344	
Comparison with Court Standard of	231	431	441	370	202	371	221	344	
90% in 8 months	87%	83%	89%	82%	88%	83%	92%	87%	
98% in 10 months	94%	84%	92%	85%	93%	87%	95%	89%	
100% in 14 months	99%	88%	95%	91%	96%	91%	97%	91%	
Paternity									
Age (days)	ĺ								
50% Cases Resolved by Day	154	143	141	140	126	152	127	129	
90% Cases Resolved by Day	367	291	317	335	328	289	304	320	
Comparison with Court Standard of									
90% in 8 months	71%	82%	82%	79%	75%	81%	77%	78%	
98% in 10 months	82%	93%	87%	87%	86%	93%	89%	85%	
100% in 14 months	96%	99%	95%	95%	94%	97%	97%	96%	

# Table 3 (cont.) Age of Resolved Cases

	Age of Cases at Resolution									
Reporting Category	Q4/16	Q1/17	Q2/17	Q3/17	Q4/17	Q1/18	Q2/18	Q3/18*		
ITA (civil commitment) **										
Age (days)										
50% Cases Resolved by Day	4	4	4	4	4	4	5	4		
90% Cases Resolved by Day	13	14	14	18	21	21	36	22		
Juvenile Dependency (DEP)										
Age (days)										
50% Cases Resolved by Day	132	112	124	153	127	93	122	103		
90% Cases Resolved by Day	283	232	268	389	379	227	268	199		
Comparison with Court Standard of	950	000	9201	7401	9201	0201	000	0.467		
90% in 8 months 98% in 10 months	85% 90%	90% 94%	82% 90%	74% 81%	82% 87%	92% 97%	88% 93%	94% 99%		
100% in 14 months	96%	99%	95%	93%	90%	100%	99%	100%		
Juvenile Termination (TER)	7070	7770	7570	7570	7070	10070	7770	10070		
Age (days)										
50% Cases Resolved by Day	182	131	84	141	143	147	83	157		
90% Cases Resolved by Day	679	437	453	445	621	414	333	501		
Comparison with Court Standard of										
90% in 8 months	63%	72%	81%	70%	73%	69%	84%	67%		
98% in 10 months	68%	76%	83%	70%	73%	72%	89%	75%		
100% in 14 months	72%	90%	89%	89%	73%	92%	96%	84%		
Juv ARY/CHINS/OTHER										
Age (days)										
50% Cases Resolved by Day	60	57	54	224	42	45	39	63		
90% Cases Resolved by Day	338	230	223	3526	252	236	220	240		
Comparison with Court Standard of 90% in 8 months	86%	91%	95%	58%	85%	92%	95%	91%		
98% in 10 months	86%	91% 97%	95% 95%	56% 64%	85% 95%	100%	95% 95%	91%		
100% in 14 months	93%	100%	100%	69%	100%	100%	100%	97%		
Juvenile Truancy**	7270	10070	10070	0,70	10070	10070	10070	,,,,,		
Age (days)										
50% Cases Resolved by Day	320	343	394	436	230	309	370	305		
90% Cases Resolved by Day	608	456	777	1183	1093	423	703	607		
Juvenile Offender										
Age (days)										
50% Cases Resolved by Day	93	94	86	85	89	105	99	116		
90% Cases Resolved by Day	340	245	261	254	251	375	358	327		
Comparison with Court Standard of										
90% in 4 months	61%	59%	65%	63%	68%	59%	59%	52%		
98% in 6 months	75%	78%	79%	80%	82%	74%	77%	71%		
100% in 9 months	87%	92%	91%	92%	91%	86%	86%	86%		
Criminal RALJ										
Age (days)	272	240	260	222	250	205	272	2.45		
50% Cases Resolved by Day 90% Cases Resolved by Day	273 497	349 586	269 636	333 629	250 562	295 539	272 574	247 444		
	471	300	030	029	302	337	314	444		
Civil RALJ										
Age (days)	151	163	161	203	165	180	164	176		
50% Cases Resolved by Day 90% Cases Resolved by Day	326	350	255	203 584	241	262	221	333		
70 /0 Cases Resulved by Day	320	330	233	J0 <del>4</del>	∠41	202	221	333		

<sup>\*</sup> Reflecting all documents received by 10/15/2018. \*\* No standard yet.

Table 4. Active Pending Caseload Statistics

Reporting Categor	ry	Q4/16	Q1/17	Q2/17	Q3/17	Q4/17	Q1/18	Q2/18	Q3/18*
Total (incl. RALJ)	-	_	-	-	-	-	-	-	-
Previous Pending	(1)	18678	19119	19087	19674	19654	19305	20656	21537
New Filing	(+) (+)	12097	13209	13798	13082	12992	14094	13672	13094
Resolved		12665	13209	13796	13411	13521	13230	13072	12698
	(-)	12003 <b>19119</b>	19087	13370 <b>19674</b>	13411 <b>19654</b>	19305	20656	21537	22305
End Pending Resolution Rate**		1.047	0.989	0.969	1.025	1.035	0.939	0.970	0.970
		1.04/	0.909	0.909	1.023	1.033	0.939	0.970	0.970
Criminal (excl. RALJ)									
Previous Pending	(+)	3050	3139	3116	3242	3201	3172	3048	3113
New Filing	(+)	1610	1606	1704	1583	1546	1505	1512	1460
Resolved	(-)	1432	1554	1536	1519	1550	1654	1438	1281
End Pending		3193	3116	3242	3201	3172	3048	3113	3247
Resolution Rate**		0.889	0.968	0.901	0.960	1.003	1.099	0.951	0.877
General Civil									
Previous Pending	(+)	7044	7752	7336	7338	7424	7167	7761	7991
New Filing	(+)	4931	5199	5491	5477	5323	5762	5382	5711
Resolved	(-)	5301	5516	5608	5673	5745	5516	5523	5745
End Pending		7752	7336	7338	7424	7167	7761	7991	8333
Resolution Rate**		1.075	1.061	1.021	1.036	1.079	0.957	1.026	1.006
Asbestos Cases (civil) (1	.)								
Previous Pending	(+)	58	46	42	39	36	36	53	35
New Filing	(+)	6	5	2	6	7	30	17	3
Resolved	(-)	16	9	7	8	8	13	37	4
End Pending		46	42	39	36	36	53	35	33
Resolution Rate**		2.667	1.800	3.500	1.333	1.143	0.433	2.176	1.333
Domestic									
Previous Pending	(+)	4465	4337	4386	4497	4585	4366	4547	4683
New Filing	(+)	1720	1850	2046	1965	1732	1944	1944	2035
Resolved	(-)	1924	1829	1930	1902	1935	1814	1861	1826
End Pending		4337	4386	4497	<i>4585</i>	4366	4547	4683	4886
Resolution Rate**		1.119	0.989	0.943	0.968	1.117	0.933	0.957	0.897
Probate									
Previous Pending	(+)	715	684	808	814	869	909	1027	1102
New Filing	(+)	1425	1783	1645	1501	1488	1686	1694	1432
Resolved	(-)	1387	1680	1670	1472	1422	1590	1642	1401
End Pending		684	808	814	869	909	1027	1102	1161
Resolution Rate**		0.973	0.942	1.045	0.981	0.956	0.943	0.969	0.978
Guardianship									
Previous Pending	(+)	337	329	330	351	345	376	361	380
New Filing	(+)	247	228	249	225	244	258	257	213
Resolved	(-)	231	232	231	230	212	285	255	227
End Pending	` '	329	330	351	345	376	361	380	371
Resolution Rate**		0.935	1.018	0.928	1.022	0.869	1.105	0.992	1.066
Adoption									
Previous Pending	(+)	163	135	182	170	177	155	158	170
New Filing	(+)	111	133	132	136	145	110	110	102
Resolved	(-)	140	86	145	130	166	109	98	101
End Pending	` '	135	182	170	177	155	158	170	171
Resolution Rate**		1.261	0.647	1.098	0.956	1.145	0.991	0.891	0.990
Paternity									
Previous Pending	(+)	232	253	260	266	241	245	224	252
New Filing	(+)	148	131	151	136	119	120	149	138
Resolved	(-)	121	127	150	158	109	144	125	132
End Pending	. /	253	260	266	241	245	224	252	256
Resolution Rate**		0.818	0.969	0.993	1.162	0.916	1.200	0.839	0.957
nesoumon nunc		0.010	0.707	0.773	1.102	0.710	1.200	0.057	0.737

<sup>\*</sup> Reflecting all documents received by 10/15/2018.

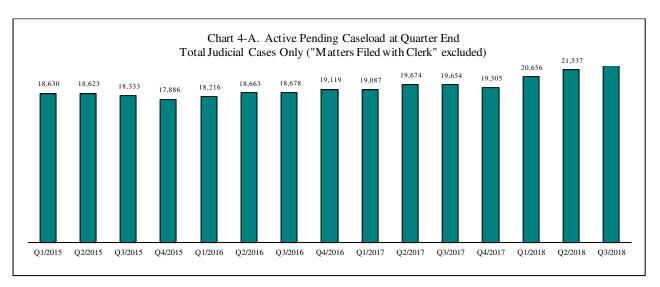
\*\* A value of "Resolution Rate" less than one indicates the resolution pace is slower than the filing pace.

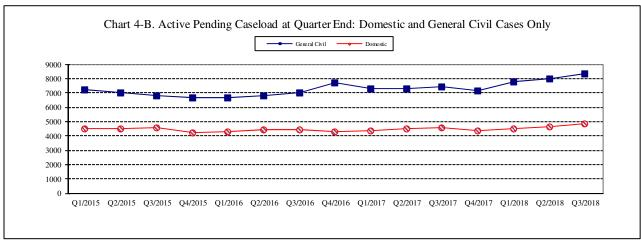
# Table 4 (cont.) Active Pending Caseload Statistics

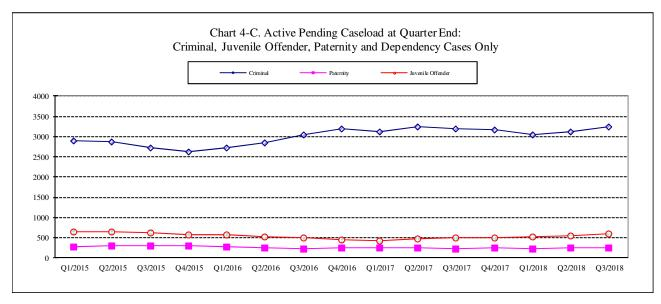
Reporting Category	Q4/16	Q1/17	Q2/17	Q3/17	Q4/17	Q1/18	Q2/18	Q3/18*
ITA (civil commitment)								
Previous Pending (+)	82	60	78	148	141	126	186	191
New Filing (+)	1028	1092	1225	1200	1177	1173	1234	1244
Resolved (-)	1045	1073	1157	1206	1174	1113	1228	1123
End Pending	60	78	148	141	126	186	191	310
Resolution Rate**	1.017	0.983	0.944	1.005	0.997	0.949	0.995	0.903
Juvenile Dependency (DEP)								
Previous Pending (+)	289	300	345	353	321	357	392	406
New Filing (+)	162	210	202	183	205	216	195	186
Resolved (-)	140	164	195	216	172	183	186	181
End Pending	300	<i>345</i>	353	321	357	392	406	411
Resolution Rate**	0.864	0.781	0.965	1.118	0.839	0.847	0.954	0.973
Juvenile Termination (TER)	-	-	-	-	-	-	-	
Previous Pending (+)	128	128	148	175	171	196	189	209
New Filing (+)	52	70	83	68	83	85	92	85
Resolved (-)	49	50	56	72	51	91	72	63
End Pending	128	148	175	171	196	189	209	231
Resolution Rate**	0.942	0.714	0.675	1.059	0.614	1.071	0.783	0.741
Juv ARY/CHINS/OTHERS								
Previous Pending (+)	98	86	103	120	81	102	120	130
New Filing (+)	61	52	59	59	69	72	71	58
Resolved (-)	70	37	41	101	48	53	60	62
End Pending	86	103	120	81	102	120	130	128
Resolution Rate**	1.148	0.712	0.695	1.712	0.696	0.736	0.845	1.069
Juvenile Truancy								
Previous Pending (+)	1374	1237	1389	1513	1395	1421	1899	2172
New Filing (+)	250	499	405	174	467	767	651	45
Resolved (-)	387	351	285	343	552	287	380	206
End Pending	1237	1389	1513	1395	1421	1899	2172	2017
Resolution Rate**	1.548	0.703	0.704	1.971	1.182	0.374	0.584	4.578
Juvenile Offender								
Previous Pending (+)	504	441	430	488	502	504	532	554
New Filing (+)	298	313	333	329	334	322	323	335
Resolved (-)	373	310	316	339	330	317	311	305
End Pending	441	430	488	502	504	532	554	595
Resolution Rate**	1.252	0.990	0.949	1.030	0.988	0.984	0.963	0.910
Criminal RALJ								<u> </u>
Previous Pending (+)	107	107	108	129	129	132	124	111
New Filing (+)	33	24	52	26	34	30	25	34
Resolved (-)	33	30	34	32	33	41	38	27
End Pending	107	108	129	129	132	124	111	118
Resolution Rate**	1.000	1.25	0.854	1.231	0.971	1.367	1.520	0.794
Civil RALJ								
Previous Pending (+)	32	31	26	31	36	41	35	38
New Filing (+)	15	14	19	14	19	14	16	13
Resolved (-)	16	19	15	10	14	20	13	14
End Pending	31	26	31	36	41	35	38	37
Resolution Rate**	1.067	1.357	0.789	0.714	0.737	1.429	0.813	1.077

<sup>\*</sup> Reflecting all documents received by 10/15/2018.

\*\* A value of "Resolution Rate" less than one indicates the resolution pace is slower than the filing pace.







<sup>\*</sup> Note: "General Civil" is specifically defined in this report. The category of "General Civil" does <u>not</u> include the following case types: domestic, probate, guardianship, adoption, paternity, mental illness, juvenile cases (dependency, atrisk youth, child-in-need of service), civil RALJ, and tax filings that don't require judicial resources ("matters filed with clerk"). Please check the Appendix for the cause codes in the "General Civil" category.

Table 5. Age of Pending Cases

	Age of Pending Cases and # of Cases in Each Age Interval								
Reporting Category	Q4/16	Q1/17	Q2/17	Q3/17	Q4/17	Q1/18	Q2/18	Q3/18*	
Criminal (excl. RALJ): # of Cases	3193	3116	3242	3201	3172	3048	3113	3247	
Age (days)									
Median (50 percentile)	111	115	106	117	119	124	114	124	
95 percentile	564	562	529	566	542	541	567	573	
# of Cases in Age Interval									
0 - 60 days (0 - 2 months)	964	993	1068	888	845	892	967	842	
61 - 120 days (3 - 4 months)	709	602	699	743	747	596	647	757	
121 - 180 days (5 - 6 months)	511	473	417	498	476	505	434	455	
181 - 270 days (7 - 9 months)	387	436	408	407	465	407	413	459	
> 270 days (> 9 months)	622	612	650	665	639	648	652	734	
General Civil: # of Cases	7752	7336	7338	7424	7167	7761	7991	8333	
Age (days)									
Median (50 percentile)	149	149	129	132	132	121	136	145	
95 percentile	514	520	506	527	510	481	492	502	
# of Cases in Age Interval									
0 - 120 days (0 - 4 months)	3270	3145	3515	3465	3315	3878	3673	3677	
121 - 240 days (5 - 8 months)	2095	1923	1692	1922	1782	1923	2168	790	
241 - 360 days (9 - 12 months)	1374	1283	1175	1059	1147	1121	1215	385	
361 - 540 days (13 - 18 months)	669	664	658	638	628	547	636	274	
541 - 720 days (19 - 24 months)	190	173	163	203	167	162	181	113	
> 720 days (> 24 months)	154	149	135	137	128	130	118	86	
Asbestos Cases (civil) (1) : # of Cases	46	42	39	36	36	53	35	33	
Age (days)	225	2.10	220	200	106	0.4	1.50	221	
Median (50 percentile)	235	249	330	390	436	81	172	251	
95 percentile	1013	652	652	549	641	614	705	797	
# of Cases in Age Interval 0 - 120 days (0 - 4 months)	0	7	2	(	7	31	9	7	
121 - 240 days (5 - 8 months)	8 17	12	2 7	6 4	7 5	9	13	6	
241 - 360 days (9 - 12 months)	8	13	16	3	5	1	4	10	
361 - 540 days (13 - 18 months)	4	5	12	21	13	6	4	5	
541 - 720 days (19 - 24 months)	6	4	2	1	5	5	1	2	
> 720 days (> 24 months)	3	1	0	1	1	1	0	3	
Domestic: # of Cases	4337	4386	4497	4585	4366	4547	4683	4886	
Age (days)	1007	1000				1017	.000		
Median (50 percentile)	129	123	113	118	136	130	121	125	
95 percentile	691	773	713	713	715	752	754	752	
# of Cases in Age Interval									
0 - 120 days (0 - 4 months)	2041	2149	2342	2296	2022	2172	2324	2361	
121 - 240 days (5 - 8 months)	1155	1132	1023	1200	1172	1145	1112	1298	
241 - 360 days (9 - 12 months)	641	584	561	510	624	648	625	606	
361 - 540 days (13 - 18 months)	227	212	262	264	242	243	264	279	
> 540 days (> 18 months)	273	309	309	315	306	339	358	342	
Probate: # of Cases	684	808	814	869	909	1027	1102	1161	
Age (days)									
Median (50 percentile)	377	343	387	416	378	402	418	465	
95 percentile	1362	1418	1507	1591	1608	1677	1746	1816	
# of Cases in Age Interval	ĺ								
0 - 120 days (0 - 4 months)	150	204	172	167	202	221	185	163	
121 - 240 days (5 - 8 months)	109	108	132	131	118	158	186	151	
241 - 360 days (9 - 12 months)	81	109	81	101	113	92	132	171	
361 - 540 days (13 - 18 months)	68	89	106	108	106	155	156	152	
> 540 days (> 18 months)	276	298	323	362	370	401	443	524	

Reflecting all documents received by 10/15/2018.

# Table 5 (cont.). Age of Pending Cases

		Age of P	ending Ca	ses and # o	f Cases in	Each Age l	Interval	
Reporting Category	Q4/16	Q1/17	Q2/17	Q3/17	Q4/17	Q1/18	Q2/18	Q3/18*
Guardianship: # of Cases	329	330	351	345	376	361	380	371
Age (days)								
Median (50 percentile)	83	86	86	102	89	111	104	124
95 percentile # of Cases in Age Interval	510	498	487	550	570	633	700	742
0 - 120 days (0 - 4 months)	189	189	211	189	218	187	199	180
121 - 240 days (5 - 8 months)	74	65	62	73	51	68	59	51
241 - 360 days (9 - 12 months)	28	39	37	28	41	29	40	53
361 - 540 days (13 - 18 months)	23	26	28	37	42	42	40	41
> 540 days (> 18 months)	15	11	13	18	24	35	42	46
Adoption: # of Cases	135	182	170	177	155	158	170	171
Age (days)								
Median (50 percentile)	116	88	110	88	126	135	118	129
95 percentile	600	471	562	513	557	598	650	607
# of Cases in Age Interval 0 - 120 days (0 - 4 months)	68	110	88	104	74	76	85	8
121 - 240 days (5 - 8 months)	31	31	36	31	37	41	26	30
241 - 360 days (9 - 12 months)	14	20	18	20	19	19	28	17
361 - 540 days (13 - 18 months)	14	16	18	14	17	12	19	32
> 540 days (> 18 months)	8	5	10	8	8	10	12	10
Paternity: # of Cases	253	260	266	241	245	224	252	256
Age (days)								
Median (50 percentile)	89	106	91	83	108	92	89	98
95 percentile	324	388	388	362	339	362	373	416
# of Cases in Age Interval	1.40	1.42	166	150	125	125	152	1.45
0 - 120 days (0 - 4 months) 121 - 240 days (5 - 8 months)	149 70	143 75	166 56	152 49	125 91	135 56	153 62	145 76
241 - 360 days (9 - 12 months)	23	26	27	27	19	21	24	18
361 - 540 days (13 - 18 months)	9	12	15	10	8	10	8	11
> 540 days (> 18 months)	2	4	2	3	2	2	5	6
ITA (civil commitment): # of Cases	60	78	148	141	126	186	191	310
Age (days)								
Median (50 percentile)	12	5	8	16	14	20	13	46
95 percentile	545	547	103	131	194	216	307	339
# of Cases in Age Interval	47	74	1.41	120	110	166	166	266
0 - 120 days (0 - 4 months) 121 - 240 days (5 - 8 months)	47 6	74 0	141 3	129 8	110 14	166 12	166 9	266 23
> 240 days (5 - 6 months)	7	4	4	4	2	8	16	21
Juv Dependency (DEP): # of Cases	300	345	353	321	357	392	406	411
Age (days)	200	5.6	000	<b>521</b>	551		100	
Median (50 percentile)	89	73	94	81	94	114	112	157
95 percentile	376	366	400	251	313	394	478	570
# of Cases in Age Interval								
0 - 60 days (0 - 2 months)	125	142	125	133	124	139	101	109
61 - 120 days (3 - 4 months)	71	80	95 50	76	94	69	113	74
121 - 180 days (5 - 6 months)	51	39	59	46	57	61	53	55
181 - 270 days (7 - 9 months) > 270 days (> 9 months)	28 25	48 36	26 48	53 13	44 38	62 61	44 95	44 129
Juv Termination (TER): # of Cases	128	148	175	171	196	189	209	231
Age (days)								
Median (50 percentile)	177	106	103	128	136	114	129	136
95 percentile	527	617	603	604	577	527	514	563
# of Cases in Age Interval								
0 - 60 days (0 - 2 months)	20	55	57	48	53	67	66	61
61 - 120 days (3 - 4 months)	34	21	43	32	41	30	35	42
121 - 180 days (5 - 6 months)	14	17	16	27	27	32	27	43
181 - 270 days (7 - 9 months)	30	10	15	28	29	15	35	28
> 270  days ( $> 9  months$ )	30	45	44	36	46	45	46	57

 $<sup>\</sup>ensuremath{^{*}}$  Reflecting all documents received by 10/15/2018.

# Table 5 (cont.). Age of Pending Cases

		Age of P	ending Cas	ses and # of	Cases in I	Each Age In	nterval	
Reporting Category	Q4/16	Q1/17	Q2/17	Q3/17	Q4/17	Q1/18	Q2/18	Q3/18*
Juv. ARY/CHINS/OTHER: # of								
Cases	86	103	120	81	102	120	130	128
Age (days)								
Median (50 percentile)	149	158	169	99	98	128	160	222
95 percentile	3905	3938	4012	405	497	587	678	770
# of Cases in Age Interval								
0 - 60 days (0 - 2 months)	23	30	30	32	30	36	24	24
61 - 120 days (3 - 4 months)	13	18	13	13	30	20	26	14
121 - 180 days (5 - 6 months)	14	10	24	9	14	21	20	7
181 - 270 days (7 - 9 months)	6	12	8	18	12	21	25	31
> 270 days (> 9 months)	30	33	45	9	16	22	35	52
Juvenile Truancy: # of Cases	1237	1389	1513	1395	1421	1899	2172	2017
Age (days)								
Median (50 percentile)	290	213	157	206	236	124	142	223
95 percentile	1334	1199	1139	961	662	713	577	661
# of Cases in Age Interval								
0 - 60 days (0 - 2 months)	173	369	276	167	355	569	411	15
61 - 120 days (3 - 4 months)	78	195	315	69	97	351	484	211
121 - 180 days (5 - 6 months)	85	125	249	316	116	240	445	404
181 - 270 days (7 - 9 months)	228	60	173	400	299	95	344	678
> 270 days (> 9 months)	673	640	500	443	554	644	488	709
Juvenile Offender: # of Cases	441	430	488	502	504	532	554	595
Age (days)								
Median (50 percentile)	98	91	85	88	96	91	95	94
95 percentile	628	646	745	806	821	636	522	486
# of Cases in Age Interval	1.10	166	100	170	160	105	200	100
0 - 60 days (0 - 2 months)	142	166	189	179	162	195	200	189
61 - 120 days (3 - 4 months) 121 - 180 days (5 - 6 months)	106 66	84 56	109 51	131 61	133 70	118 68	122 63	168 78
181 - 270 days (7 - 9 months)	45	43	38	38	57	64	69	53
> 270 days (7 - 9 months)	82	81	101	93	82	87	100	107
	107	108	129	129	132	124	111	118
Criminal RALJ: # of Cases	107	100	129	129	132	124	111	110
Age (days) Median (50 percentile)	208	183	115	163	196	189	191	192
95 percentile	639	183 694	718	810	196 894	189 947	1038	1130
# of Cases in Age Interval	039	054	/10	810	094	947	1036	1130
0 - 60 days (0 - 2 months)	17	23	36	19	21	19	20	25
61 - 120 days (3 - 4 months)	16	6	31	24	21	22	16	17
121 - 180 days (5 - 6 months)	11	25	7	30	16	21	17	12
181 - 270 days (7 - 9 months)	20	12	17	19	38	21	21	22
> 270 days (> 9 months)	43	42	38	37	36	41	37	42
Civil RALJ: # of Cases	31	26	31	36	41	35	38	37
Age (days)								
Median (50 percentile)	96	100	67	106	105	124	107	119
95 percentile	262	228	270	349	293	383	474	566
# of Cases in Age Interval		_						
0 - 60 days (0 - 2 months)	9	8	15	11	11	10	15	8
61 - 120 days (3 - 4 months)	11	11	5	11	12	7	5	11
121 - 180 days (5 - 6 months)	6	4	6	9	10	12	10	9
181 - 270 days (7 - 9 months)	4	3	4	2	5	4	4	4
> 270 days (> 9 months)	1	0	1	3	3	2	4	5

<sup>\*</sup> Reflecting all documents received by 10/15/2018.

 $Table\ 6.\ Seattle\ vs.\ Regional\ Justice\ Center\ (KNT):\ Filing,\ Resolution,\ Pending\ Caseload\ (\%)$ 

	Q3	/17	Q4	/17	Q1	/18	Q2	/18	Q3	3/18
	SEA	KNT								
Filings Total	64%	36%	63%	37%	63%	37%	64%	36%	64%	36%
(excl. filings with clerk)										
Criminal (excl. RALJ)	55%	45%	55%	45%	56%	44%	57%	43%	60%	40%
General Civil (excl. RALJ)	54%	46%	56%	44%	54%	46%	56%	44%	54%	46%
Domestic	61%	39%	59%	41%	60%	40%	59%	41%	62%	38%
Probate	75%	25%	76%	24%	75%	25%	75%	25%	77%	23%
Guardianship	66%	34%	63%	37%	56%	44%	66%	34%	60%	40%
Adoption	74%	26%	72%	28%	75%	25%	74%	26%	81%	19%
Paternity	47%	53%	31%	69%	45%	55%	46%	54%	46%	54%
ITA (civil commitment)	100%		100%		100%		100%		100%	
Juv. Dependency (DEP)	62%	38%	61%	39%	61%	39%	70%	30%	67%	33%
Juv. Termination (TER)	65%	35%	59%	41%	57%	43%	75%	25%	57%	43%
Juvenile ARY/CHINS/Other	49%	51%	48%	52%	51%	49%	44%	56%	47%	53%
Juvenile Truancy	97%	3%	44%	56%	48%	52%	50%	50%	27%	73%
Juvenile Offender	100%		100%		100%		100%		100%	
Criminal RALJ	69%	31%	94%	6%	87%	13%	92%	8%	82%	18%
Civil RALJ	36%	64%	90%	10%	93%	7%	88%	12%	100%	
Resolution Total	64%	36%	64%	36%	63%	37%	63%	37%	64%	36%
(excl. filings with clerk)										
Criminal (excl. RALJ)	58%	42%	55%	45%	58%	42%	58%	42%	57%	43%
General Civil (excl. RALJ)	56%	44%	55%	45%	54%	46%	55%	45%	56%	44%
Domestic	61%	39%	60%	40%	58%	42%	58%	42%	59%	41%
Probate	74%	26%	76%	24%	75%	25%	75%	25%	76%	24%
Guardianship	52%	48%	64%	36%	61%	39%	64%	36%	63%	37%
Adoption	70%	30%	75%	25%	69%	31%	80%	20%	76%	24%
Paternity	49%	51%	44%	56%	44%	56%	43%	57%	42%	58%
ITA (civil commitment)	100%		100%		100%		100%		100%	
Juv. Dependency (DEP)	64%	36%	63%	37%	55%	45%	61%	39%	71%	29%
Juv. Termination (TER)	68%	32%	59%	41%	54%	46%	60%	40%	70%	30%
Juvenile ARY/CHINS/Other	64%	36%	52%	48%	34%	64%	45%	55%	37%	63%
Juvenile Truancy	47%	53%	61%	39%	41%	59%	30%	70%	43%	57%
Juvenile Offender	100%		100%		100%		100%		100%	
Criminal RALJ	94%	6%	94%	6%	93%	7%	82%	18%	85%	15%
Civil RALJ	80%	20%	71%	29%	50%	50%	92%	8%	100%	
Pending Total	62%	38%	62%	38%	62%	38%	62%	38%	62%	38%
(excl. filings with clerk)										
Criminal (excl. RALJ)	55%	45%	56%	44%	55%	45%	54%	46%	55%	45%
General Civil (excl. RALJ)	65%	35%	66%	34%	64%	36%	64%	36%	62%	38%
Domestic	58%	42%	57%	43%	58%	42%	58%	42%	59%	41%
Probate	79%	21%	79%	21%	79%	21%	79%	21%	80%	20%
Guardianship	66%	34%	65%	35%	61%	39%	61%	39%	59%	41%
Adoption	73%	27%	70%	30%	75%	25%	72%	28%	75%	25%
Paternity	49%	51%	42%	58%	42%	58%	43%	57%	45%	55%
ITA (civil commitment)	100%	270/	100%	4007	100%	270	100%	2207	100%	2501
Juv. Dependency (DEP)	63%	37%	60%	40%	63%	37%	67%	33%	65%	35%
Juv. Termination (TER)	63%	37%	62%	38%	64%	36%	70%	30%	66%	34%
Juvenile ARY/CHINS/Other	46%	54%	45%	55%	54%	46%	53%	47%	57%	43%
Juvenile Truancy	53%	47%	47%	53%	48%	52%	51%	49%	52%	48%
Juvenile Offender	100%	110/	100%	100/	100%	120/	100%	007	100%	1007
Criminal RALJ	89%	11%	90%	10%	88%	12%	91%	9%	90%	10%
Civil RALJ	61%	39%	71%	29%	89%	11%	62%	38%	87%	13%

Reflecting all documents received by 10/15/201887%

Table 7. Quarterly Utilization of Pro Tem Judges/Commissioners (1)

Category	Q2/16	Q3/16	Q4/16	Q1/17	Q2/17	Q3/17	Q4/17	Q1/18	Q2/18	Q3/18*
Grand Total	1157	859	1732	924	1567	1657	2131	1149	2132	1362
Judge FTE Equivalent (3)	2.6	1.9	3.8	2.1	3.5	3.7	4.7	2.6	4.7	3.0
By Work Type										
Pro Tem Judge	191	134	436	166	322	456	307	139	357	164
Pro Tem Commissioner	966	725	1256	759	1245	1201	1824	1010	1775	1168
Unspecified	0	0	41	0	0	0	0	0	0	0
By Location										
КССН	394	346	840	344	604	864	953	498	822	731
MRJC	239	214	389	262	463	234	403	164	659	294
Juvenile	405	201	367	208	411	429	553	420	511	161
ITA	119	98	137	111	89	131	222	67	141	176
Other	0	0	0	7	0	0	0	0	0	0
By Calendar Type										
Criminal	50	55	130	36	68	120	74	15	63	24
Civil	0	0	0	0	0	0	0	0	0	0
Ex Parte	134	95	111	56	305	315	433	141	630	231
Family Law/Domestic	421	397	743	415	615	429	693	414	606	650
Dependency	251	120	250	150	236	320	367	174	327	107
Juvenile Offender	125	69	108	31	145	104	123	32	123	46
BECCA	29	13	10	26	30	6	63	214	61	8
ITA	119	98	137	111	89	131	222	67	141	176
Juvenile Drug Court	0	0	0	0	0	0	0	0	0	0
Family Treatment Court	0	0	0	0	0	0	0	0	0	0
Plea Calendar	4	11	157	79	67	167	122	80	145	111
Status/Non-Compliance	16	2	5	0	0	2	9	0	11	0
Other or Unspecified	9	0	82	20	12	65	26	13	26	9
By Reason	500	400	700	267	(20	002	1065	4.40	<b>520</b>	(21
Vacation Backfill	582	499	783	365	628	883	1065	448	738	621
Medical Backfill	213	223	302	159	184	171	281	138	197	137
Duty Time	189	89	166	208	437	204	200 59	280	470	320
Conference Coverage Congestion	134 29	24 14	0 235	0 99	0 318	21 380	59 527	14 149	37 264	0 57
Vacancy Coverage	29			99 84					426	
-	11	0 10	185 61	84 10	0	0	0	0 120	426 1	124 104
Other	11	10	01	10	0	0	0	120	I	104

<sup>(1)</sup> This table is based on the time sheet for compensation

Data for the most current quarter are incomplete at reporting time and will be updated in next quarterly report.

The statistics on Pro Tem judge/commissioner use provide information on the external help the court has obtained in order to handle the workload. The data are collected on the time sheet for compensation (therefore it does not include unpaid volunteering or visiting judges/commissioners). The database on Pro Tem judges/commissioners is managed by the Administrative Services Department (ASD) of King County Superior Court. The Pro Tem total hours presented in this section are provided quarterly by ASD.

<sup>(2)</sup> Judge FTE Equivalent = # of hours / [7.5 hours/day \* 20 days/month \* 3 months] = # of hours/450.

Table 8. Family Law Activity

	1ST QT	R, 2017	17 2ND QTR, 2017		3RD QTR, 2017		4TH QTR, 2017		1ST QTR, 2018		2ND QTR, 2018		3RD QTR, 2018		
SEATTLE	HRGS	ORDS	HRGS	ORDS	HRGS	ORDS	HRGS	ORDS	HRGS	ORDS	HRGS	ORDS	HRGS	ORDS	
FAM.LAW	447	1553	435	1483	440	1521	461	1539	443	1546	413	1592	426	1363	
DAILY AVG.	7	25	7	24	7	25	8	25	7	25	7	26	7	22	
PATERNITY	71	792	48	665	52	720	47	557	68	740	50	648	42	609	
DAILY AVG.	1	13	1	11	1	12	1	9	1	12	1	11	1	10	
DOM. VIOL.	229	576	224	627	264	736	229	618	209	594	212	674	252	722	
DAILY AVG.	4	9	4	10	4	12	4	10	3	10	3	11	4	12	
	1ST QT	R, 2017	2ND QTR, 2017 3RD QTF		ΓR, 2017	4TH QTR, 2017		1ST QTR, 2018		2ND QTR, 2018		3RD QTR, 2018			
KENT	HRGS	HRGS	HRGS	ORDS	HRGS	ORDS	HRGS	ORDS	HRGS	ORDS	HRGS	ORDS	HRGS	ORDS	
KLIVI	TITICO	Tirido	TITGO	ONDO	TITIGO	ONDO	TITICO	ONDO	TITICO	ONDO	TITIGO	ONDO	TITIGO	ONDO	
FAM.LAW	299	1209	334	1213	365	1249	339	1067	306	1069	352	1160	357	1173	
DAILY AVG.	5	20	5	20	6	20	6	17	5	18	6	19	6	19	
PATERNITY	61	699	57	685	58	591	50	480	59	632	53	600	61	564	
DAILY AVG.	1	11	1	11	1	10	1	8	1	10	1	10	1	9	
DOM. VIOL.	275	699	328	818	290	816	330	813	331	803	304	749	304	830	
DAILY AVG.	5	11	5	13	5	13	5	13	5	13	5	12	5	14	
	1ST QT	R, 2017	2ND QTR, 2017		3RD Q	3RD QTR, 2017		4TH QTR, 2017		1ST QTR, 2018		2ND QTR, 2018		3RD QTR, 2018	
SEA/KNT	HRGS	ORDS	HRGS	ORDS	HRGS	ORDS	HRGS	ORDS	HRGS	ORDS	HRGS	ORDS	HRGS	ORDS	
TOTAL	1382	5528	1426	5491	1469	5633	1456	5074	1416	5384	1384	5423	1442	5261	
DAILY AVG.	23	91	23	90	24	92	24	83	23	88	23	89	24	86	

The statistics on family law and Ex Parte activity are obtained directly from SCOMIS using the appropriate docket codes.

Table 9. Ex Parte Activity

	000 070 0047		4TH OTD 0047		107.07	D 0040	OND OT	D 0040	3RD QTR, 2018	
	3RD QTR, 2017		4TH QTR, 2017		1ST QTR, 2018		2ND QTR, 2018			
	HRGS	ORDS	HRGS	ORDS	HRGS	ORDS	HRGS	ORDS	HRGS	ORDS
SEATTLE										
ADOP/PAT	61	266	87	367	50	248	68	297	54	257
DOM. VIOL.	12	351	5	311	11	317	18	371	15	418
OTH. CIVIL	274	604	292	603	258	560	261	533	233	502
DOMESTIC	313	1643	375	1861	342	1721	411	1823	405	1840
PROB/GDN	691	1856	654	1758	656	1849	678	1913	631	1705
SUBTOTAL	1351	4720	1413	4900	1317	4695	1436	4937	1338	4722
DAILY AVG.	22	77	23	80	22	77	24	81	22	77
SEATTLE MAIL-IN										
ADOP/PAT		0		1		30		1		0
DOM. VIOL.		0		0		0		0		1
OTH. CIVIL		84		96		103		65		72
DOMESTIC		15		9		12		19		12
PROB/GDN		59		68		88		54		87
SUBTOTAL		158		174		233		139		172
DAILY AVG.		3		3		4		2		3
KENT										
ADOP/PAT	42	120	38	121	30	131	23	88	22	87
DOM. VIOL.	3	561	2	502	8	508	4	546	7	610
OTH. CIVIL	290	610	145	587	122	505	122	511	131	488
DOMESTIC	397	1287	343	1274	377	1393	449	1485	412	1322
PROB/GDN	409	601	238	582	244	524	236	578	217	429
SUBTOTAL	1141	3179	766	3066	781	3061	834	3208	789	2936
DAILY AVG.	19	52	13	50	13	50	14	53	13	48
KENT MAIL-IN										
ADOP/PAT		0		0		0		1		0
DOM. VIOL.		0		0		1		0		0
OTH. CIVIL		2		14		5		5		4
DOMESTIC		2		4		7		7		3
PROB/GDN		23		22		33		33		29
SUBTOTAL		27		40		46		46		36
DAILY AVG.		0		1		1		1		1
ALL SEA AND KENT										
TOTAL	2492	8085	2179	8181	2098	8036	2270	8331	2127	7867
AVERAGE	41	133	36	134	34	132	37	137	35	129

Note: Statistical report on Ex Parte via Clerk commenced in January 2009 and discontinued in 2016 when technology in Efling allows orders being electronically signed by judicial officers without a department designation.

# Appendix Glossary and Definition

#### General Definition

#### Active Status

A case is active if it is not on suspense status (see Suspense Status).

#### Case

A case is defined as a filing with an assigned case number (or a case number plus a defendant connection code in pre-1990 criminal filings).

#### Completion

A case is completed when dispositive document is filed with the court following resolution.

#### Jury Trial

A hearing is reported as a jury trial if the jury is impaneled.

#### New Case

A new case is an original filing with new case number assigned.

#### Non-Jury Trial

A hearing is reported as a non-jury trial if an opening statement is made, waived, or reserved. A juvenile fact finding hearings is reported as a non-jury trial.

#### **Pending Case**

A case is defined as pending if it is unresolved and active (not in suspense).

#### Reactivated Case

A case returns to active status from suspense status during the reporting period.

## Re-opened Cases

A case is re-opened if it has been previously completed but returns to the court for supplement or change of the original case resolution. A re-opened case does not have a new case number. Only resolved cases can be "re-opened". (Note: measurement not available as of July 1996. SCOMIS capacity may exist after conversion to DB2 in the future).

#### Resolution

A case is resolved if all issues in the complaint are fully adjudicated.

#### Suspended Case

A case is placed in suspense status from active status during the reporting period.

#### Suspense Status

A case is on suspense status if it is on warrant, appeal, stay, mediation, arbitration ("Deferred Prosecution" is not a suspense status, but is treated as a resolution).

#### Trial

A hearing set before a judge or jury in which all the issues in the case are meant to be resolved . A trial normally includes opening statements to the court or jury stating what the evidence will show, introduction of witnesses and exhibits for direct and cross examination, final arguments to the court or jury in which counsel argue both the evidence and the law, and judgment by the court or jury stating what the facts of the case are and what law applies to the facts. In a jury case, it also includes the selection of the jury. A trial can be held

for one or more cases. A single trial may be held to adjudicate more than one case (as defined above).

#### Post-resolution Modifications

In this report, we also report the post-resolution modifications for case type 3 (domestic) and 5 (paternity). These numbers are based on the tracks (DMOD and DTBA) opened after the original resolution date (i.e., if the track beginning date is after the resolution date).

# **Section I. Filing Activity**

#### Additional Filings with Clerk

Filings with clerk without assigning a SCOMIS case number. This reporting category consists of search warrants, wire taps, extradition, oaths and orders pertaining to Pro Tem judge/commissioners/Court

Reporters/Bailiffs, and other "non-case" filings as recorded under 12050 system.

#### Annual Filings

Total number of new case filings during the calendar year (January 1 to December 31).

#### **Adoption Cases**

This reporting category includes the following "cause-of-action" codes within SCOMIS case type 5:

Relinquishment (REL)

Termination of Parent/Child Relationship (TER)

Adoption (ADP)

Miscellaneous (MSC)

Name Change - Confidential (CHN)

Initial Pre-Placement Report Filed with Clerk (PPR)

#### General Civil Cases

"General Civil" cases include all civil matters other than Domestic, Probate, Guardianship, Adoption, Paternity and appeals from courts of limited jurisdiction and "Matters Filed with Clerk". "Genera civil" cases include small claims as identified by the "Small Claim Track". This reporting category includes the following "cause-of-action" codes within SCOMIS case type 2:

Administrative Law Review (ALR)

Change of Name - Non-Confidential (CHN)

Collection (COL)

Commercial (COM)

Condemnation (CON)

Domestic Violence Protection (DVP)

Emancipation of Minor (EOM)

Foreclosure (FOR)

Civil Harassment (HAR)

Injunction (INJ)

Other Malpractice (MAL)

Medical Malpractice (MED)

Meretricious Relationship (MER)

Malicious Harassment (MHA)

Miscellaneous (MSC)

 $Minor\ Settlement\ (MST)\ -\ as\ of\ 10/1/96,\ under\ Guardianship$ 

Petition of Civil Commitment- Sexual Predator (PCC)

Property Fairness (PFA)

Personal Injury (PIN)

Property Damage (PRP)

Quiet Title (QTI)

Small Claims (LCA/LCI on "Small Claim Track")

Seizure of Property from the Commission of a Crime (SPC)

Seizure of Property Resulting from a Crime (SPR)

Tort Motor Vehicle (TMV)

Tort Other (TTO)

Unlawful Detainer (UND)

Wrongful Death (WDE)

Writ of Habeas Corpus (WHC)

Miscellaneous Writ (WMW)

Writ of Mandamus (WRM)

Writ of Restitution (WRR)

Writ of Review (WRV)

#### Civil RALJ Cases

Civil appeals from courts of limited jurisdiction (excluding small claims as identified by the "Small Claim Track"). Civil RALJ includes the following "cause-of-action" reporting categories:

Lower Court Appeal - Civil and "Not a Small Claim" Lower Court Appeal - Infraction and "Not a Small Claim"

Note: The Civil RALJ cases are determined based on both SCOMIS "cause-of-action" code (LCA and LCI) within SCOMIS case type 2 and the "Small Claim Track".

# Criminal Cases (excl. RALJ)

Adult criminal cases, excluding appeals from courts of limited jurisdiction. This reporting category includes the following crime categories within SCOMIS case type 1:

Homicide

Sex Crime

Robbery

Assault

Theft/Burglary

Motor Vehicle Theft

Controlled Substance

Other Felony

Others (Misdemeanor, Non-charge Case)

#### Criminal RALJ Cases

Criminal appeals from courts of limited jurisdiction. This reporting category includes all SCOMIS case type 1 cases that have an appeal from lower court field of "Yes".

# Domestic Cases

This reporting category includes the following "cause-of-action" codes within SCOMIS case type 3:

Annulment - Invalidity (INV)

Child Custody (CUS)

Dissolution With Children Of The Marriage (DIC)

Dissolution With No Children Of The Marriage (DIN)

Dissolution of Domestic Partnership – With Children (DPC)

Dissolution of Domestic Partnership – With No Children (DPN)

Foreign Judgment (FJU)

 $Invalidity-Domestic\ Partnership\ (INP)$ 

Mandatory Wage Assignment (MWA)

Miscellaneous (MSC)

Modification (MOD)

Modification - Support Only (MDS)

Out-Of-State Child Custody (OSC) Parenting Plan / Child Support (PPS)

Reciprocal, Respondent In-County (RIC)

Reciprocal, Respondent Out-of-County (ROC)

Legal Separation (SEP)

Legal Separation - Domestic Partnership (SPD)

#### Guardianship Cases

This reporting category includes the following "cause-of-action" codes within SCOMIS case type 4:

Guardianship/Estate (G/E)

Guardianship (GND)

Limited Guardianship (LGD)

Minor Settlement (MST)

#### Juvenile ARY/CHINS Cases

Juvenile dependency cases, excluding truancy cases and DEP cause code. This reporting category includes following "cause-of-action" codes within SCOMIS case type 7:

Alternative Residential Placement (ARP)

At-Risk Youth (ARY)

Child in Need of Service (CNS)

# Juvenile Dependency Cases

This reporting category includes following "cause-of-action" codes within SCOMIS case type 7:

Dependency (DEP)

Termination (TER)

Developmental Disability (DDP)

Guardianship Foster Children (GFC)

Reinstatement of Parental Rights (RPR)

Extension of Foster Care (EFC)

Relative Visitation (RVS)

# Juvenile Offender Cases

This reporting category includes the following crime categories in SCOMIS case type 8:

Homicide

Sex Crime

Robbery

Assault

Theft/Burglary

Motor Vehicle Theft

Controlled Substance

Other Felony

Others (Misdemeanor, Non-charge Case)

#### Juvenile Truancy Cases

Mandatory truancy filings started on 10/01/1995. This reporting category includes the following "cause-of-action" code within SCOMIS case type 7:

Truancy (TRU)

# Matters Filed with Clerk

Filings with clerk (case numbers assigned), but requiring little or no judicial action. This reporting category includes the following "cause-of-action" codes within SCOMIS case type 2.

Abstract of Judgment (ABJ)

Foreign Judgment (FJU)

Tax Warrant (TAX)

Transcripts of Judgment (TRJ)

# ITA (civil commitment) Cases

This reporting category includes all "cause-of-action" codes within SCOMIS case type 6:

Alcoholic Treatment (ALT)

Mental Illness - Adult (MI)

Mental Illness - Juvenile (MIJ)

Mental Illness - Family (MIF)

#### Paternity Cases

This reporting category includes the following "cause-of-action" codes within SCOMIS case type 5:

Modification (MOD)

Paternity (PAT)

Paternity/URESA/UIFSA (PUR)

# **Probate Cases**

This reporting category includes the following "cause-of-action" codes within SCOMIS case type 4:

Absentee (ABS)

Disclaimer (DSC)

Estate (EST)

Foreign Will (FNW)

Miscellaneous (MSC)

Non-Probate Notice to Creditors (NNC)

Will Only (WLL)

#### **Total Cases**

New cases with case numbers assigned, excluding "Matters Filed with Clerk" and "Additional Filings with Clerk".

#### Year-to-Date Filings

Total number of new filings since the beginning of calendar year (January 1) to the end of reporting period.

## **Section II. Resolution Category**

#### Adoption - Resolved by Trial

Court Decision after Non-Jury Trial (CDAT)

#### Adoption - Uncontested

Consolidated Case (CONS) Uncontested Resolution (UNDS)

#### Adoption - Settlement/Dismissal

Closed by Court Order after a Hearing (CLCO)
Dismissal without Trial (DSM)
Dismissal after Non-Jury Trial Commencement (DAT)
Settled after Non-Jury Trial Commencement (SAT)
Settled by Parties/Agreed Judgment (STPR)

# Adoption - Closure by Clerk

Dismissal/Closure by Clerk (DSCK)

#### Adoption - Others

Change of Venue/Jurisdiction (CHV) Other Non-specified Resolutions

#### Civil - Resolved by Jury Trial

Jury Verdict after Trial (JVAT)

#### Civil - Resolved by Non-Jury Trial

Court Decision after Non-Jury Trial (CDAT)

#### Civil - Summary Judgment

Summary Judgment (SMJG)

# Civil - Default/Uncontested

Consolidated Case (CONS)
Default Judgment (DFJG)
Uncontested Resolution (UNDS)

#### Civil - Arbitration

Settle by Arbitration (ARBA)

#### Civil - Settlement/Dismissal

Closed by Court Order after a Hearing (CLCO)
Dismissal after Non-Jury Trial (DAT)
Dismissal after Jury Trial (DJT)
Dismissal (DSM)
Settled after Non-Jury Trial Commencement (SAT)
Settled after Jury Trial Commencement (SJT)
Settled by Parties/Agreed Judgment (STPR)

#### Civil - Closure by Clerk

Dismissal/Closure by Clerk (DSCK)

# Civil - Others

Transferred to Federal bankruptcy Court (BANK) Change of Venue/Jurisdiction (CHV) Other Non-specified Resolutions

## Civil RALJ - RALJ Decision

Court Decision to Affirm Appeal/review (CDTA) Court Decision to Modify Appeal/Review (CDTM) Court Decision to Reverse Appeal/review (CDTR)

#### Civil RALJ - Dismissal

Dismissal and Remand of Appeal/Review (DSRM)

#### Civil RALJ - Others

Other Non-specified Resolutions

#### Comparison with Court Standard

Percentage of cases actually falling within the Court's standard benchmark.

#### Court Standard

Benchmarks set by a state advisory committee and adopted by the court indicating percentage of cases to be resolved at certain age (in months, 1 month = 30 days as used in the Advisory Case Processing Time Standard as published in the Court Rule).

Court standard is based on timelines as suggested by State Advisory Committee. For a case type with no time standard, the standard for a similar case type is adopted if appropriate.

Criminal: 90% by 4 months, 98% by 6 months, 100% by 9 months.

Civil: 90% by 12 months, 98% by 18 months, 100% by 24 months.

Domestic: 90% by 8 months, 98% by 10 months, 100% by 14 months.

Probate/Guardianship: 90% by 8 months, 98% by 18 months, 100% by 36 months.

Adoption/Paternity: 90% by 8 months, 98% by 10 months, 100% by 14 months.

Mental Illness/Juvenile Truancy: No standard yet.

Juvenile Dependency: 90% by 8 months, 98% by 10 months, 100% by 14 months.

Juvenile Offender: 90% by 4 months, 98% by 6 months, 100% by 9 months.

Criminal RALJ/Civil RALJ: 90% by 4 months, 98% by 5 months, 100% by 6 months.

## Criminal - Resolved by Jury Trial

Acquittal by Jury (AQJV) Convicted - Jury Verdict after Trial (CVJV)

#### Criminal - Resolved by Non-Jury Trial

Acquittal by Court (AQCT)

Convicted - Court Decision after Non-Jury Trial (CVCT)

#### Criminal - Resolved by Guilty Plea

Guilty Plea (GP)

Guilty Plea after Non-Jury Trial Commencement (GPAT) Guilty Plea after Jury Trial Commencement (GPJT)

#### Criminal - Dismissal

Dismissal after Non-Jury Trial Commencement (DAT) Dismissal after Jury Trial Commencement (DJT) Dismissal (DSM)

#### Criminal - Others

Change of Venue (CHV) Consolidated Case (CONS)

Continued Order of Prosecution with Completion (CTOP)\*

Deferred Prosecution (DFPD)

Dismissal/Closure by Clerk (DSCK)

Governor's warrant (GW)

Not Guilty by Reason of Insanity (NGRI)

Uncontested Resolution (UNDS)

Waiver of Extradition (WE)

Other Non-specified Resolutions

\* Note: For adult criminal cases, "CTOP" does not necessarily constitute resolution. An adult criminal case with a "CTOP" as resolution code is counted as a resolved case only if a completion code exists along with the "CTOP". If the resolution code is CTOP and there is no completion code, then the case is treated as unresolved. The primary reason for combining "CTOP" with a completion code is to determine resolution for drug court cases (CTOP is entered in the SCOMIS resolution field as soon as a defendant enrolls in

Drug Court). This rule on "CTOP" applies to adult criminal cases only.

#### Criminal RALJ - RALJ Decision

Court Decision to Affirm Appeal/review (CDTA) Court Decision to Modify Appeal/Review (CDTM) Court Decision to Reverse Appeal/review (CDTR)

#### Criminal RALJ - Dismissal

Dismissal and Remand of Appeal/Review (DSRM)

#### Criminal RALI - Others

Other Non-specified Resolutions

#### Domestic - Resolved by Trial

Court Decision after Non-Jury Trial (CDAT)

#### Domestic - Default/Uncontested

Consolidated Case (CONS)
Default Judgment (DFJG)
Uncontested Resolution (UNDS)

#### Domestic - Settlement/Dismissal

Settled by Arbitration (ARBA) Closed by Court Order after a Hearing (CLCO) Dismissal after Non-Jury Trial Commencement (DAT) Dismissal (DSM) Settled after Non-Jury Trial Commencement (SAT) Settled by Parties/Agreed Judgment (STPR)

#### Domestic - Closure by Clerk

Dismissal/Closure by Clerk (DSCK)

#### Domestic - Others

Change of Venue/Jurisdiction (CHV) Summary Judgment (SMJG) Other Non-specified Resolutions

#### Guardianship - Guardian Appointed

Guardian Appointed (PRGA)

#### Guardianship - Dismissal

Closed by Court Order after a Hearing (CLCO) Dismissal (DSM)

#### Guardianship - Closure by Clerk

Dismissal/Closure by Clerk (DSCK)

#### Guardianship - Others

Change of Venue/Jurisdiction (CHV) Consolidated Case (CONS) Uncontested Resolution (UNDS) Other Non-specified Resolutions

# Juvenile Dependency - Finding of Dependency

Approved Petition (APP)

## Juvenile Dependency - Dismissal

Dismissal (DSM)

#### Juvenile Dependency - Others

Change of Venue/Jurisdiction (CHV) Consolidated Case (CONS) Transfer of Jurisdiction (TRJU) Other Non-specified Resolutions

# Juvenile Offender - Resolved by Trial

Acquittal by Court (AQCT)

Convicted - Court Decision after Adjudicatory Hearing (CVCT)

#### Juvenile Offender - Resolved by Guilty Plea

Guilty Plea before Adjudicatory Hearing Commencement

Guilty Plea after Adjudicatory Hearing Commencement (GPAT)

#### Juvenile Offender - Dismissal

Dismissal after Adjudicatory Hearing Commencement (DAT)

Dismissal (DSM)

# Juvenile Offender - Others

Change of venue (CHV)
Dismissal/Closure by Clerk (DSCK)
Consolidated Case (CONS)

Continued Prosecution (CTOP) Decline of Jurisdiction (DECL) Uncontested Resolution (UNDS) Other Non-specified Resolutions

# Juvenile Truancy - Finding of Truancy

Approved Petition (APP)

#### Juvenile Truancy - Dismissal

Dismissal (DSM)

#### Juvenile Truancy - Others

Change of Venue (CHV)
Consolidated Case (CONS)
Transfer of Jurisdiction (TRJU)
Other Non-specified Resolutions

#### ITA - Court Decision to Commit

Court Decision to Commit (CDTC)

# ITA - Closed by Court

Closed by Court (CLCO)

#### ITA - Dismissal

Dismissal (DSM)

#### ITA - Others

Change of Venue/Jurisdiction (CHV) Uncontested Resolution (UNDS) Other Non-specified Resolutions

# Paternity - Resolved by Trial

Court Decision after Non-Jury Trial (CDAT)

#### Paternity - Summary Judgment

Summary Judgment (SMJG)

#### Paternity - Default/Uncontested

Consolidated Case (CONS) Default Judgment (DFJG) Uncontested Resolution (UNDS)

#### Paternity - Settlement/Dismissal

Settled by Arbitration (ARBA)
Closed by Court Order after a Hearing (CLCO)
Dismissal after Non-Jury Trial Commencement (DAT)
Dismissal (DSM)
Settled after Non-Jury Trial Commencement (SAT)
Settled by Partied/Agreed Judgment (STPR)

#### Paternity - Closure by Clerk

Dismissal/Closure by Clerk (DSCK)

# Paternity - Others

Change of Venue (CHV)
Other Non-specified Resolutions

# Percentile

Percent of cases resolved at a given age. For example, if resolved cases had a 98 percentile of 12 months, it means that 98% of the cases were resolved within the age of 12 months, or conversely 2% of the cases were resolved after 12 months, not counting suspense time.

### Probate - Personal Representative Appointed

Non-Intervention Probate (NIP)
Personal Representative Appointed (PRGA)

#### Probate - Dismissal

Closed by Court Order after a Hearing (CLCO) Dismissal (DSM)

#### Probate - Closure by Clerk

Dismissal/Closure by Clerk (DSCK)

#### Probate - Others

Change of Venue (CHV) Consolidated Case (CONS) Uncontested Resolution (UNDS) Other Non-specified Resolutions

# **Section III. Pending Caseload**

#### Adjustment

Adjustment made because of vacating of resolutions, or change in suspense status between two reporting period.

#### **End Pending**

Total number of pending cases at the end of reporting period.

#### **Previous Pending**

Total number of pending cases at the beginning of reporting period.

#### Resolution Rate

Resolution rate is defined as the ratio of number of resolutions to number of new filings (i.e., number of resolutions divided by number of new filings) during the reporting period. The resolution rate measures the relative pace of resolution in relation to the pace of new filings. A resolution rate of greater than 1 indicates the number of resolutions exceeds the number of new filings.

#### On-review Status

Cases that have been resolved (post-resolution) but still need court resources for periodic review and other remaining outstanding issues.

Probate (EST), Paternity (PAT) and Dependency (DEP): Resolved and not completed (paternity or dependency established, but outstanding issues remain).

Guardianship (GDN,LGD,G/E): Resolved and on tracks of G1,G2,G3,GE or GD; Minor Settlement (MST): Resolved with a future hearing date.

#### Section IV. Age of Pending Cases

#### Case Age

The age of a case is the time (number of days) since the filing date, less any suspense time if applicable.

#### Median Age

The median age is the time that 50% of the cases are under and 50% are above the given age. For example, if pending cases have a median age of 12 months, it means that 50% of the pending cases are within the age of 12 months, and 50% of pending cases are over 12 months. The median age is more robust to cases with extreme age values than the average age.

#### Suspense Time

Time (days) that a case is on suspense status before its resolution. If a case has more than one suspense between filing and resolution, the suspense time is the total from all suspense. Time on suspense status after resolution (e.g., appeals) is not counted.

# **Backlogged Cases**

Active pending cases with an age exceeding the court-adopted time standard for each specific case type (recommended by the State Advisory Committee, see definition for *Court Standard*).