AFFORDABLE CARE ACT IN KING COUNTY: HEALTH INSURANCE COVERAGE INCREASES + = 4 = 4 = 4 = 2?



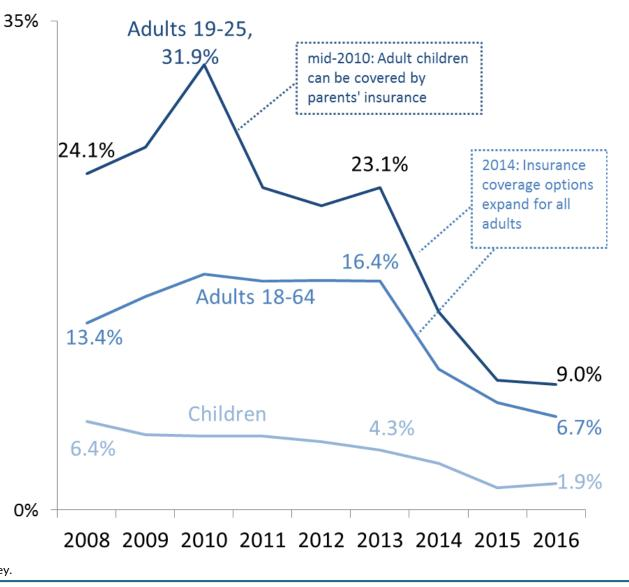
- After Medicaid expansion and the launch of the WA Healthplanfinder health exchange in October, 2013, health insurance in King County increased for:
 - all age groups,
 - all income levels,
 - all races/ethnicities,
 - adults that were employed or unemployed.
- The percent of children without health insurance fell to 1.9% in 2016.
 - About 8,600 King County children currently remain uninsured.
- The percent without health insurance, among working age adults, fell to 6.7% in 2016.
 - About 95,000 working age adults remain uninsured.
- Disparities remain by race and place.
- We will continue to monitor these trends, which may change quickly as federal and state policies change.

The Affordable Care Act was designed to promote health equity, better health overall, and lower costs.

The first step for King County is to ensure that adults and children have health insurance.

Large declines in percent uninsured continue for all age groups

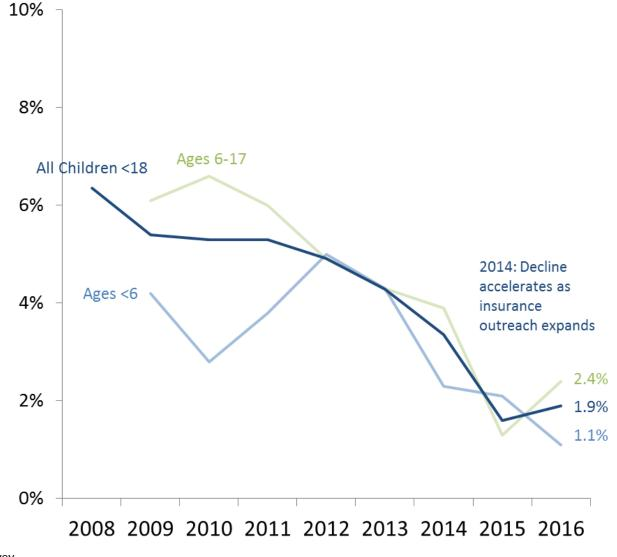
- In 2013, 12% of King County children and adults of <u>all ages</u> did not have health insurance.
- By 2016, only 5% of King County residents of <u>all</u> <u>ages</u> did not have health insurance.



Data Source: US Census Bureau, American Community Survey.

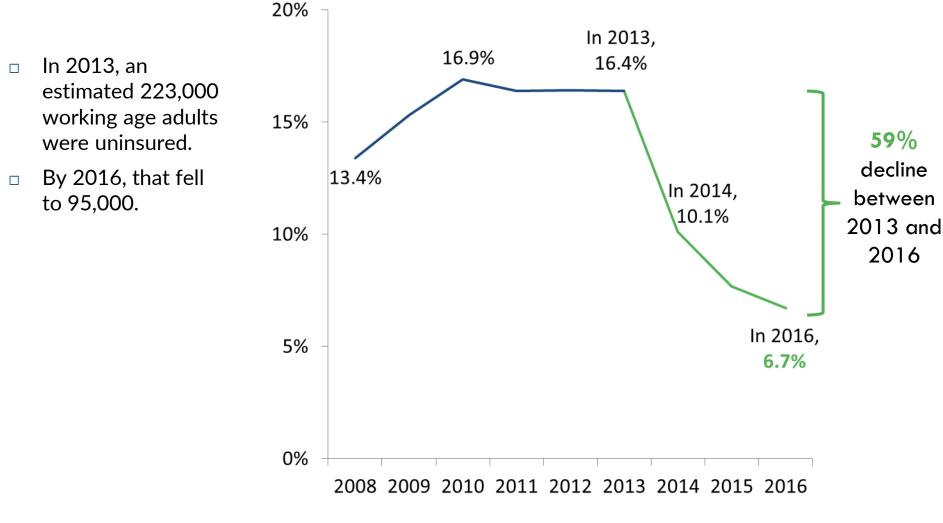
Children: Large declines in percent uninsured, falling to historic lows

- In 2013, an estimated 6,000 young children under age 6 and 12,000 school-age children (ages 6-17) were uninsured.
- By 2016, that fell to 1,600 young children and 7,000 school-age children without health insurance.
- Among school-age children, percent uninsured was higher in 2016 than in 2015. We will monitor this for future trends.



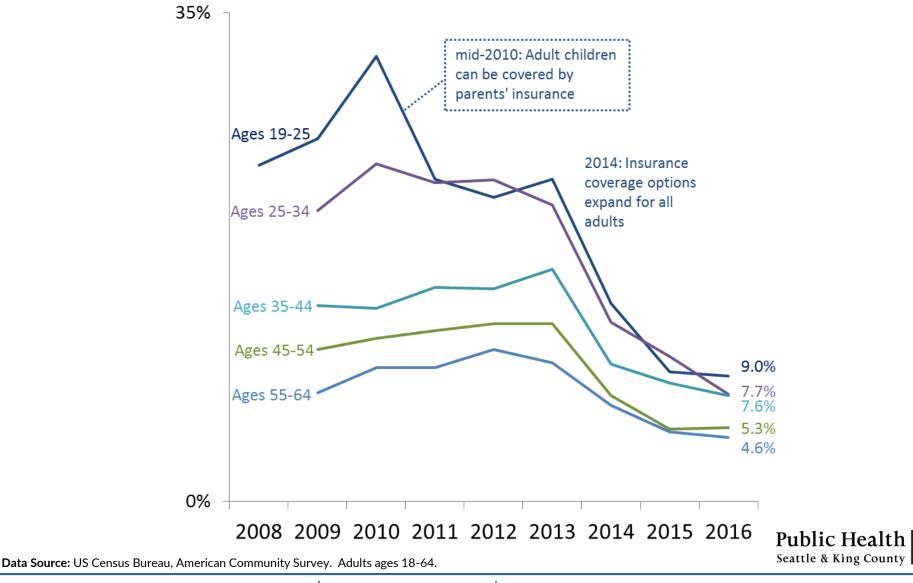
Data Source: US Census Bureau, American Community Survey.

Uninsurance declines for King County working-age adults...



Data Source: US Census Bureau, American Community Survey. See wording of question in Appendix.

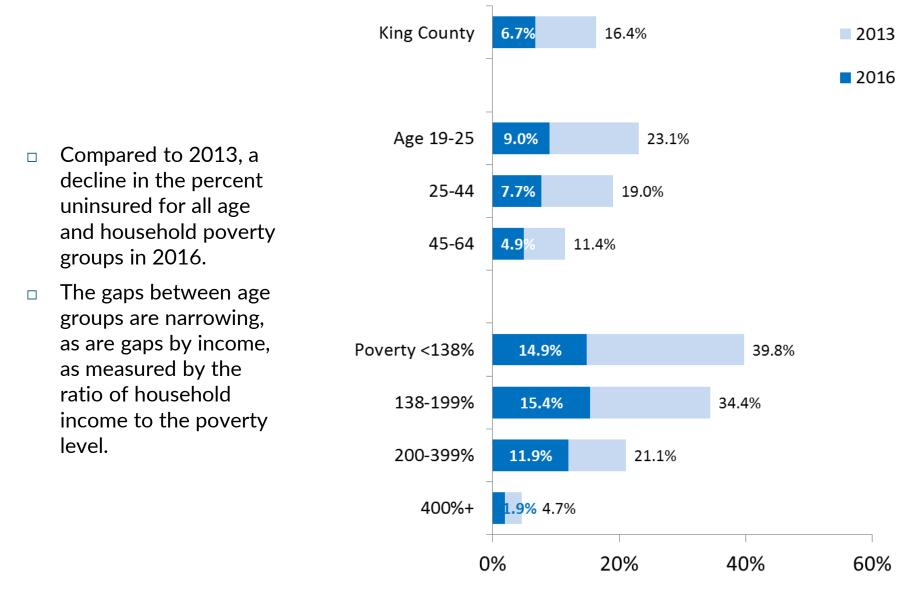
Assessment, Policy Development & Evaluation The ACA in King County October 2017



Assessment, Policy Development & Evaluation The ACA in King County October 2017

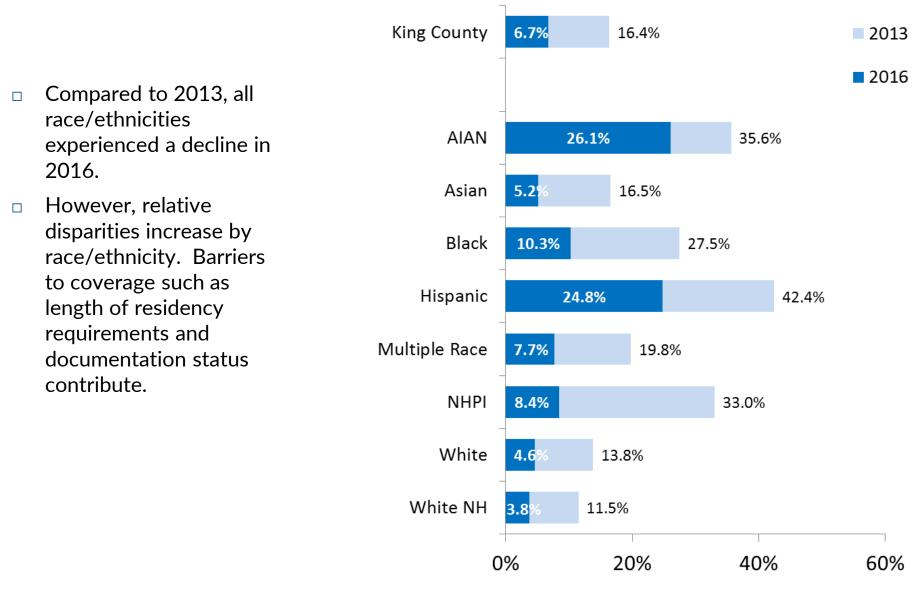
E

Adults by age and poverty: Percent uninsured <u>continues to fall</u> across King County in 2016



Data Source: US Census Bureau, American Community Survey. Adults ages 18-64. In 2016, for a family of four the federal poverty guideline was \$24,300.

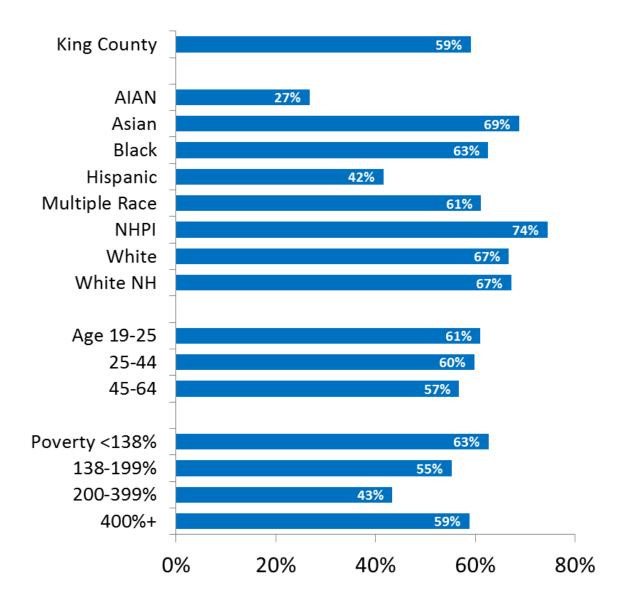
Adults by race/ethnicity: Percent uninsured continues to fall across King County in 2016



Data Source: US Census Bureau, American Community Survey. Adults ages 18-64.

Adults: Large percentage declines for most demographic groups from 2013 to 2016)

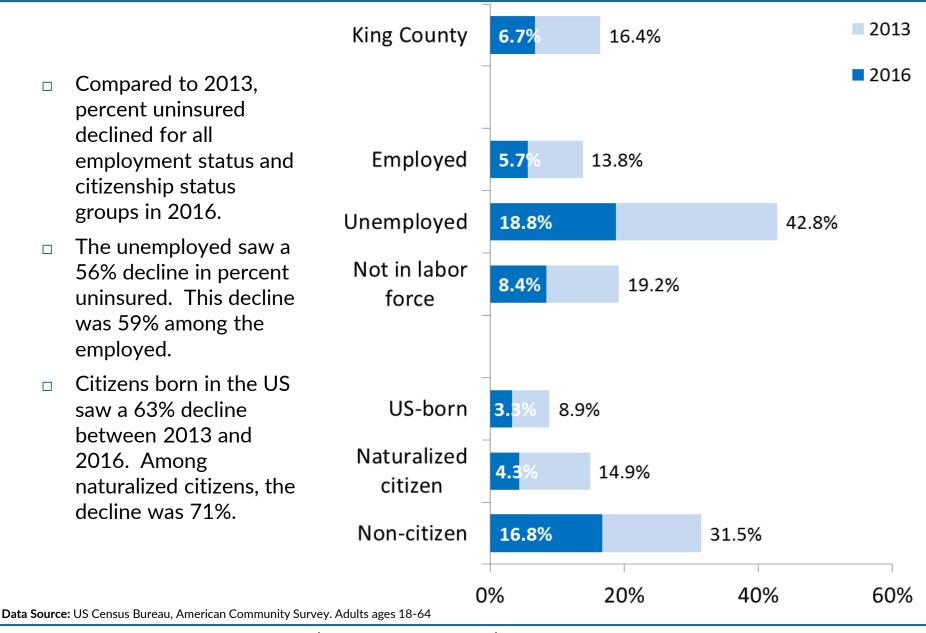
- King County experienced a 59% decline in the percent of working age adults who were uninsured between 2013 and 2016.
- Uninsurance declined by more than 60% for Asians, Blacks, Multiple Race, Native Hawaiian/Pacific Islander, and Whites.
- Adults potentially eligible for Medicaid expansion experienced the largest gains among all income levels.



Data Source: US Census Bureau, American Community Survey. Adults ages 18-64. Percentage decline compares 2013 to 2016.

Assessment, Policy Development & Evaluation The ACA in King County October 2017

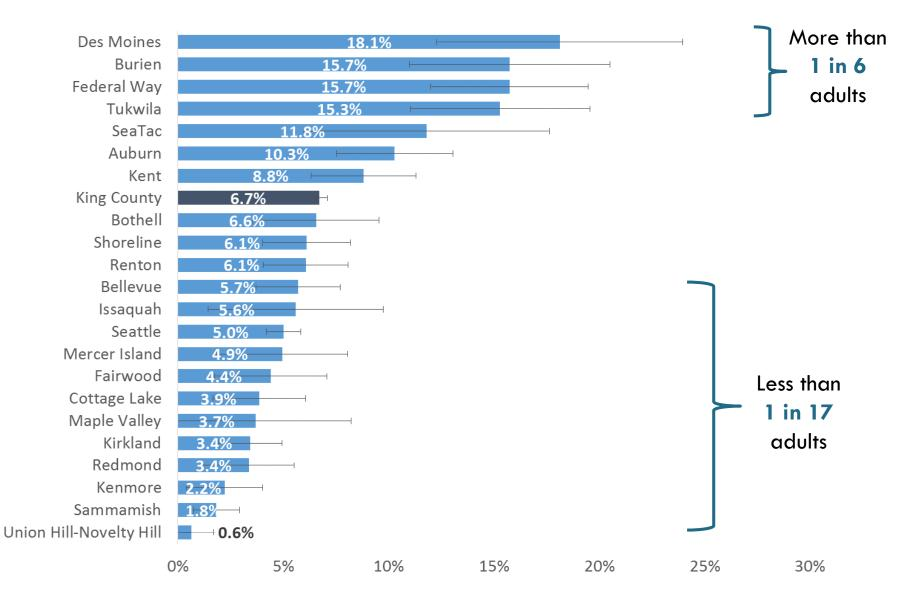
Adults: Citizens and unemployed see large declines



Assessment, Policy Development & Evaluation The ACA in King County October 2017

Large variations in lack of health insurance within King County areas remain...

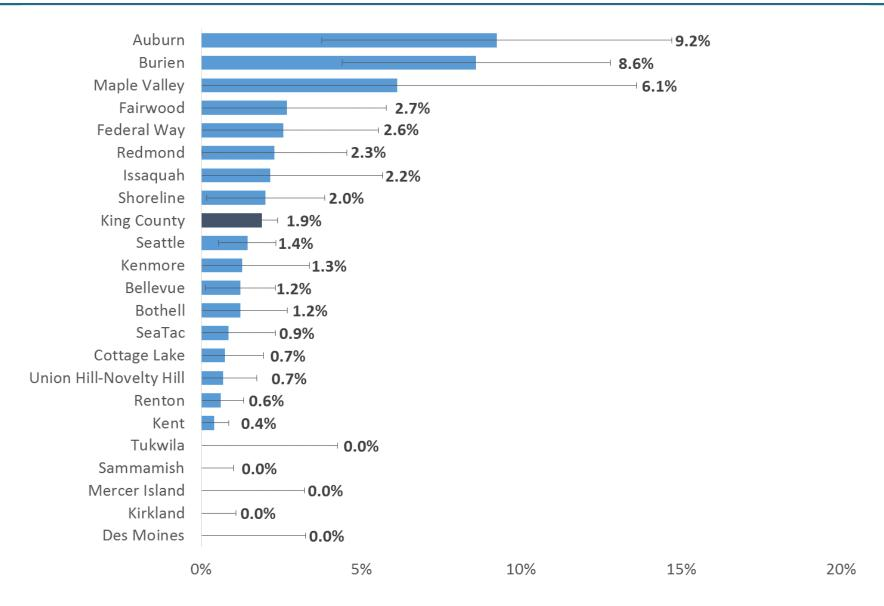
In some cities, **1 in 7 adults** do not have health insurance (2016)



Data Source: US Census Bureau, American Community Survey, 2016. Available for areas of 20,000 population or greater. 90% confidence intervals are shown. Adults 18-64.

Assessment, Policy Development & Evaluation | The ACA in King County | October 2017

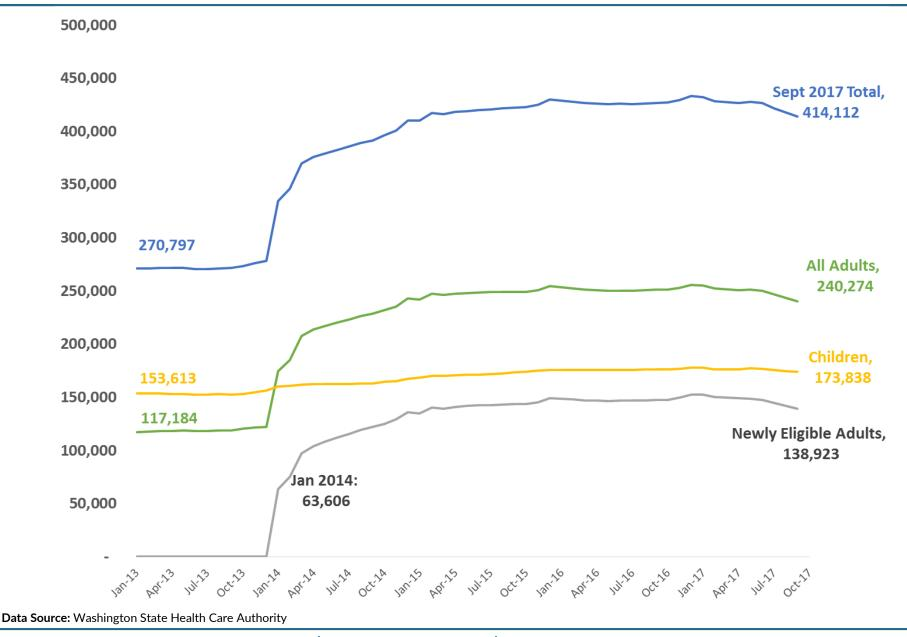
In some cities, many children still uninsured (2016)



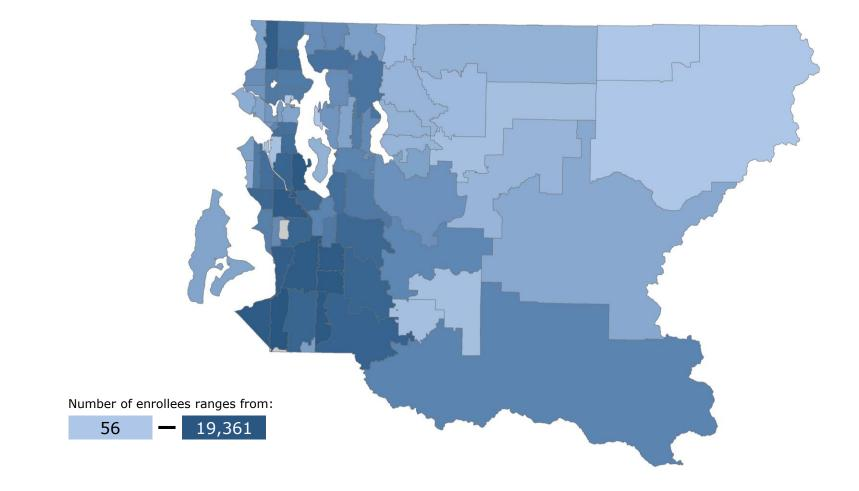
Data Source: US Census Bureau, American Community Survey, 2016. Available for areas of 20,000 population or greater. 90% confidence intervals are shown. Children <18.

Washington Apple Health or private insurance offered through Washington Healthplanfinder now covers **1 in 4** (almost half a million) people in King County

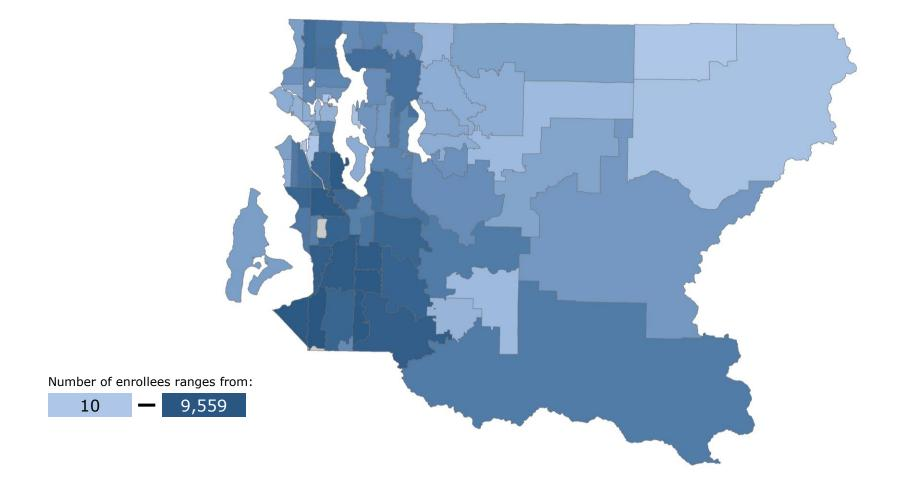
Medicaid covers **1 in 5 people** in King County



Assessment, Policy Development & Evaluation The ACA in King County October 2017



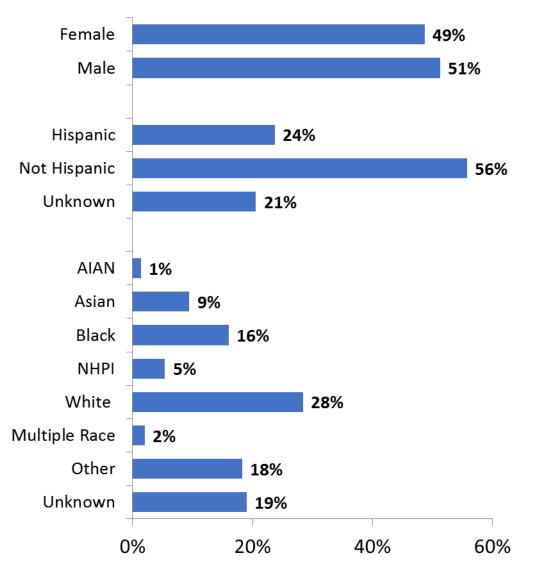
Data Source: Washington State Health Care Authority. All programs. Enrollees as of February 2017, by ZIP code.



Data Source: Washington State Health Care Authority. Enrollees as of February 2017, by ZIP code.

Children (younger than 19) on Medicaid, King County

 In the October 2015-September 2016 year, Medicaid covered children through Apple Health and the Children's Health Insurance Program.

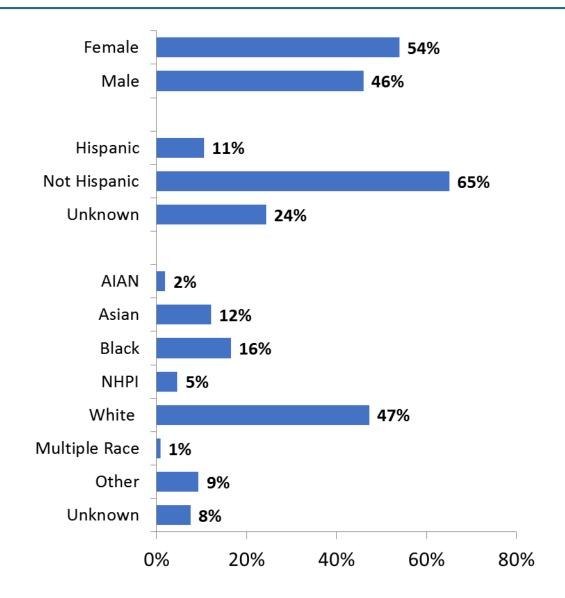


Data Source: Healthier WA dashboard; https://www.hca.wa.gov/about-hca/healthier-washington/data-dashboard

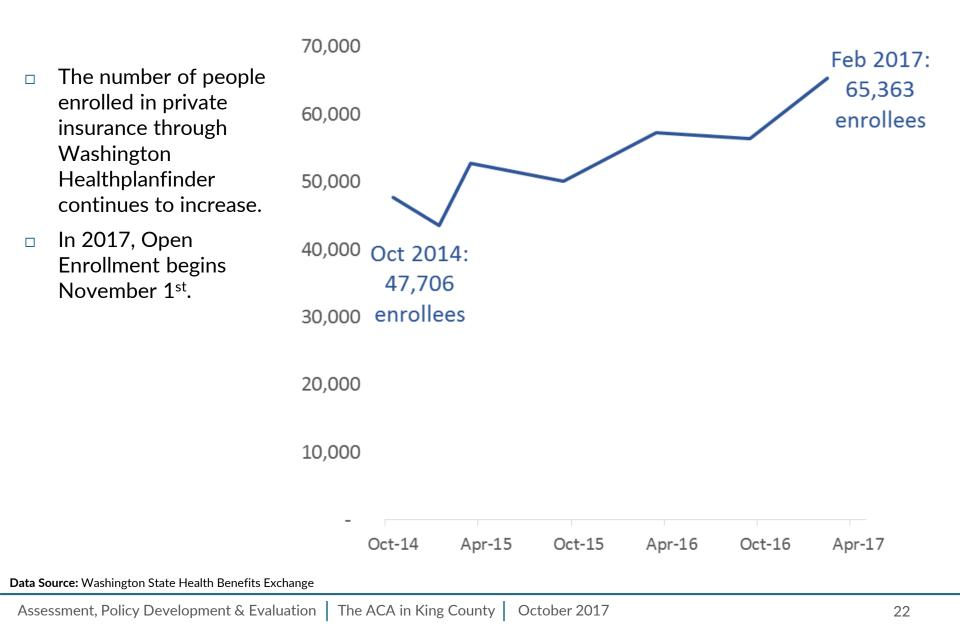
Adults (19-65) on Medicaid, King County

 In the October 2015-September 2016 year, the Medicaid adult population was more likely to be female, not Hispanic, and white.

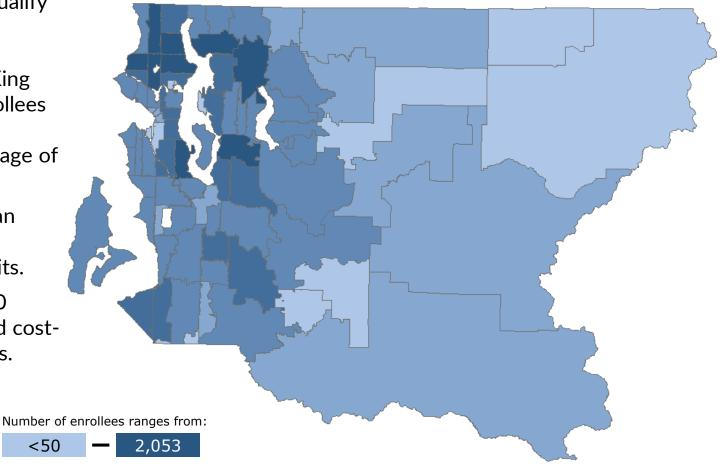
 This includes disabled adults, pregnant women, and those newly eligible for coverage under the ACA.



Data Source: Healthier WA dashboard; https://www.hca.wa.gov/about-hca/healthier-washington/data-dashboard



- Moderate income individuals may qualify for cost-sharing reductions or tax credits. 55% of King County QHP enrollees received federal subsidies, an average of \$261 per month.
- In 2017, more than 36,000 residents received tax credits.
- More than 24,000 residents received costsharing reductions.



Data Source: Washington Health Benefits Exchange. Enrollees as of February 2017, by ZIP code.

<50

APPENDIX

See 2013-14 <u>report</u> for complete description of ACA QA/Evaluation framework and methodology

FOR MORE INFORMATION, CONTACT:

Assessment, Policy Development & Evaluation Unit Public Health - Seattle & King County Phone: 206.263.8786 | Email: <u>data.request@kingcounty.gov</u>

This report was prepared by Eva Wong. If you use information from this report, please cite this report as "Affordable Care Act in King County: Health Insurance Coverage Increases" October 2017. Public Health-Seattle & King County; Assessment, Policy Development & Evaluation Unit."

EXPLORE MORE: www.communitiescount.org <u>https://goo.gl/j5eJav</u> <u>Healthier Washington Dashboard</u>

- The US Census Bureau's American Community Survey data are considered the best available data on health insurance coverage of the King County population because of the large number of people who are asked to participate in the survey, and the high percentage people who are asked who do participate.
 - In 2016, this survey had 30,289 King County respondents
 - In 2016, 96.1% of those in King County who were asked, answered the survey
- The question on health insurance is (asked for each person in a household):

Is this person CURRENTLY covered by any of the following types of health insurance or health coverage plans? Mark "Yes" or "No" for EACH type of coverage in items a – h.

a. Insurance through a current or former employer or union (of this person or another family member)	Yes	No
b. Insurance purchased directly from an insurance company (by this person or another family member)		
c. Medicare, for people 65 and older, or people with certain disabilities d. Medicaid, Medical Assistance, or any kind of government-assistance plan for those with low incomes or a disability		
 e. TRICARE or other military health care f. VA (including those who have ever used or enrolled for VA health care) g. Indian Health Service h. Any other type of health insurance or health coverage plan – Specify 		

Data Source: US Census Bureau, B98021; B00001