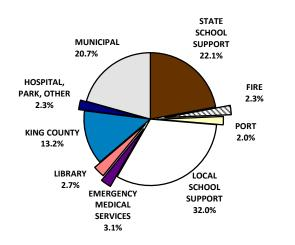
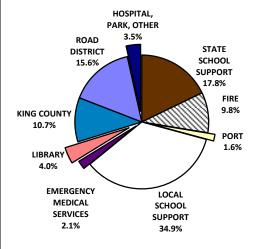
## 2013 PROPERTY TAXES LEVIED IN MUNICIPALITIES



### Tax dollars

\$726,636,377
1,053,152,307
680,596,828
435,892,150
66,018,915
84,931,143
74,451,012
93,845,529
35,144,488
2,562,155
37,389,550
1,070,310
\$3,291,690,762

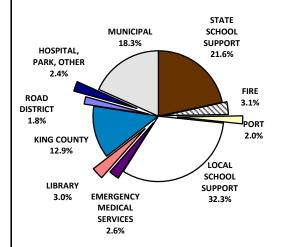
## 2013 PROPERTY TAXES LEVIED IN UNINCORPORATED AREAS



### Tax dollars

State School Support	\$77,049,916
Local School Support	150,844,234
Municipal	
Road District	67,543,519
King County	46,222,278
Port	7,001,689
Emergency Medical Services	9,005,837
Fire	42,129,239
Library	17,188,568
Hospital	8,896,955
Park and Recreation	1,962,513
Water	
Sewer	
Flood Zone	3,965,516
Ferry	113,463
Cemetery	107,262
Total	\$432,030,989

# 2013 PROPERTY TAXES LEVIED IN KING COUNTY



#### Tax dollars

Q: ( Q 1 1Q )	\$902 COC 202
State School Support	\$803,686,293
Local School Support	1,203,996,541
Municipal	680,596,828
Road District	67,543,519
King County	482,114,428
Port	73,020,604
Emergency Medical Services	93,936,980
Fire	116,580,251
Library	111,034,096
Hospital	44,041,443
Park and Recreation	4,524,668
Water	
Sewer	
Flood Zone	41,355,065
Ferry	1,183,773
Cemetery	107,262
Total	\$3,723,721,751