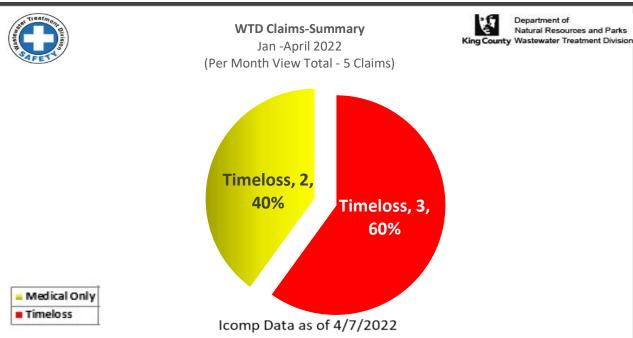

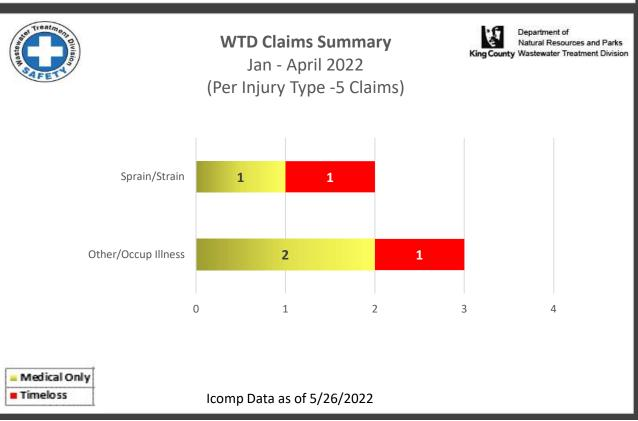
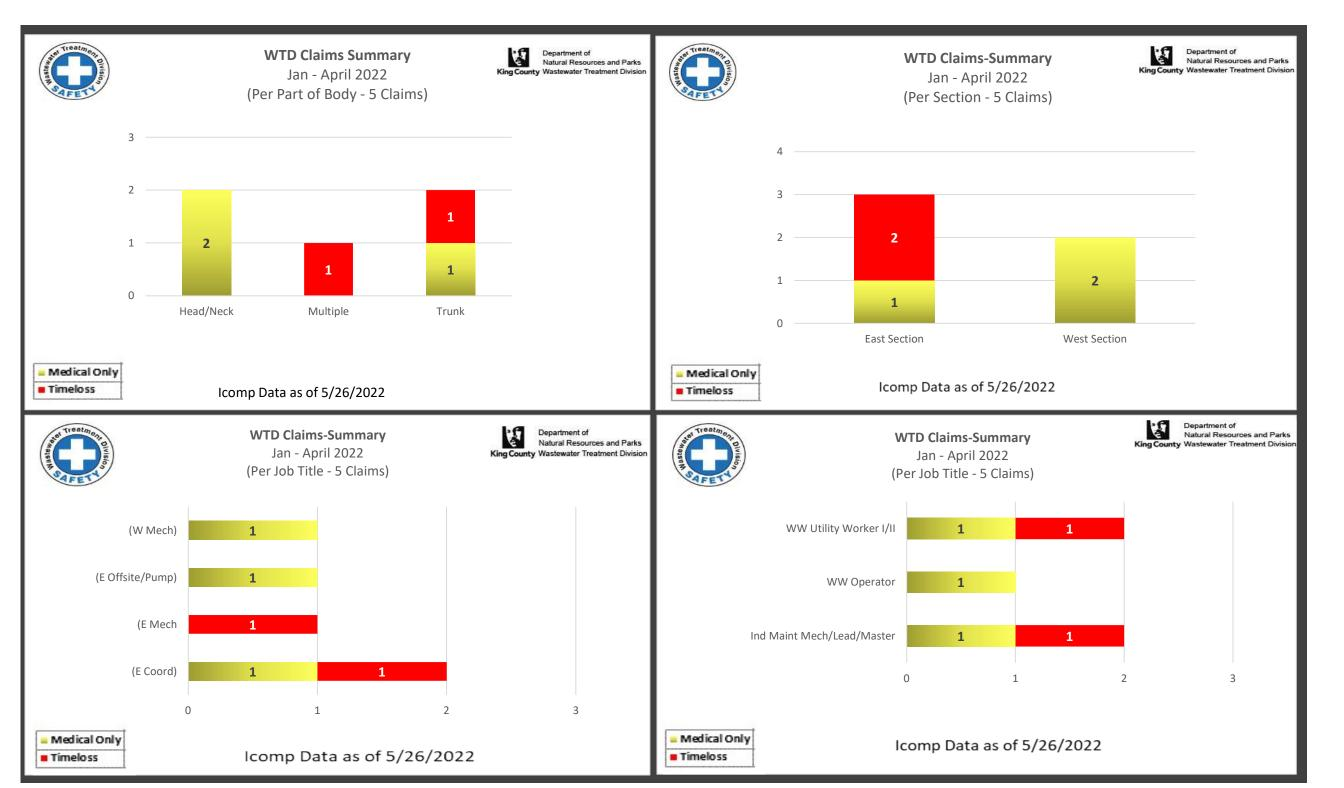
WTD Claims-Summary Natural Resources and Parks Jan - April 2022 King County Wastewater Treatment Division (Per Month View Total - 5 Claims) 5 4 3 2 1 0 Feb Mar Jan Apr Medical Only 0 1 1 1 **■** Timeloss 1 1 0 0 Icomp Data as of 5/26/2022












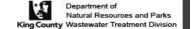
WTD Claims-Summary

Jan -April 2022 (Per Accident Time - 5 Claims



WTD Claims-Summary

Jan - April 2022 (Per Claim Status - 5 Claims)







Icomp Data as of 5/26/2022



Icomp Data as of 5/26/2022



WTD Claims-Current Month April 2022



UPDATE -- 1 Claim was submitted in April for a March Accident



~March 2022 - Accident Claim Free - updated as a claim was submitted in May 2022 for an April 2022 Accident ~February 2022 --Accident Claim Free -- updated as a claim was submitted in March 2022 for a February 2022

Icomp Data as of 5/26/2022