Medium to Large Shrub Varieties

Planted only outside of clear sight line areas and at least 8-feet from trail.



Snowberry shrub 5' to 8' tall 3 to 5' wide White berries



Nootka shrub rose 5' to 8' tall 3 to 5' wide Pink flowers, red hips



Vine Maple 10' to 20' tall 8' to 15' wide Orange/red fall color

Low Shrub and Groundcover Varieties


Can be planted closer to pavement and inside of clear sight line areas.



Dwarf redtwig dogwood 1' to 2' tall 2' to 3' wide Red stems



Low Oregon grape 1' to 2' tall 1' to 2' wide Evergreen



Beaked Hazelnut 5' to 15' tall 5' to 12' wide Yellow fall color

Mock orange shrub 5' to 10' tall 5' to 8' wide



Tall Oregon grape 4' to 8' tall 3' to 5' wide Evergreen



Indian plum 10' to 15' tall 8' to 10' wide Orange/ dark blue berries

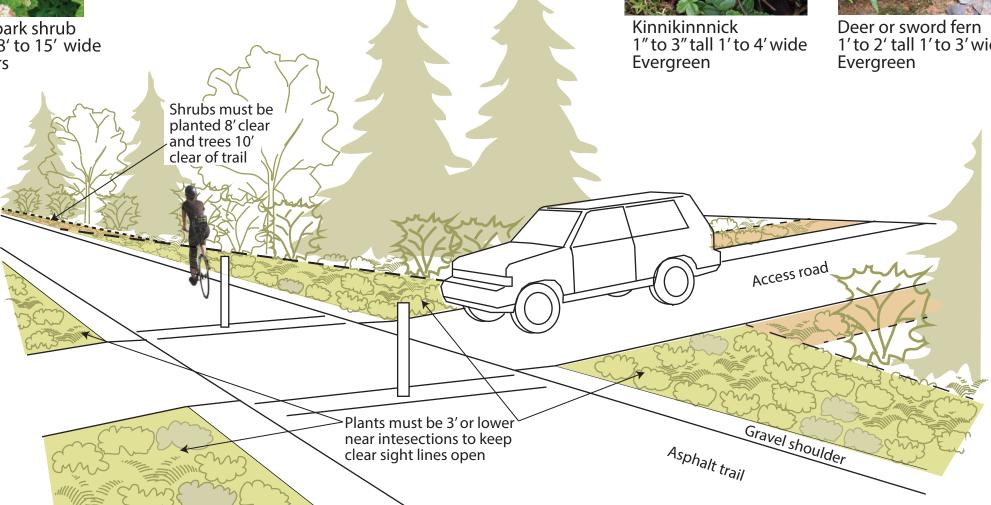
Note:

White flowers

Soil conditions and sun exposure should be considered for plant selectionn for particular locations.



Pacific Ninebark shrub 8' to 15' tall 8' to 15' wide White flowers





East Lake Sammamish Trail - North Sammamish Segment – Shrub Plantings



Salal 1' to 3' tall 1' to 4' wide Evergreen





Kinnikinnnick 3" to 6" tall 2' to 4' wide Evergreen



1' to 2' tall 1' to 3' wide

Narrow Tree Types

Amanogawa Cherry 15' to 20' tall 6' to 12' wide Pink flowers Space for an open row 6 wide min. area required



Slender Sweetgum 30' to 40' tall 4' to 6' wide Yellow fall color Space for an open row



Excelsa Cedar 30' to 40' tall 10 to 15' wide Evergreen conifer Solid screen, trim to hedge 6' wide min. area required 6' wide min. area required

Evergreen Shrub Types

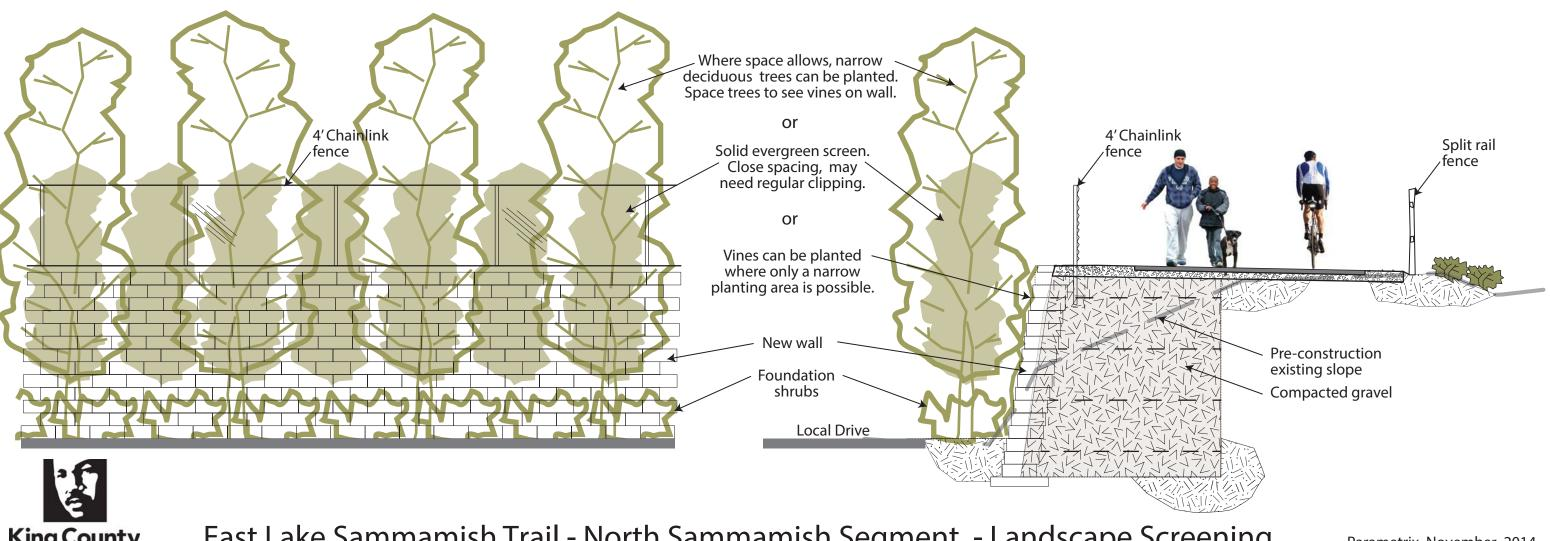


Pyramidalis Arborvitae 12' to 25' tall 3 to 4' wide Evergreen conifer Space close for solid screen 3' wide min. area required





California Wax Myrtle 15' to 20' tall 8' to 15' wide Broadleaf evergreen Solid screen, native 6' wide min. area required





East Lake Sammamish Trail - North Sammamish Segment - Landscape Screening





Portugese Laurel 15' to 20' tall 8' to 15' wide Broadleaf evergreen Solid screen, trim to hedge 6' wide min. area required



Boston lvy 10' to 20' tall 8' to 15' wide Deciduous Red fall color 2' wide min. area required

Note: Both available ground space for root growth and vertical clearance need to be considered for plant selection.